

Result Update

Stock Details		
Market cap (Rs mn)	:	24723
52-wk Hi/Lo (Rs)	:	358/204
Face Value (Rs)	:	10
3M Avg. daily vol		224,930
Shares o/s (m)	:	98
Source: Bloomberg		

Financial Summary

Y/E Mar (Rs mn)	FY18	FY19E	FY20E
Revenue	29,432	32,724	35,579
Growth (%)	4.7	11.2	8.7
EBITDA	6,061	6,928	7,548
EBITDA margin (%)	20.6	21.2	21.2
PAT	3,564	3,561	4,030
EPS	36.6	36.8	41.6
EPS Growth (%)	12.1	10.9	11.3
BV (Rs/share)	165	197	233
Dividend/share (Rs)	5.0	5.0	5.0
ROE (%)	22.1	18.7	17.9
ROCE (%)	17.0	18.3	17.9
P/E (x)	6.9	6.9	6.1
EV/EBITDA (x)	6.2	5.4	4.9
P/BV (x)	1.5	1.3	1.1

Source: Company

Shareholding Pattern (%)

(%)	Jun-18	Mar-18	Dec-17
Promoters	18.9	19.0	19.0
FΠ	17.2	17.3	13.9
DII	14.1	13.7	11.5
Others	48.6	50.0	55.7

Source: Company

Price Performance (%)

(%)	1M	3 M	6 M
GHCL Ltd	(12.7)	(11.6)	(24.4)
Nifty	1.7	4.3	1.5

Source: Bloombero



Source: Bloomberg

Jatin Damania

Jatin.damania@kotak.com +91 22 6218 6440

GHCL LTD

PRICE RS.253

TARGET RS.330

BUY

GHCL's Q1FY19 PAT was below our estimate due to higher expenses of Rs220mn pertaining to the MTM loss and annual maintenance shutdown, which impacted the inorganic chemical segment performance. The textile segment reported sequential improvement in performance, supported by spinning segment. EBITDA during the guarter declined 10%/17% YoY/QoQ to Rs1.5 bn, with an EBITDA margin of 19.9%, down 490bps QoQ.

Key Highlights

- ☐ The Inorganic chemical segment performance impacted by lower volume (maintenance shutdown) and MTM forex loss of Rs70mn, which offset the benefit of higher realisation (Rs380/tonne).
- ☐ Textile segment operating performance improved sequentially supported by improvement in the home textile business which reported EBITDA of Rs30mn as compared to loss in the previous quarter
- ☐ Management expects the global soda ash market to grow at 2.5% annually and demand likely to remain strong in India (grew 11% in FY18E).
- Anti-dumping duty (ADD) on soda ash is extended for six months from China and US, as sunset review is under process, while ADD on Turkey and Russia is extended for 1 year.

Valuation & outlook

 Given the environmental issues in China (as there are still some soda ash plants in East, South and Central China which needs to be relocated or upgraded), the industry expects the soda ash production to decline in China and tightness to prevail in the Industry. Backed by strong realisation, we expect soda ash business to deliver strong performance and the recovery in textile business is expected to provide support to the earnings in the medium term. Maintain BUY rating, with a target price of Rs330

Quarterly performance table

Particulars (Rs Mn)	1QFY19	1QFY18	YoY (%)	4QFY18	QoQ (%)
Sales	7,546	8,041	(6.2)	7,287	3.6
Cost of Material consumed	3,302	3,747		2,865	
Utility Cost	1,095	944		1,021	
Man Power Cost	497	429		456	
Other Expenses	1,150	1,252		1,135	
EBITDA	1,502	1,669	(10.0)	1,810	(17.0)
EBITDA %	19.9	20.8		24.8	
Depreciation	274	251		340	
EBIT	1,228	1,418		1,470	
Interest	343	306		307	
Other Income	21	0		39	
Profit before Tax	906	1,111		1,202	
Tax	290	(467)		381	
Profit after Tax	616	1,579	(61.0)	822	(25.0)
PAT %	8.2	19.6		11.3	

Source: Company, Kotak Securities - Private Client Research

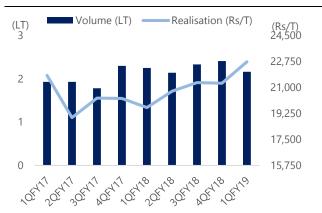


Annual maintenance shutdown impacted inorganic chemical segment

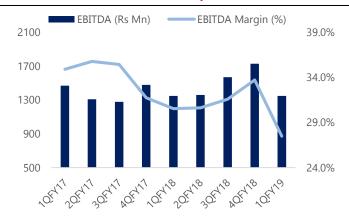
Soda Ash business margin during the quarter declined by 630bps QoQ to 27.4%, despite the increase in realisation. The key reason for a sharp fall in the performance is attributed to the lower volume, as the company had undertaken annual maintenance shutdown (once in 18 months), thereby impacting 15,000 tonnes production volume. Despite the new capacity coming on stream, the management indicated that they will operate the facility at over +90% utilization, in the coming quarter.

Sales volume during the quarter stood at 2.16LT, down10%QoQ (flat YoY). Lower volume and elevated coal cost offset Rs380/tonne sequential improvement in realisation. The soda ash performance was also impacted by Rs70mn of MTM forex loss. All these factors led to 22% QoQ decline in soda ash EBITDA to Rs1.35 bn, with an EBITDA margin of 27.4%. Management expects the domestic market to remain buoyant with a strong demand growth of 11%, while the global market is likely to grow at 2.5% annually.

Volume trend



Annual shutdown and MTM loss impacted EBITDA



Source: Company, Kotak Securities – Private Client Research

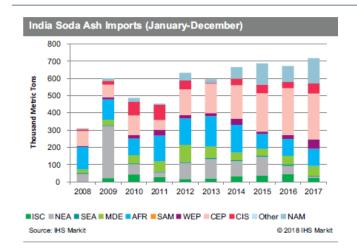
Source: Company, Kotak Securities - Private Client Research

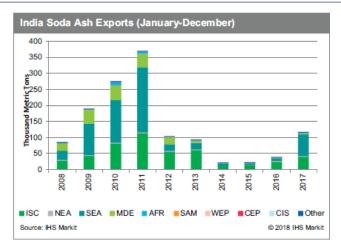
Soda ash: demand-supply balanced globally

Globally soda ash demand-supply is fairly balanced, as per estimates of IHS Chemical (Market Advisory Service), the total Global Demand in 2017 was ~59MT against an estimated capacity of ~68 MT. China continues to be the largest Soda Ash player in the world, having a capacity of 31MT, which is 46% of the global capacity, operated at ~88% in 2017, reporting a production of 27MT and domestic consumption of 25MT, with 1.5MT being exported. Management indicated that, another round of environmental inspections is on in various provinces causing some disruptions and lower rate of operations, these has supported the spurt in soda ash prices in the recent past. Turkey has added 4 streams totaling 2.0 million MT which has caused significant disruption on the supply side in 2017, which disrupted the market for a short while, as the plant's prospective production for 2018 sold out. Besides this, new supply from Turkey is being balanced by rationalization and reduced production in other regions (notably China).

As far as the domestic market is concerned, demand continues to remain strong and at the same time pressure from imports seem to be ease. Total Soda Ash installed capacity in India is 3.5MT, with an estimated production of about 3MT in last financial year (2017-18). The total size of the Indian soda ash market is about 3.75MT. On the domestic front, the judgment on the anti-dumping duties is the key things to monitor, as most of the duties officially expired in July (sunset review in process), but the duties against Russia (US\$ 35.99/tonne) and Turkey (US\$ 18.39 – 75.16/tonne) extended for 1 more year.







Textile segment performance improved sequentially

Revenue from the textile segment grew QoQ to Rs2.65 bn, supported by the strong performance from the spinning segment and stabilization in home textile, EBITDA margin improved sequentially by 100bps to 6.7%. The segment reported EBIT profit of Rs66.2 mn, as against loss of Rs48.1 mn in 4QFY18. Going forward, thrust is on improving its product mix. We believe that, an improvement in product mix and higher capacity utilisation, EBITDA margin is expected to improve further by 100-150bps.





Source: Company, Kotak Securities - Private Client Research

Maintain BUY

GHCL is confident about the prospects for the Soda Ash segment, underpinned by healthy demand from India, which is likely to sustain over the next few years. Backed by firm realisation, we expect soda ash business to deliver strong performance (1QFY19 was impacted by annual shut down and MTM) going ahead and the recovery in textile business is expected over the medium to long term. At CMP, the stock is trading at 6.9x/6.1x FY19E/FY20E earnings. We continue to maintain **Buy** rating, with a target price of Rs330.



Company Background

GHCL is one of the leading manufacturers of soda ash with 23% domestic market share. There are two main business verticals, i.e., Inorganic Chemicals and Textiles. Inorganic chemicals mainly produce Soda Ash which caters to detergent & glass industries whereas Textile vertical is well integrated and covers right from spinning of fiber, weaving, dyeing and printing till the finished products for exports. The company exports its product mix portfolio to US, Europe, Australia, etc. GHCL has one Soda Ash plant in Gujarat and one salt refinery in Tamil Nadu. It has three textile manufacturing plants- two in Tamil Nadu and one in Gujarat.



Financials: Consolidated

Profit and Loss Statement (Rs mn)

		-		
(Year-end March)	FY17	FY18	FY19E	FY20E
Net Sales	28,105	29,432	32,724	35,579
% Growth	11.1	4.7	11.2	8.7
Raw Materials	11,387	12,756	14,245	15,081
% of Net Sales	40.5	43.3	43.5	42.4
Employee Cost	1,585	1,767	1,734	1,921
% of Net Sales	5.6	6.0	5.3	5.4
Power & Fuel	3,065	3,903	4,090	4,625
% of Net Sales	10.9	13.3	12.5	13.0
Other Expenses	4,993	4,945	5,727	6,404
% of Net Sales	17.8	16.8	17.5	18.0
EBITDA	7,075	6,061	6,928	7,548
EBITDA Margin (%)	25.2	20.6	21.2	21.2
Depreciation	857	1,101	982	1,086
EBIT	6,218	4,960	5,946	6,462
Interest Exps.	1,368	1,266	1,361	1,293
EBT	4,851	3,695	4,585	5,169
Exceptional Items	(30)	0	0	0
Other Income	133	379	417	459
PBT	4,953	4,074	5,002	5,628
Tax-Total	1,152	511	1,441	1,598
Profit after tax	3,801	3,564	3,561	4,030
PAT Margin (%)	13.5	12.1	10.9	11.3

Source: Company, Kotak Securities – Private Client Research

Cash flow Statement

FY17	FY18	FY19E	FY20E
4,953	4,074	5,002	5,628
857	1,101	982	1,086
1,368	1,266	1,361	1,293
1,205	(451)	0	0
es 8,382	5,990	7,345	8,007
(2,417)	416	(264)	(407)
5,965	6,406	7,081	7,600
1,152	511	1,441	1,598
4,813	5,895	5,640	6,002
(3,761)	(2,779)	(3,618)	(3,435)
2	(15)	(100)	(100)
11	0	0	0
(3,748)	(2,794)	(3,718)	(3,535)
(144)	(21)	(6)	0
1,216	(1,233)	210	0
(1,368)	(1,266)	(1,361)	(1,293)
(833)	(676)	(642)	(532)
(1,130)	(3,195)	(1,798)	(1,825)
(65)	(93)	124	642
426	361	268	392
361	268	392	1,034
	4,953 857 1,368 1,205 es 8,382 (2,417) 5,965 1,152 4,813 (3,761) 2 11 (3,748) (144) 1,216 (1,368) (833) (1,130) (65) 426	4,953 4,074 857 1,101 1,368 1,266 1,205 (451) es 8,382 5,990 (2,417) 416 5,965 6,406 1,152 511 4,813 5,895 (3,761) (2,779) 2 (15) 11 0 (3,748) (2,794) (144) (21) 1,216 (1,233) (1,368) (1,266) (833) (676) (1,130) (3,195) (65) (93) 426 361	4,953 4,074 5,002 857 1,101 982 1,368 1,266 1,361 1,205 (451) 0 es 8,382 5,990 7,345 (2,417) 416 (264) 5,965 6,406 7,081 1,152 511 1,441 4,813 5,895 5,640 (3,761) (2,779) (3,618) 2 (15) (100) 11 0 0 (3,748) (2,794) (3,718) (144) (21) (6) 1,216 (1,233) 210 (1,368) (1,266) (1,361) (833) (676) (642) (1,130) (3,195) (1,798) (65) (93) 124 426 361 268

Source: Company, Kotak Securities – Private Client Research

Balance sheet (Rs mn)

(Year-end March)	FY17	FY18	FY19E	FY20E	
Sources of Funds					
Equity Capital	995	974	969	969	
Reserves and Surplus	12,471	15,135	18,098	21,561	
Shareholders' Funds	13,466	16,109	19,066	22,529	
Total Loan Funds	14,633	13,400	13,610	13,610	
Deferred Tax Liab.	2,360	1,950	2,104	2,504	
Total Liabilities	30,459	31,459	34,780	38,644	
Appl. Of Funds					
Gross Block	25,473	27,332	28,882	31,932	
Accumulated Depn.	1,377	2,315	3,297	4,382	
Net Fixed Assets	24,096	25,017	25,585	27,550	
Capital WIP	260	735	3,000	3,750	
Other Investments	88	103	203	303	
Inventories	5,843	6,367	7,083	7,701	
Sundry Debtors	2,762	2,287	2,690	2,924	
Cash and Bank Bal	361	268	392	1,034	
Loans and Advances	1,371	1,151	1,151	1,151	
Total Current Assets	10,338	10,073	11,316	12,811	
Current Liabilities	4,578	4,822	5,677	6,123	
Net Current Assets	5,760	5,251	5,639	6,688	
Other Non.Curr Ass/DTA	254	353	353	353	
Total assets	30,458	31,459	34,780	38,644	
Source: Company Kotak Securities - Private Client Pesearch:					

Source: Company, Kotak Securities – Private Client Research;

Ratio Analysis

y				
(Year-end March)	FY17	FY18	FY19E	FY20E
Per Share (Rs)				
EPS	38.2	36.6	36.8	41.6
Cash EPS	46.8	47.9	46.9	52.8
Book value	135.4	165.4	196.8	232.6
Valuation (x)				
P/E	6.6	6.9	6.9	6.1
Price/Book value	1.9	1.5	1.3	1.1
EV/EBITDA	5.6	6.2	5.4	4.9
EV/Sales	1.4	1.3	1.2	1.0
Turnover Days				
Inventory	76	79	79	79
Receivables	36	28	30	30
Creditors	57	57	57	57
Profit ratios (%)				
RoE	28.2	22.1	18.7	17.9
RoCE	20.8	17.0	18.3	17.9
Margin (%)				
EBITDA	25.2	20.6	21.2	21.2
EBIT	22.1	16.9	18.2	18.2
PAT	13.5	12.1	10.9	11.3
Debt/ Equity	1.1	0.8	0.7	0.6

Source: Company, Kotak Securities – Private Client Research



RATING SCALE

Definitions of ratings

BUY – We expect the stock to deliver more than 12% returns over the next 12 months

ACCUMULATE – We expect the stock to deliver 5% - 12% returns over the next 12 months

REDUCE – We expect the stock to deliver 0% - 5% returns over the next 12 months

SELL – We expect the stock to deliver negative returns over the next 12 months

NR – Not Rated. Kotak Securities is not assigning any rating or price target to the stock. The

report has been prepared for information purposes only.

SUBSCRIBE - We advise investor to subscribe to the IPO.

RS – **Rating Suspended.** Kotak Securities has suspended the investment rating and price target

for this stock, either because there is not a Sufficient fundamental basis for determining, or there are legal, regulatory or policy constraints around publishing, an investment rating or target. The previous investment rating and price target, if any, are no longer in effect for this

stock and should not be relied upon.

NA – Not Available or Not Applicable. The information is not available for display or is not

applicable

NM – Not Meaningful. The information is not meaningful and is therefore excluded.

NOTE – Our target prices are with a 12-month perspective. Returns stated in the rating scale are our

internal benchmark.

FUNDAMENTAL RESEARCH TEAM

Rusmik Oza

Head of Research rusmik.oza@kotak.com +91 22 6218 6441

Sanjeev Zarbade

Cap. Goods & Cons. Durables sanjeev.zarbade@kotak.com +91 22 6218 6424

Teena Virmani

Construction, Cement, Building Mat teena.virmani@kotak.com +91 22 6218 6432 **Arun Agarwal**

Auto & Auto Ancillary arun.agarwal@kotak.com +91 22 6218 6443

Ruchir Khare

Cap. Goods & Cons. Durables ruchir.khare@kotak.com +91 22 6218 6431

Sumit Pokharna

Oil and Gas, Information Tech sumit.pokharna@kotak.com +91 22 6218 6438 Amit Agarwal

Transportation, Paints, FMCG agarwal.amit@kotak.com +91 22 6218 6439

Jatin Damania

Metals & Mining, Midcap jatin.damania@kotak.com +91 22 6218 6440

Pankaj Kumar

Midcap pankajr.kumar@kotak.com +91 22 6218 6434 Nipun Gupta

Information Tech, Midcap nipun.gupta@kotak.com +91 22 6218 6433

Cyndrella Carvalho

Pharmaceuticals cyndrella.carvalho@kotak.com +91 22 6218 6426

Jayesh Kumar

Economy kumar.jayesh@kotak.com +91 22 6218 5373 Krishna Nain

Special Situations krishna.nain@kotak.com +91 22 6218 7907

K. Kathirvelu

Production k.kathirvelu@kotak.com +91 22 6218 6427

TECHNICAL RESEARCH TEAM

Shrikant Chouhan

shrikant.chouhan@kotak.com +91 22 6218 5408 Amol Athawale

amol.athawale@kotak.com +91 20 6620 3350

DERIVATIVES RESEARCH TEAM

+91 22 6218 6420



Disclosure/Disclaimer

Kotak Securities Limited established in 1994, is a subsidiary of Kotak Mahindra Bank Limited. Kotak Securities is one of India's largest brokerage and distribution house. Kotak Securities Limited is a corporate trading and clearing member of Bombay Stock Exchange Limited (BSE), National Stock Exchange of India Limited (INSE), Metropolitan Stock Exchange of India Limited (INSE). Our businesses include stock broking, services rendered in connection with distribution of primary market issues and financial products like mutual funds and fixed deposits, depository services and Portfolio Management.

Kotak Securities Limited is also a depository participant with National Securities Depository Limited (NSDL) and Central Depository Services (India) Limited (CDSL). Kotak Securities Limited is also registered with Insurance Regulatory and Development Authority as Corporate Agent for Kotak Mahindra Old Mutual Life Insurance Limited and is also a Mutual Fund Advisor registered with Association of Mutual Funds in India (AMFI). We are registered as a Research Analyst under SEBI (Research Analyst) Regulations, 2014.

We hereby declare that our activities were neither suspended nor we have defaulted with any stock exchange authority with whom we are registered in last five years. However SEBI, Exchanges and Depositories have conducted the routine inspection and based on their observations have issued advise/warning/deficiency letters/ or levied minor penalty on KSL for certain operational deviations. We have not been debarred from doing business by any Stock Exchange / SEBI or any other authorities; nor has our certificate of registration been cancelled by SEBI at any point of time.

We offer our research services to clients as well as our prospects.

This document is not for public distribution and has been furnished to you solely for your information and must not be reproduced or redistributed to any other person. Persons into whose possession this document may come are required to observe these restrictions.

This material is for the personal information of the authorized recipient, and we are not soliciting any action based upon it. This report is not to be construed as an offer to sell or the solicitation of an offer to buy any security in any jurisdiction where such an offer or solicitation would be illegal. It is for the general information of clients of Kotak Securities Ltd. It does not constitute a personal recommendation or take into account the particular investment objectives, financial situations, or needs of individual clients.

We have reviewed the report, and in so far as it includes current or historical information, it is believed to be reliable though its accuracy or completeness cannot be guaranteed. Neither Kotak Securities Limited, nor any person connected with it, accepts any liability arising from the use of this document. The recipients of this material should rely on their own investigations and take their own professional advice. Price and value of the investments referred to in this material may go up or down. Past performance is not a guide for future performance. Certain transactions -including those involving futures, options and other derivatives as well as non-investment grade securities - involve substantial risk and are not suitable for all investors. Reports based on technical analysis centers on studying charts of a stock's price movement and trading volume, as opposed to focusing on a company's fundamentals and as such, may not match with a report on a company's fundamentals.

Opinions expressed are our current opinions as of the date appearing on this material only. While we endeavor to update on a reasonable basis the information discussed in this material, there may be regulatory, compliance or other reasons that prevent us from doing so. Prospective investors and others are cautioned that any forward-looking statements are not predictions and may be subject to change without notice. Our proprietary trading and investment businesses may make investment decisions that are inconsistent with the recommendations expressed herein.

Kotak Securities Limited has two independent equity research groups: Institutional Equities and Private Client Group. This report has been prepared by the Private Client Group. The views and opinions expressed in this document may or may not match or may be contrary with the views, estimates, rating, target price of the Institutional Equities Research Group of Kotak Securities Limited.

We and our affiliates/associates, officers, directors, and employees, Research Analyst(including relatives) worldwide may: (a) from time to time, have long or short positions in, and buy or sell the securities thereof, of company (ies) mentioned herein or (b) be engaged in any other transaction involving such securities and earn brokerage or other compensation or act as a market maker in the financial instruments of the subject company/company (ies) discussed herein or act as advisor or lender / borrower to such company (ies) or have other potential/material conflict of interest with respect to any recommendation and related information and opinions at the time of publication of Research Report or at the time of public appearance. Kotak Securities Limited (KSL) may have proprietary long/short position in the above mentioned scrip(s) and therefore may be considered as interested. The views provided herein are general in nature and does not consider risk appetite or investment objective of particular investor; readers are requested to take independent professional advice before investing. This should not be construed as invitation or solicitation to do business with KSL. Kotak Securities Limited is also a Portfolio Manager. Portfolio Management Team (PMS) takes its investment decisions independent of the PCG research and accordingly PMS may have positions contrary to the PCG research recommendation. Kotak Securities Limited does not provide any promise or assurance of favourable view for a particular industry or sector or business group in any manner. The investor is requested to take into consideration all the risk factors including their financial condition, suitability to risk return profile and take professional advice before investing.

The analyst for this report certifies that all of the views expressed in this report accurately reflect his or her personal views about the subject company or companies and its or their securities, and no part of his or her compensation was, is or will be, directly or indirectly related to specific recommendations or views expressed in this report. No part of this material may be duplicated in any form and/or redistributed without Kotak Securities' prior written consent.

Details of Associates are available on our website ie www.kotak.com

Research Analyst has served as an officer, director or employee of subject company(ies): No

We or our associates may have received compensation from the subject company(ies) in the past 12 months.

We or our associates have managed or co-managed public offering of securities for the subject company(ies) in the past 12 months: No

We or our associates may have received compensation for investment banking or merchant banking or brokerage services from the subject company(ies) in the past 12 months. We or our associates may have received any compensation for products or services other than investment banking or merchant banking or brokerage services from the subject company(ies) in the past 12 months. We or our associates may have received compensation or other benefits from the subject company(ies) or third party in connection with the research report. Our associates may have financial interest in the subject company(ies).

Research Analyst or his/her relative's financial interest in the subject company(ies): No

Kotak Securities Limited has financial interest in the subject company(ies) at the end of the month immediately preceding the date of publication of Research Report: No

Our associates may have actual/beneficial ownership of 1% or more securities of the subject company(ies) at the end of the month immediately preceding the date of publication of Research Report.

Research Analyst or his/her relatives has actual/beneficial ownership of 1% or more securities of the subject company(ies) at the end of the month immediately preceding the date of publication of Research Report: No.

Kotak Securities Limited has actual/beneficial ownership of 1% or more securities of the subject company(ies) at the end of the month immediately preceding the date of publication of Research Report: No

Subject company(ies) may have been client during twelve months preceding the date of distribution of the research report.

"A graph of daily closing prices of securities is available at www.nseindia.com and https://economictimes.indiatimes.com/markets/stocks/stock-quotes. (Choose a company from the list on the browser and select the "three years" icon in the price chart)."

Kotak Securities Limited. Registered Office: 27 BKC, C 27, G Block, Bandra Kurla Complex, Bandra (E), Mumbai 400051. CIN: U99999MH1994PLC134051, Telephone No.: +22 43360000, Fax No.: +22 67132430. Website: www.kotak.com/www.kotaksecurities.com. Correspondence Address: Infinity IT Park, Bldg. No 21, Opp. Film City Road, A K Vaidya Marg, Malad (East), Mumbai 400097. Telephone No: 42856825. SEBI Registration No: NSE INB/INF/INE 230808130, BSE INB 010808153/INF 011133230, MSE INE 260808130/INB 260808135/INF 260808135, AMFI ARN 0164, PMS INP000000258 and Research Analyst INH000000586. NSDL/CDSL: IN-DP-NSDL-23-97. Our research should not be considered as an advertisement or advice, professional or otherwise. The investor is requested to take into consideration all the risk factors including their financial condition, suitability to risk return profile and the like and take professional advice before investing. Investments in securities market are subject to market risks, read all the related documents carefully before investing. Derivatives are a sophisticated investment device. The investor is requested to take into consideration all the risk factors before actually trading in derivative contracts. Compliance Officer Details: Mr. Manoj Agarwal. Call: 022 - 4285 8484, or Email: ks.compliance@kotak.com.In case you require any clarification or have any concern, kindly write to us at below email ids:

- Level 1: For Trading related queries, contact our customer service at 'service.securities@kotak.com' and for demat account related queries contact us at ks.demat@kotak.com or call us on: Toll free numbers 18002099191 / 1800222299, Offline Customers 18002099292
- Level 2: If you do not receive a satisfactory response at Level 1 within 3 working days, you may write to us at ks.escalation@kotak.com or call us on 022-42858445 and if you feel you are still unheard, write to our customer service HOD at ks.servicehead@kotak.com or call us on 022-42858208.
- Level 3: If you still have not received a satisfactory response at Level 2 within 3 working days, you may contact our Compliance Officer (Mr. Manoj Agarwal) at ks.compliance@kotak.com or call on 91- (022) 4285 8484.
- Level 4: If you have not received a satisfactory response at Level 3 within 7 working days, you may also approach CEO (Mr. Kamlesh Rao) at ceo.ks@kotak.com or call on 91- (022) 4285 8301.