

# **Coal India**

**BSE SENSEX S&P CNX** 35,981 10,802



#### Stock Info

Bloomberg	COAL IN
Equity Shares (m)	6,207
M.Cap.(INRb)/(USDb)	1452.2 / 20.7
52-Week Range (INR)	317 / 229
1, 6, 12 Rel. Per (%)	-2/-11/-23
12M Avg Val (INR M)	1330
Free float (%)	21.7

## Financials Snapshot (INR b)

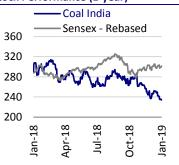
Y/E Mar	2018	<b>2019E</b>	2020E
Net Sales	858.6	977.4	992.5
EBITDA	203.1	242.3	274.4
PAT	118.9	159.5	178.0
EPS (INR)	19.2	25.7	28.7
Gr. (%)	26.3	34.1	11.6
BV/Sh (INR)	32.0	34.5	37.4
RoE (%)	35.4	74.4	76.7
RoCE (%)	58.4	94.3	95.7
P/E (x)	12.2	9.1	8.2
P/BV (x)	7.3	6.8	6.3

## Shareholding pattern (%)

As On	Sep-18	Jun-18	Sep-17
Promoter	78.3	78.3	78.9
DII	13.0	13.2	11.9
FII	5.7	5.4	5.6
Others	3.0	3.1	3.7

FII Includes depository receipts

## Stock Performance (1-year)



CMP: INR234 TP: INR338 (+44%)

# Buy

# Sputtering production growth impacting volumes

Reducing estimates by 5-7%; Valuations and dividend yield attractive

## Lowering volume growth expectation as production sputters

Coal India's (COAL) coal production growth has started sputtering (Exhibit 2:). It has reached a point where growth of dispatches will suffer not only in FY19E, but also in FY20E. COAL builds inventories during 2H of any financial year in order to meet demand in the 1H of the next financial year, when production is usually lower due to seasonally high heat followed by monsoons. Unfortunately, COAL's inventories are now significantly lower than the historical levels (Exhibit 3:). Our channel checks suggest that COAL is unlikely to surprise positively in the remaining three months of FY19E. SECL is struggling with production growth. Talcher coal fields have inventories but offtake is an issue, while IB valley's mines are suffering from slow land acquisition. Various government agencies and COAL's top management need to work on a war footing to address these issues, else production growth will suffer. Therefore, it has become inevitable that we tone down our expectations. We are reducing our sales estimates by 1%/2% to 612mt/645mt for FY19E/FY20E.

# Power plants restocking demand squeezing high margin E-auction volumes

Low inventory level at power plants (Exhibit 4:) is another factor that will impact earnings of COAL because more coal will be dispatched to power plants on priority basis, which will leave behind lower tonnage for high margin E-auction (Exhibit 6:). Although low inventories at power plants in FY18 was a result of voluntary destocking during FY17, the lower level in FY15 and FY19 are a result of slower-than-expected growth in domestic coal production (Exhibit 5:). Coal dispatches grew 12% in FY18 and continue to grow at 11% so far in FY19E. Since inventories at power plants remain low, the restocking demand will continue to drive higher demand in FY20E as well. Therefore, we need to reduce E-auction volumes by 3% to 79mt in FY19E and by 25% to 69mt in FY20E. A scarcity of coal for non-power will ensure that E-auction prices remain high. Therefore, we are increasing E-auction realization by 10% to INR2200/t for FY20E, which is still a decline of 12% YoY.

## Reducing earnings by 5-7%; valuations are attractive

We are reducing adj. EBITDA estimates by 5%/6% to INR242/274b for FY19E/20E on combined impact of reduction in volumes and increase in E-auction prices as discussed above. EPS is reduced by 5%/7% for FY19E/20E. Stock is trading at an attractive valuation i.e. adj. EV/EBITDA of 4.6x/4.1x, P/E of 9.2x/8.3x and dividend yield of 8%/9% at 90% payout ratio in FY19E/20E. Adjusted EBITDA is expected to increase at CAGR of 16% over FY18-20E on high operating leverage driven by 5-6% volume growth and cost reduction on high natural attrition. We maintain BUY and value the stock at INR338/share based on EV/EBTIDA of 6.5x, in line with valuation of mining stocks.

Sanjay Jain (SanjayJain@MotilalOswal.com); +91 22 6129 1523

Dhruv Muchhal (Dhruv.Muchhal@MotilalOswal.com); +91 22 6129 1549

	FY15	FY16	FY17	FY18	FY19E	FY20E	FY21E
Production	494	539	554	573	618	657	696
YoY (%)	7.2	9.0	2.9	3.3	7.9	6.3	6.0
Coal Sales (m tons)							
Linkages	426	448	430	460	516	558	589
Proportion (%)	87.0	83.9	79.2	79.3	84.3	86.6	86.6
E-Auction	47	67	94	106	79	69	72
Proportion (%)	9.6	12.5	17.4	18.3	12.9	10.6	10.6
Beneficiated coal	12	14	14	11	14	15	16
Proportion (%)	2.4	2.7	2.6	2.0	2.3	2.3	2.3
Others	5	5	5	2	3	3	3
Proportion (%)	0.9	0.9	0.9	0.4	0.6	0.5	0.5
Total	489	534	543	580	612	645	680
YoY (%)	3.8	9.2	1.6	6.8	5.5	5.4	5.4
Realization (Rs/t)							
Raw Coal (FSA)	1,327	1,309	1,301	1,257	1,321	1,323	1,324
E-auction coal	2,450	1,839	1,536	1,839	2,500	2,200	2,000
Beneficiated Coal	2,348	2,328	3,049	3,023	2,877	2,877	2,877
Others	2,593	2,611	2,914	3,249	2,877	2,877	2,877
Average	1,472	1,415	1,393	1,409	1,518	1,460	1,439
% YoY	0.8	(3.8)	(1.6)	1.2	7.7	(3.8)	(1.4)
Cost Composition (% of Revenue)							
Stores & Spares	9.8	9.1	8.9	8.0	7.7	7.9	8.2
Staff cost	40.3	38.0	42.8	41.1	37.0	36.2	34.5
Contractual Exp	11.5	14.3	15.7	14.9	14.8	16.1	17.5
Overburden Removal Adj	5.2	3.6	3.4	3.9	3.4	1.5	1.5
Others	9.9	11.6	13.4	12.5	15.7	12.2	12.3
Total Costs	76.6	76.5	84.2	80.3	78.6	73.8	73.9
EBIDTA Margins	23.4	23.5	15.8	19.7	21.4	26.2	26.1
Financials (Rs/ton)							
Adj. Revenues	1,515	1,459	1,443	1,480	1,597	1,539	1,519
Adj. EBIDTA	432	403	277	350	396	425	419
PBT	441	403	269	312	378	394	384
PAT	280	267	173	205	261	276	269

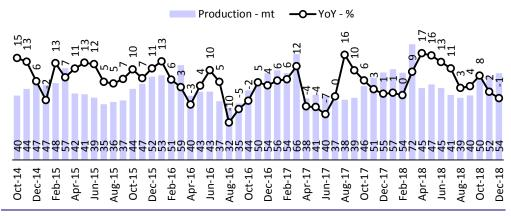
Evhihit 1	Target Drice	calculations -	- INR million
EXHIDIT T:	Target Price	: caiculations :	– IIVK IIIIIIIOII

	FY14	FY15	FY16	FY17	FY18	FY19E	FY20E	FY21E
Adjusted EBIDTA	210,472	211,621	215,423	150,634	203,089	242,293	274,414	284,818
Target EV/EBITDA (x)						6.5	6.5	6.5
Target EV						1,574,902	1,783,692	1,851,315
Net debt			-471,951	-383,904	-410,544	-333,893	-316,289	-295,705
Target Equity value						1,908,796	2,099,981	2,147,020
TP (INR/share)						308	338	346

Source: MOSL

Production growth is sputtering at a time when it is most needed

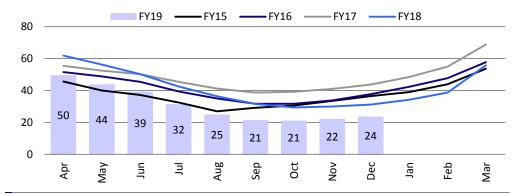
**Exhibit 2: Coal India's monthly production** 



Source: MOSL, Company

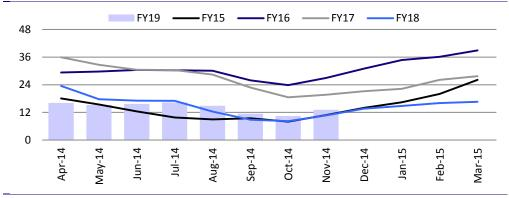
Coal India's low inventories are a lead indicator for slow dispatch growth in 1HFY20

Exhibit 3: Coal inventories at Coal India (in mt)



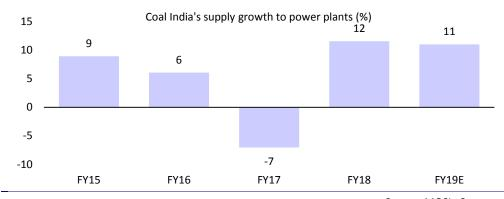
Source: MOSL, Company

Exhibit 4: Coal inventories at power plants remain low (in mt)



Source: MOSL, Company

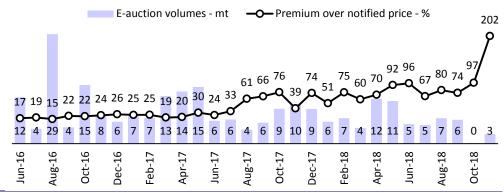
Exhibit 5: Coal India's supply growth to power plants



Source: MOSL, Company

# E-auction volumes are dwindling, while premiums are rising

**Exhibit 6: E-auction volumes** 



Source: MOSL, Company

Exhibit 7: Adjusted P&L - INR m

	FY14	FY15	FY16	FY17	FY18	FY19E	FY20E	FY21E
Revenue	706,075	741,201	780,073	783,719	858,624	977,389	992,539	1,032,721
Power FSA	461,456	511,628	537,007	494,293	529,901	639,734	690,908	725,449
Non Power FSA	74,138	72,150	69,584	86,547	63,029	82,543	91,714	100,885
Eauction/MoU	170,481	157,423	173,481	202,879	265,695	255,112	209,917	206,388
Sales (mt)	472	489	534	543	580	612	645	680
YoY (%)	1.6	3.8	9.2	1.6	6.8	5.5	5.4	5.4
Power FSA	354	385	409	380	424	471	508	534
Share (%)	75	79	76	70	73	77	79	78
Non Power FSA	42	41	40	50	36	45	50	55
Eauction/MoU	75	63	86	113	120	96	87	91
Revenue per ton	1,497	1,515	1,459	1,443	1,480	1,597	1,539	1,519
YoY (%)	-0.4	1.2	-3.6	-1.1	2.6	7.9	-3.6	-1.3
Power FSA	1,304	1,328	1,314	1,301	1,250	1,359	1,359	1,359
Non Power FSA	1,747	1,777	1,758	1,738	1,752	1,834	1,834	1,834
Eauction/MoU	2,263	2,484	2,013	1,793	2,214	2,647	2,421	2,261
Cost of Mining (ex. OB)	495,603	529,580	564,649	633,085	655,535	735,096	718,125	747,904
CoP per ton	1,051	1,082	1,056	1,166	1,130	1,201	1,113	1,100
YoY (%)	3.7	3.0	-2.4	10.4	-3.1	6.3	-7.3	-1.2
Labor & social OH	604	617	584	<i>626</i>	616	599	564	530
Contract	145	174	208	227	220	236	247	266
R&M	170	171	155	<i>152</i>	143	147	146	149
Others	132	120	109	161	151	219	157	155
Adjusted EBIDTA	210,472	211,621	215,423	150,634	203,089	242,293	274,414	284,818
Power FSA	89,602	94,569	105,197	51,209	50,682	74,431	124,991	138,448
Share (%)	43	45	49	34	25	31	46	49
Non Power FSA	29,546	28,215	27,772	28,491	22,363	28,492	36,045	40,393
Share (%)	14	13	13	19	11	12	13	14
Eauction/MoU	91,324	88,837	82,454	70,933	130,044	139,370	113,378	105,977
Share (%)	43	42	38	47	64	58	41	37
EBITDA per ton	446	432	403	277	350	396	425	419

Source: MOSL

Exhibit 8: Indian coal demand and supply model (mt)

	FY15	FY16	FY17	FY18	FY19E	FY20E	FY21E	FY22E
Production + imports	795	806	819	834	910	959	1,011	1,068
Coal India	494	534	554	567	612	645	680	751
SCCL	53	60	61	65	67	70	72	75
Captive mines	62	46	58	57	60	63	67	70
Imports	186	166	146	145	170	180	192	172
Dispatches	784	805	808	847	910	959	1,011	1,068
Power	542	562	575	596	639	672	708	748
Non-power	242	243	233	251	272	287	303	320
Coal India	489	531	543	580	612	645	680	751
Growth YoY	3.8%	8.6%	2.2%	6.8%	5.6%	5.4%	5.3%	10.5%
Power	385	415	425	454	479	508	530	586
Non-power	104	117	118	126	133	137	149	165
SCCL	53	59	61	65	67	70	72	75
Power	39	47	52	54	56	58	60	63
Non-power	13	11	10	11	12	12	12	12
Captive mines	63	46	58	58	60	63	67	70
Power	27	19	32	32	34	36	38	39
Non-power	36	27	26	25	26	28	29	31
Imports	179	168	146	145	170	180	192	172
Power	91	81	66	56	70	70	80	60
Non-power	88	87	80	89	100	110	112	112
Inventories at user end	23	39	28	16	17	19	20	22
Power	23	39	28	16	16	17	18	19
Non-power					1	2	3	3
Inventory increase/(decrease)	11	16	1	-12	1	2	2	2
Power	11	16	1	-12	0	1	1	1
Non-power					1	1	1	1
Consumption	773	789	807	859	909	957	1,009	1,066
Power (real)	531	546	574	608	639	671	707	747
Non-power (apparent)	242	243	233	251	271	286	302	319

Source: CEA; MOSL

**Exhibit 9: Power: Coal consumption model** 

	•											
	FY11	FY12	FY13	FY14	FY15	FY16	FY17	FY18	FY19E	FY20E	FY21E	FY22E
Power Generation (b kwh)	850	904	953	1,011	1,107	1,169	1,236	1,299	1,384	1,471	1,563	1,661
YoY (%)	7.8%	6.3%	5.4%	6.1%	9.5%	5.6%	5.8%	5.1%	6.5%	6.3%	6.3%	6.3%
Conv Power generation (b kwh)	822	868	910	963	1,045	1,103	1,154	1,201	1,255	1,313	1,377	1,444
YoY (%)	7.3%	5.6%	4.8%	5.9%	8.5%	5.5%	4.6%	4.1%	4.5%	4.6%	4.8%	4.9%
elasticity with GDP	0.8	0.8	0.8	0.9	1.2	0.7	0.6	0.6	0.6	0.6	0.6	0.7
Coal based gen. (b kwh)	535	585	659	714	800	862	910	951	994	1,045	1,101	1,163
YoY (%)	4.0%	9.2%	12.7%	8.3%	12.1%	7.7%	5.6%	4.5%	4.5%	5.1%	5.4%	5.6%
Specific Cons.(kg/kwh)	0.723	0.714	0.690	0.686	0.664	0.633	0.630	0.639	0.642	0.642	0.642	0.642
imports in supply (%)	7.8	10.8	13.8	16.2	17.2	14.8	11.5	9.3	11.0	10.4	11.3	8.0
Consumption (mt)	387	418	455	489	531	546	574	608	639	671	707	747
YoY (%)	5.4	7.9	8.9	7.7	8.6	2.7	5.1	6.0	5.0	5.1	5.4	5.6

Source: CEA; MOSL

# NOTES

Explanation of Investment Rating	
Investment Rating	Expected return (over 12-month)
BUY	>=15%
SELL	< - 10%
NEUTRAL	< - 10 % to 15%
UNDER REVIEW	Rating may undergo a change
NOT RATED	We have forward looking estimates for the stock but we refrain from assigning recommendation

\*In case the recommendation given by the Research Analyst becomes inconsistent with the investment rating legend, the Research Analyst shall within 28 days of the inconsistency, take appropriate measures to make the recommendation consistent with the investment rating legend.

#### Disclosures

The following Disclosures are being made in compliance with the SEBI Research Analyst Regulations 2014 (herein after referred to as the Regulations).

Motilal Oswal Securities Ltd. (MOSL)\* is a SEBI Registered Research Analyst having registration no. INH000000412. MOSL, the Research Entity (RE) as defined in the Regulations, is engaged in the business of providing Stock broking services, Investment Advisory Services, Depository participant services & distribution of various financial products. MOSL is a subsidiary company of Motilal Oswal Financial Service Ltd. (MOFSL). MOFSL is a listed public company, the details in respect of which are available on <a href="https://www.motilaloswal.com">www.motilaloswal.com</a>. MOSL is registered with the Securities & Exchange Board of India (SEBI) and is a registered Trading Member with National Stock Exchange of India Ltd. (NSE) and Bombay Stock Exchange Limited (BSE), Multi Commodity Exchange of India (MCX) & National Commodity & Derivatives Exchange Ltd. (NCDEX) for its stock broking activities & is Depository participant with Central Depository Services Limited (CDSL) & National Securities Depository Limited (NSDL) and is member of Association of Mutual Funds of India (AMFI) for distribution of financial products. Details of associate entities of Motilal Oswal Securities Limited are available on the website at <a href="http://onlinereports.motilaloswal.com/Dormant/documents/List%20of%20Associate%20companies.pdf">http://onlinereports.motilaloswal.com/Dormant/documents/List%20of%20Associate%20companies.pdf</a>

MOSL and its associate company(ies), their directors and Research Analyst and their relatives may; (a) from time to time, have a long or short position in, act as principal in, and buy or sell the securities or derivatives thereof of companies mentioned herein. (b) be engaged in any other transaction involving such securities and earn brokerage or other compensation or act as a market maker in the financial instruments of the company(ies) discussed herein or act as an advisor or lender/borrower to such company(ies) or may have any other potential conflict of interests with respect to any recommendation and other related information and opinions.; however the same shall have no bearing whatsoever on the specific recommendations made by the analyst(s), as the recommendations made by the analyst(s) are completely independent of the views of the associates of MOSL even though there might exist an inherent conflict of interest in some of the stocks mentioned in the research report

MOSL and / or its affiliates do and seek to do business including investment banking with companies covered in its research reports. As a result, the recipients of this report should be aware that MOSL may have a potential conflict of interest that may affect the objectivity of this report. Compensation of Research Analysts is not based on any specific merchant banking, investment banking or brokerage service transactions. Details of pending Enquiry Proceedings of Motilal Oswal Securities Limited are available on the website at <a href="https://galaxy.motilaloswal.com/ResearchAnalyst/PublishViewLitigation.aspx">https://galaxy.motilaloswal.com/ResearchAnalyst/PublishViewLitigation.aspx</a>

A graph of daily closing prices of securities is available at <a href="www.nseindia.com">www.nseindia.com</a>, <a href="www.nseindia.com">www.nseindia.com</a>, <a href="www.nseindia.com">Research</a> Analyst views on Subject Company may vary based on Fundamental research and Technical Research. Proprietary trading desk of MOSL or its associates maintains arm's length distance with Research Team as all the activities are segregated from MOSL research activity and therefore it can have an independent view with regards to Subject Company for which Research Team have expressed their views.

## Regional Disclosures (outside India)

This report is not directed or intended for distribution to or use by any person or entity resident in a state, country or any jurisdiction, where such distribution, publication, availability or use would be contrary to law, regulation or which would subject MOSL & its group companies to registration or licensing requirements within such jurisdictions.

## For Hong Kong:

This report is distributed in Hong Kong by Motilal Oswal capital Markets (Hong Kong) Private Limited, a licensed corporation (CE AYY-301) licensed and regulated by the Hong Kong Securities and Futures Commission (SFC) pursuant to the Securities and Futures Ordinance (Chapter 571 of the Laws of Hong Kong) "SFO". As per SEBI (Research Analyst Regulations) 2014 Motilal Oswal Securities (SEBI Reg No. INH000000412) has an agreement with Motilal Oswal capital Markets (Hong Kong) Private Limited for distribution of research report in Hong Kong. This report is intended for distribution only to "Professional Investors" as defined in Part I of Schedule 1 to SFO. Any investment or investment activity to which this document relates is only available to professional investor and will be engaged only with professional investors." Nothing here is an offer or solicitation of these securities, products and services in any jurisdiction where their offer or sale is not qualified or exempt from registration. The Indian Analyst(s) who compile this report is/are not located in Hong Kong & are not conducting Research Analysis in Hong Kong.

## For U.S.

Motilal Oswal Securities Limited (MOSL) is not a registered broker - dealer under the U.S. Securities Exchange Act of 1934, as amended (the "1934 act") and under applicable state laws in the United States. In addition MOSL is not a registered investment adviser under the U.S. Investment Advisers Act of 1940, as amended (the "Advisers Act" and together with the 1934 Act, the "Acts), and under applicable state laws in the United States. Accordingly, in the absence of specific exemption under the Acts, any brokerage and investment services provided by MOSL, including the products and services described herein are not available to or intended for U.S. persons. This report is intended for distribution only to "Major Institutional Investors" as defined by Rule 15a-6(b)(4) of the Exchange Act and interpretations thereof by SEC (henceforth referred to as "major institutional investors"). This document must not be acted on or relied on by persons who are not major institutional investors. Any investment or investment activity to which this document relates is only available to major institutional investors and will be engaged in only with major institutional investors. In reliance on the exemption from registration provided by Rule 15a-6 of the U.S. Securities Exchange Act of 1934, as amended (the "Exchange Act") and interpretations thereof by the U.S. Securities and Exchange Commission ("SEC") in order to conduct business with Institutional Investors based in the U.S., MOSL has entered into a chaperoning agreement with a U.S. registered broker-dealer, Motilal Oswal Securities International Private Limited. ("MOSIPL"). Any business interaction pursuant to this report will have to be executed within the provisions of this chaperoning agreement.

The Research Analysts contributing to the report may not be registered /qualified as research analyst with FINRA. Such research analyst may not be associated persons of the U.S. registered broker-dealer, MOSIPL, and therefore, may not be subject to NASD rule 2711 and NYSE Rule 472 restrictions on communication with a subject company, public appearances and trading securities held by a research analyst account.

## For Singapore

In Singapore, this report is being distributed by Motilal Oswal Capital Markets Singapore Pte Ltd ("MOCMSPL") (Co.Reg. NO. 201129401Z) which is a holder of a capital markets services license and an exempt financial adviser in Singapore. As per the approved agreement under Paragraph 9 of Third Schedule of Securities and Futures Act (CAP 289) and Paragraph 11 of First Schedule of Financial Advisors Act (CAP 110) provided to MOCMSPL by Monetary Authority of Singapore. Persons in Singapore should contact MOCMSPL in respect of any matter arising from, or in connection with this report/publication/communication. This report is distributed solely to persons who qualify as "Institutional Investors", of which some of whom may consist of "accredited" institutional investors as defined in section 4A(1) of the Securities and Futures Act, Chapter 289 of Singapore ("the SFA"). Accordingly, if a Singapore person is not or ceases to be such an institutional investor, such Singapore Person must immediately discontinue any use of this Report and inform MOCMSPL.

## **Specific Disclosures**

- 1 MOSL, Research Analyst and/or his relatives does not have financial interest in the subject company, as they do not have equity holdings in the subject company.
- 2 MOSL, Research Analyst and/or his relatives do not have actual/beneficial ownership of 1% or more securities in the subject company
- 3 MOSL, Research Analyst and/or his relatives have not received compensation/other benefits from the subject company in the past 12 months
- 4 MOSL, Research Analyst and/or his relatives do not have material conflict of interest in the subject company at the time of publication of research report
- 5 Research Analyst has not served as director/officer/employee in the subject company
- 6 MOSL has not acted as a manager or co-manager of public offering of securities of the subject company in past 12 months
- 7 MOSL has not received compensation for investment banking/merchant banking/brokerage services from the subject company in the past 12 months
- 8 MOSL has not received compensation for other than investment banking/merchant banking/brokerage services from the subject company in the past 12 months
- 9 MOSL has not received any compensation or other benefits from third party in connection with the research report
- 10 MOSL has not engaged in market making activity for the subject company

MOTILAL OSWAL Coal India

The associates of MOSL may have:

- financial interest in the subject company
- actual/beneficial ownership of 1% or more securities in the subject company
- received compensation/other benefits from the subject company in the past 12 months
- other potential conflict of interests with respect to any recommendation and other related information and opinions.; however the same shall have no bearing whatsoever on the specific recommendations made by the analyst(s), as the recommendations made by the analyst(s) are completely independent of the views of the associates of MOSL even though there might exist an inherent conflict of interest in some of the stocks mentioned in the research report.
- acted as a manager or co-manager of public offering of securities of the subject company in past 12 months
- be engaged in any other transaction involving such securities and earn brokerage or other compensation or act as a market maker in the financial instruments of the company(ies) discussed herein or act as an advisor or lender/borrower to such company(ies)
- received compensation from the subject company in the past 12 months for investment banking / merchant banking / brokerage services or from other than said services.

The associates of MOSL has not received any compensation or other benefits from third party in connection with the research report

Above disclosures include beneficial holdings lying in demat account of MOSL which are opened for proprietary investments only. While calculating beneficial holdings, It does not consider demat accounts which are opened in name of MOSL for other purposes (i.e holding client securities, collaterals, error trades etc.). MOSL also earns DP income from clients which are not considered in above disclosures.

### **Analyst Certification**

The views expressed in this research report accurately reflect the personal views of the analyst(s) about the subject securities or issues, and no part of the compensation of the research analyst(s) was, is, or will be directly or indirectly related to the specific recommendations and views expressed by research analyst(s) in this report.

#### **Terms & Conditions**

This report has been prepared by MOSL and is meant for sole use by the recipient and not for circulation. The report and information contained herein is strictly confidential and may not be altered in any way, transmitted to, copied or distributed, in part or in whole, to any other person or to the media or reproduced in any form, without prior written consent of MOSL. The report is based on the facts, figures and information that are considered true, correct, reliable and accurate. The intent of this report is not recommendatory in nature. The information is obtained from publicly available media or other sources believed to be reliable. Such information has not been independently verified and no guaranty, representation of warranty, express or implied, is made as to its accuracy, completeness or correctness. All such information and opinions are subject to change without notice. The report is prepared solely for informational purpose and does not constitute an offer document or solicitation of offer to buy or sell or subscribe for securities or other financial instruments for the clients. Though disseminated to all the customers simultaneously, not all customers may receive this report at the same time. MOSL will not treat recipients as customers by virtue of their receiving this report.

## Disclaimer:

The report and information contained herein is strictly confidential and meant solely for the selected recipient and may not be altered in any way, transmitted to, copied or distributed, in part or in whole, to any other person or to the media or reproduced in any form, without prior written consent. This report and information herein is solely for informational purpose and may not be used or considered as an offer document or solicitation of offer to buy or sell or subscribe for securities or other financial instruments. Nothing in this report constitutes investment, legal, accounting and tax advice or a representation that any investment or strategy is suitable or appropriate to your specific circumstances. The securities discussed and opinions expressed in this report may not be suitable for all investors, who must make their own investment decisions, based on their own investment objectives, financial positions and needs of specific recipient. This may not be taken in substitution for the exercise of independent judgment by any recipient. Each recipient of this document should make such investigations as it deems necessary to arrive at an independent evaluation of an investment in the securities of companies referred to in this document (including the merits and risks involved), and should consult its own advisors to determine the merits and risks of such an investment. The investment discussed or views expressed may not be suitable for all investors. Certain transactions -including those involving futures, options, another derivative products as well as non-investment grade securities - involve substantial risk and are not suitable for all investors. No representation or warranty, express or implied, is made as to the accuracy, completeness or fairness of the information and opinions contained in this document. The Disclosures of Interest Statement incorporated in this document is provided solely to enhance the transparency and should not be treated as endorsement of the views expressed in the report. This information is subject to change without any prior notice. The Company reserves the right to make modifications and alternations to this statement as may be required from time to time without any prior approval. MOSL, its associates, their directors and the employees may from time to time, effect or have effected an own account transaction in, or deal as principal or agent in or for the securities mentioned in this document. They may perform or seek to perform investment banking or other services for, or solicit investment banking or other business from, any company referred to in this report. Each of these entities functions as a separate, distinct and independent of each other. The recipient should take this into account before interpreting the document. This report has been prepared on the basis of information that is already available in publicly accessible media or developed through analysis of MOSL. The views expressed are those of the analyst, and the Company may or may not subscribe to all the views expressed therein. This document is being supplied to you solely for your information and may not be reproduced, redistributed or passed on, directly or indirectly, to any other person or published, copied, in whole or in part, for any purpose. This report is not directed or intended for distribution to, or use by, any person or entity who is a citizen or resident of or located in any locality, state, country or other jurisdiction, where such distribution, publication, availability or use would be contrary to law, regulation or which would subject MOSL to any registration or licensing requirement within such jurisdiction. The securities described herein may or may not be eligible for sale in all jurisdictions or to certain category of investors. Persons in whose possession this document may come are required to inform themselves of and to observe such restriction. Neither the Firm, not its directors, employees, agents or representatives shall be liable for any damages whether direct or indirect, incidental, special or consequential including lost revenue or lost profits that may arise from or in connection with the use of the information. The person accessing this information specifically agrees to exempt MOSL or any of its affiliates or employees from, any and all responsibility/liability arising from such misuse and agrees not to hold MOSL or any of its affiliates or employees responsible for any such misuse and further agrees to hold MOSL or any of its affiliates or employees free and harmless from all losses, costs, damages, expenses that may be suffered by the person accessing this information due to any errors and delays.

Registered Office Address: Motilal Óswal Tower, Rahimtullah Sayani Road, Opposite Parel ST Depot, Prabhadevi, Mumbai-400025; Tel No.: 022-3980 4263; www.motilaloswal.com. Correspondence Address: Palm Spring Centre, 2nd Floor, Palm Court Complex, New Link Road, Malad (West), Mumbai-400 064. Tel No: 022-3080 1000. Compliance Officer: Neeraj Agarwal, Email Id: na@motilaloswal.com, Contact No.:022-38281085.

Registration details: MOSL: SEBI Registration: INZ000158836 (BSE/NSE/MCX/NCDEX); CDSL: IN-DP-16-2015; NSDL: IN-DP-NSDL-152-2000; Research Analyst: INH000000412. AMFI: ARN 17397. Investment Adviser: INA000007100. Motilal Oswal Asset Management Company Ltd. (MOAMC): PMS (Registration No.: INP000000670) offers PMS and Mutual Funds products. Motilal Oswal Wealth Management Ltd. (MOWML): PMS (Registration No.: INP000004409) offers wealth management solutions. \*Motilal Oswal Securities Ltd. is a distributor of Mutual Funds, PMS, Fixed Deposit, Bond, NCDs, Insurance and IPO products. \*Motilal Oswal Real Estate Investment Advisors II Pvt. Ltd. offers Real Estate products. \*Motilal Oswal Private Equity Investment Advisors Pvt. Ltd. offers Private Equity products.

\* MOSL has been amalgamated with Motilal Oswal Financial Services Limited (MOFSL) w.e.f August 21, 2018 pursuant to order dated July 30, 2018 issued by Hon'ble National Company Law Tribunal, Mumbai Bench. The existing registration no(s) of MOSL would be used until receipt of new MOFSL registration numbers.