Sharekhan

by BNP PARIBAS

Sector: Power Result Update

	Change
Reco: Hold	\leftrightarrow
CMP: Rs. 60	
Price Target: Rs. 65	\leftrightarrow
↑ Upgrade ↔ No change	↓ Downgrade

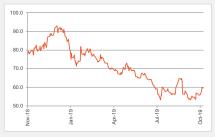
Company details

Market cap:	Rs. 1,764 cr
52-week high/low:	Rs. 94/52
NSE volume: (No of shares)	6.1 lakh
BSE code:	532524
NSE code:	PTC
Sharekhan code:	PTC
Free float: (No of shares)	25 cr

Shareholding (%)

Promoters	16
FII	36
DII	21
Others	27

Price chart



Price performance

(%)	1m	3m	6m	12m	
Absolute	9.2	13.4	-8.1	-18.1	
Relative to Sensex	4.0	4.2	-11.5	-30.7	
Sharekhan Research, Bloomberg					

PTC India

Disappointing volumes; surcharge income & lower tax boost PAT

PTC India reported standalone EBITDA of Rs. 141 crore (up 7.1% y-o-y; up 38.4% q-o-q) that was above our estimate on account of higher surcharge income and lower operating expenses. Power trading volumes declined by 1.5% y-o-y to 21,812 million units due to a decline in volumes from short-term contracts, while gross margins (including surcharge and rebate) increased by 12.1% y-o-y to 7.43 paisa per unit. Decent growth outlook for power trading volume given operationalisation of new medium term PPAs; draft regulations for power trading increase risk, owing to a proposal to cap maximum margins at Re. 1 paisa/unit for back-to-back contracts. Additionally, weak financials of PTC India Financial Services (PFS) could impact/delay value unlocking. Hence, we maintain our Hold rating on the stock with unchanged price target (PT) of Rs. 65.

Key positives

- PTC India signed a contract for the Mangdechhu Hydro Electric Project in Bhutan with a potential of 3 billion units annually.
- Effective income tax rate was lower at 25.2% (versus 34% earlier)

Key negatives

- Power trading volumes declined by 1.5% y-o-y to 21,812 million units in Q2FY2020.
- Draft regulations for power trading propose a maximum margin of Re. 1 paisa/unit for back-to-back contracts

Our Call

Valuation – Maintain Hold with unchanged PT of Rs. 65: We have increased our FY2020 and FY2021 earnings estimates, assuming a lower effective tax rate (in line with the government's recent move to cut corporate tax rate to 25.2%). We expect decent growth in power trading volume as the company has operationalised new medium term PPAs but draft regulations for power trading increase risk, owing to a proposal to cap maximum margins at Re. 1 paisa/unit for back-to-back contracts. Additionally, PFS' weaker financial position (due to a liquidity crisis) could affect /delay value unlocking, despite the management's efforts to divest stake. Hence, we maintain our Hold rating on PTC India with an unchanged price target (PT) of Rs. 65.

Key Risks

Slower than expected growth in power trading volume and faster monetisation of investment in subsidiaries.

Valuation (Standalone)					
Particulars	FY17	FY18	FY19	FY20E	FY21E
Revenue from Operations	8,797	11,315	13,496	15,346	17,181
OPM (%)	3.5	3.2	3.1	2.8	2.7
Adjusted PAT	291	319	262	337	352
Adjusted EPS (Rs.)	9.8	10.8	8.9	11.4	11.9
P/E (x)	6.1	5.5	6.7	5.2	5.0
P/B (x)	0.6	0.5	0.5	0.5	0.5
RoCE (%)	14.8	14.7	13.3	13.1	13.4
RoE (%)	9.8	10.1	8.0	9.8	9.7

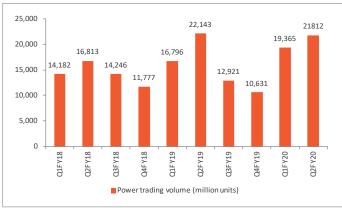
Source: Company; Sharekhan estimates



EBITDA rises by 7% y-o-y led by higher surcharge income

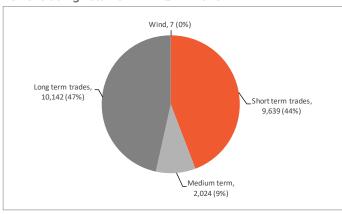
PTC India reported a standalone EBITDA of Rs. 141 crore (up 7.1% y-o-y; up 38.4% q-o-q) that was above our estimate of Rs. 93 crore led by a higher surcharge income of Rs. 55.8 crore (versus Rs. 28.4 crore in Q2FY2019) and lower operating expenses. Power trading volumes declined by 1.5% y-o-y (but rose 12.6% q-o-q) to 21,812 million units due to an 21.2% y-o-y decline in volumes from short-term contracts while volumes from medium and long term contracts were up by 22.9% y-o-y to 12,166 million units (accounting for 56% of total volumes in Q2FY2020). Gross margins (including surcharge and rebate) increased by 12.1% y-o-y to 7.43 paisa per unit. Standalone PAT increased sharply by 41% y-o-y to Rs. 135 crore, substantially above our estimate of Rs. 69 crore led by higher surcharge income and a lower effective tax rate.

Power trading volume trend



Source: Company

Power trading volume mix in Q2FY2020



Source: Company

Results					Rs cr
Particulars	Q2FY20	Q2FY19	YoY %	Q1FY20	QoQ %
Net Sales	4,750	4,535	4.7	4,973	(4.5)
EBITDA	141	132	7.1	102	38.4
EBITDA (adjusted for surcharge income)	85	103	(17.4)	86	(1.2)
Other Income	36	65	(44.3)	3	946.4
Depreciation	1	1	2.9	1	12.5
Interest	15	56	(73.1)	9	72.4
PBT	162	141	15.1	96	68.3
Tax	27	45	(40.1)	33	(19.4)
RPAT	135	96	41.0	63	114.9
EPS (Rs)	4.6	3.2	41.0	2.1	114.9
			YoY (BPS)		QoQ (BPS)
OPM (%)	3.0	2.9	7	2.1	92
NPM (%)	2.8	2.1	73	1.3	158

Source: Company; Sharekhan Research



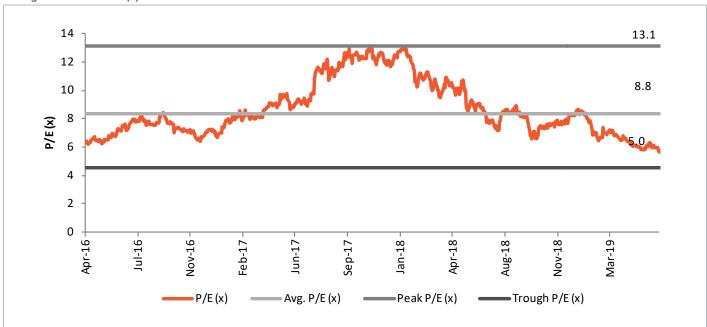
Outlook - Volume to grow as new medium term PPAs gets operationalised

PTC has operationalised 1,250 MW of medium-term power purchase agreements (PPAs) and plans to operationalise the remaining 550 MW in next few months. The company has operationalised 950MW out of a total 1050 MW of wind capacity for inter-state power supply. The new PPA for the Mangdechhu Hydro Electric Project in Bhutan has a potential of 3 billion units annually with a trading margin of 7 paise/unit. Hence, we expect decent growth in PTC India's power trading volumes over FY2019-FY2021E supported by new medium term PPAs.

Valuation - Maintain Hold with unchanged PT of Rs. 65

We have increased our FY2020 and FY2021 earnings estimates, assuming a lower effective tax rate (in line with the government's recent move to cut corporate tax rate to 25.17%). We expect decent growth in power trading volume as the company has operationalised new medium term PPAs but draft regulations for power trading increase risk, owing to a proposal to cap maximum margins at Re. 1 paisa/unit for back-to-back contracts. Additionally, PFS' weaker financial position (due to a liquidity crisis) could affect /delay value unlocking, despite the management's efforts to divest stake. Hence, we maintain our Hold rating on PTC India with an unchanged price target (PT) of Rs. 65.

One-year forward P/E (x) band



Source: Sharekhan Research



About company

PTC India Ltd. (PTC India), the leading provider of power trading solutions in India, was established in 1999 as a Government of India initiated Public-Private Partnership. The company's primary focus is to develop a commercially vibrant power market in the country. PTC India is mandated by the government to trade electricity with Bhutan, Nepal and Bangladesh.

Investment theme

PTC India undertakes trading activities, including long-term trading of power generated from large power projects as well as short-term trading. We believe that a weak financial performance of its financial services subsidiary (due to NPAs and provisions) would affect PTC India's consolidation financials and return ratios

Key Risks

Slower-than-expected growth in power trading volume if there is delay in operationalisation of new PPAs.

Additional Data

Key management personnel

Deepak Amitabh	Chairman & Managing Director
Pankaj Goel	Chief Financial Officer
Ajit Kumar	Director – Commercial and Operations
Source: Bloomberg	

Top 10 shareholders

Sr. No.	Holder Name	Holding (%)
1	FIL Ltd.	8.9
2	Aditya Birla Sun Life Trustee	7.8
3	Aditya Birla Sun Life Asset Management Company Limited	7.7
4	Life Insurance Corporation of India	6.0
5	NTPC Ltd	4.1
6	Power Finance Corporation Ltd	4.1
7	National Hydroelectric Power Corporation Limited	4.1
8	Power Grid Corporation of India Ltd	4.1
9	GOVERNMENT PENSION FUND - GLOBAL	3.6
10	Norges Bank	3.6

Source: Bloomberg

Sharekhan Limited, its analyst or dependant(s) of the analyst might be holding or having a position in the companies mentioned in the article.



Know more about our products and services

For Private Circulation only

Disclaimer: This document has been prepared by Sharekhan Ltd. (SHAREKHAN) and is intended for use only by the person or entity to which it is addressed to. This Document may contain confidential and/or privileged material and is not for any type of circulation and any review, retransmission, or any other use is strictly prohibited. This Document is subject to changes without prior notice. This document does not constitute an offer to sell or solicitation for the purchase or sale of any financial instrument or as an official confirmation of any transaction. Though disseminated to all customers who are due to receive the same, not all customers may receive this report at the same time. SHAREKHAN will not treat recipients as customers by virtue of their receiving this report.

The information contained herein is obtained from publicly available data or other sources believed to be reliable and SHAREKHAN has not independently verified the accuracy and completeness of the said data and hence it should not be relied upon as such. While we would endeavour to update the information herein on reasonable basis, SHAREKHAN, its subsidiaries and associated companies, their directors and employees ("SHAREKHAN and affiliates") are under no obligation to update or keep the information current. Also, there may be regulatory, compliance, or other reasons that may prevent SHAREKHAN and affiliates from doing so. This document is prepared for assistance only and is not intended to be and must not alone be taken as the basis for an investment decision. Recipients of this report should also be aware that past performance is not necessarily a guide to future performance and value of investments can go down as well. The user assumes the entire risk of any use made of this information. Each recipient of this document should make such investigations as it deems necessary to arrive at an independent evaluation of an investment in the securities of companies referred to in this document (including the merits and risks involved), and should consult its own advisors to determine the merits and risks of such an investment. The investment discussed or views expressed may not be suitable for all investors. We do not undertake to advise you as to any change of our views. Affiliates of Sharekhan may have issued other reports that are inconsistent with and reach different conclusions from the information presented in this report.

This report is not directed or intended for distribution to, or use by, any person or entity who is a citizen or resident of or located in any locality, state, country or other jurisdiction, where such distribution, publication, availability or use would be contrary to law, regulation or which would subject SHAREKHAN and affiliates to any registration or licensing requirement within such jurisdiction. The securities described herein may or may not be eligible for sale in all jurisdictions or to certain category of investors. Persons in whose possession this document may come are required to inform themselves of and to observe such restriction.

The analyst certifies that the analyst has not dealt or traded directly or indirectly in securities of the company and that all of the views expressed in this document accurately reflect his or her personal views about the subject company or companies and its or their securities and do not necessarily reflect those of SHAREKHAN. The analyst further certifies that neither he or its associates or his relatives has any direct or indirect financial interest nor have actual or beneficial ownership of 1% or more in the securities of the company at the end of the month immediately preceding the date of publication of the research report nor have any material conflict of interest nor has served as officer, director or employee or engaged in market making activity of the company. Further, the analyst has also not been a part of the team which has managed or co-managed the public offerings of the company and no part of the analyst's compensation was, is or will be, directly or indirectly related to specific recommendations or views expressed in this document. Sharekhan Limited or its associates or analysts have not received any compensation for investment banking, merchant banking, brokerage services or any compensation or other benefits from the subject company or from third party in the past twelve months in connection with the research report.

Either SHAREKHAN or its affiliates or its directors or employees / representatives / clients or their relatives may have position(s), make market, act as principal or engage in transactions of purchase or sell of securities, from time to time or may be materially interested in any of the securities or related securities referred to in this report and they may have used the information set forth herein before publication. SHAREKHAN may from time to time solicit from, or perform investment banking, or other services for, any company mentioned herein. Without limiting any of the foregoing, in no event shall SHAREKHAN, any of its affiliates or any third party involved in, or related to, computing or compiling the information have any liability for any damages of any kind.

Compliance Officer: Mr. Joby John Meledan; Tel: 022-61150000; email id: compliance@sharekhan.com; For any queries or grievances kindly email igc@sharekhan.com or contact: myaccount@sharekhan.com

Registered Office: Sharekhan Limited, 10th Floor, Beta Building, Lodha iThink Techno Campus, Off. JVLR, Opp. Kanjurmarg Railway Station, Kanjurmarg (East), Mumbai – 400042, Maharashtra. Tel: 022 - 61150000. Sharekhan Ltd.: SEBI Regn. Nos.: BSE / NSE / MSEI (CASH / F&O / CD) / MCX - Commodity: INZ000171337; DP: NSDL/CDSL-IN-DP-365-2018; PMS: INP000005786; Mutual Fund: ARN 20669; Research Analyst: INH000006183;

Disclaimer: Client should read the Risk Disclosure Document issued by SEBI & relevant exchanges and the T&C on www.sharekhan.com; Investment in securities market are subject to market risks, read all the related documents carefully before investing.