
# Sharekhan



Powered by the Sharekhan 3R Research Philosophy



Reco/View	Change
Reco: Buy	$\leftrightarrow$
CMP: <b>Rs. 1,485</b>	
Price Target: <b>Rs. 1,710</b>	$\uparrow$
↑ Upgrade ↔ Maintain	🔶 Downgrade

#### Company details

Market cap:	Rs. 67,585 cr
52-week high/low:	Rs. 1,440/805
NSE volume: (No of shares)	7.4 lakh
BSE code:	540716
NSE code:	ICICIGI
Free float: (No of shares)	20.1 cr
Shareholding (%)	

Promoters	51.9
FII	27.1
DII	13.6
Others	7.4

#### **Price chart**



#### Price performance

(%)	1m	3m	6m	12m
Absolute	8.2	18.6	14.9	3.7
Relative to Sensex	2.7	-9.9	-19.8	-9.6
Sharekhan Research, Bloomberg				

## ICICI Lombard General Insurance

### Strong fundamentals, attractive for the long term

Banks & Finance

Sharekhan code: ICICIGI

**Company Update** 

#### Summary

- We had management interaction with ICICI Lombard General Insurance (ILGI) to get a business update. Higher collections in the health insurance vertical and momentum on the overall business are positive.
- Recovery (and rebound) in auto sales and strong pickup in the health segment have helped post GDPI collections in YTD basis, which are encouraging. Company expects gradual normalisation of claims; however, we believe strong revenue growth traction will help offset the same.
- We have fine-tuned our estimates and target multiples for the stock. ILGI trades at 40x/32.7x its FY2022E/FY2023E EPS; long-term business fundamentals have remained steady even during times of crisis.
- We continue to have a Buy rating on ILGI with a revised PT of Rs. 1,710.

We had management interaction with ICICI Lombard General Insurance (ILGI) to get a business update. Higher collections in the health insurance vertical and momentum on overall business are positive. Recovery (and rebound) in auto sales augur well for the motor business. Strong pickup in the health segment has also helped post GDPI collections, which are encouraging. Premium income had already normalised for H1FY2021 (GDPI growth of 0.8% y-o-y for H1FY2021) and traction for October and November was healthy (YTD GDPI growth of 3%), which indicates positive momentum in GDPI recovery is continuing. The company had reported lower claim ratios and combined ratios, which are expected to normalise in the medium term. The company expects gradual normalisation of claims frequency as Covidrelated restrictions ease. We believe strong revenue growth will help offset the low base of H1FY2021 costs (Combined ratio at 99.7% versus 100.4% in FY2020). ILGI has healthy solvency ratio (has improved further to 2.74x in Q2FY2020 as against 2.17x in March) and management indicated that capital position is adequate for foreseeable future. Management indicated that low claim ratios were more of an exception, rather than a norm, and are gradually reverting to normalised run-rate in H2. Despite challenges, the insurance industry and players have responded with agility and speed with greater adoption of digital tools and operational tweaks, which is encouraging. We find the general insurance space attractive with strong growth potential. While long-term structural growth drivers continue to exist, we believe the pandemic has ushered in better awareness and appetite for protection (especially in the health) segment among customers. Pickup of retail banking is also positive for credit-linked policies. Positive regulatory environment, focus on highermargin business, scale-driven operating cost benefit potential, and increasing retail focus (better pricing) make ILGI an attractive franchise for the long term. We have fine-tuned our estimates and target multiples for the stock. We continue to have a Buy rating on ILGI with a revised PT of Rs. 1,710.

#### Our Call

**Valuations:** ILGI trades at 40x/32.7x its FY2022E/FY2023E EPS and its long-term business fundamentals have remained steady even during times of crisis. ILGI's strong execution capabilities, conservative underwriting, and healthy solvency should help sustain valuations. We believe the general insurance industry is an attractive space, which has a long runway for long-term growth. ILGI has demonstrated its strong underwriting, healthy solvency, and improving loss ratios, which should help it ride over medium-term challenges due to COVID-19 disruptions. We recommend Buy on ILGI with a PT of Rs. 1,710.

#### Key Risks

Business disruptions and impact on GDPI growth due to the pandemic, adverse regulatory policies/guidelines, and aggressive risk pricing by peers may impact ILGI's profitability and growth.

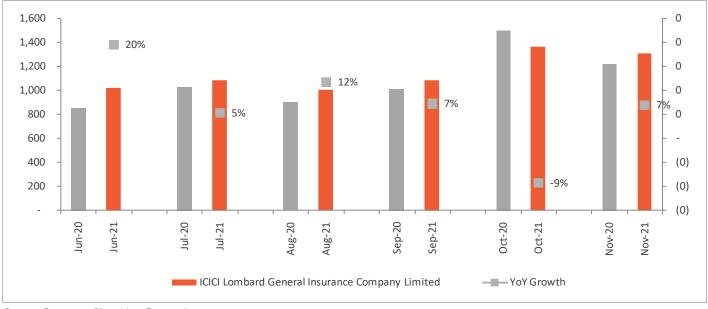
Valuation					Rs cr
Particulars	FY19	FY20	FY21E	FY22E	FY23E
Gross Direct Premium Income (GDPI)	14,488	13,313	13,846	15,922	17,674
Profit After tax	1049	1194	1510	1676	2059
ROE (%)	21.3	19.5	20.8	19.7	20.5
EPS (Rs.)	23.1	26.3	33.2	36.9	45.3
BVPS (Rs.)	117.1	135.0	159.9	187.4	221.3
P/E (x)	64.3	56.5	44.7	40.2	32.7
P/BV (x)	12.7	11.0	9.3	7.9	6.7


Source: Company; Sharekhan estimates

Stock Update

#### Healthy traction seen in premium collections post opening up of the lockdown

The general insurance industry registered GDPI collections for YTD FY2021 equalling the same for 8MFY2020 (down by 0.7% only), with the industry's GDPI moving to Rs. 1,09,758 crore from Rs. 7,09,831 crore in 8MFY2020.



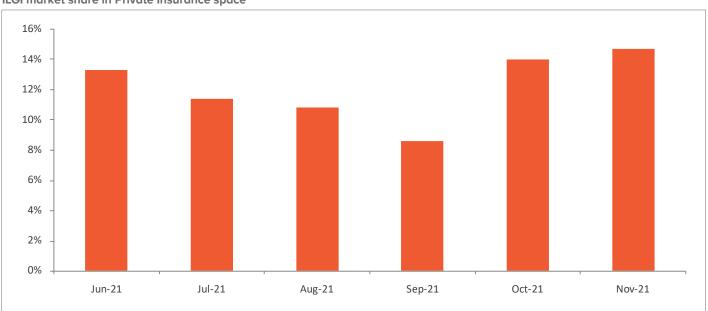


Source: Company, Sharekhan Research

In this backdrop, ILGI witnessed better-than-industry growth rate of 3% y-o-y growth in GDPI for 8MFY2021 versus same period last year. The private insurance space also saw some traction by growing 1% for 8MFY2021 to Rs. 72,703 crore.

#### Consistent market share gain seen

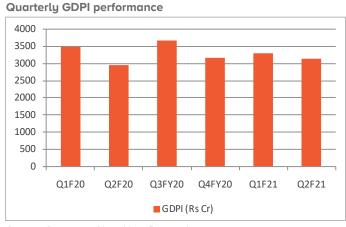
For ILGI, not only for the month of November, but for the last few months as well, we have witnessed stable to improving market share (range of 13% -15%) for the last six months. We anticipate improving market share trajectory is positive.



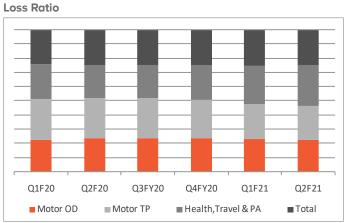
#### ILGI market share in Private Insurance space

Source: IRDAI, Sharekhan Research

#### **Financials in charts**



Source: Company, Sharekhan Research



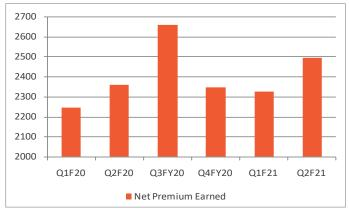
Source: Company, Sharekhan Research

#### **Combined ratio**

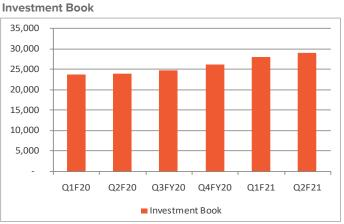


Source: Company, Sharekhan Research

**Net Earned Premium** 

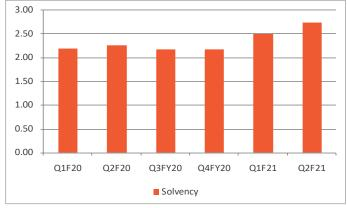


Source: Company, Sharekhan Research





#### **Solvency Ratio**



Source: Company, Sharekhan Research

Sharekhan

Stock Update

#### **Outlook and Valuation**

#### Sector view - Long runway for growth, opportunity for strong players to gain

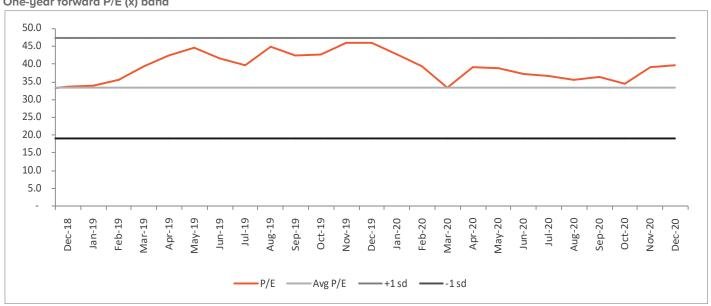
We believe the insurance sector has a huge growth potential in India. Significant under penetration, formalisation of the economy, rising awareness for financial protection (accelerated by the pandemic), large protection gap, and expanding per capita income, among others, are key long-term growth drivers for the sector. In this backdrop, we believe strong players such as ILGI, armed with the right mix of products, services, and distribution network, are likely to gain disproportionally from the opportunity.

#### Company outlook - Strong fundamentals, attractive for the long term

ILGI's long-term business fundamentals have remained steady even during times of crisis. We believe the company is seeing benefits of improved traction with the auto segment's OEMs (improved volumes) as well as higher demand for health products (due to increased fear factor because of the pandemic), which resulted in better recovery traction for the company. Lower-than-normal claims in motor, with lower incidence of surgeries etc., are expected to normalise in the medium-term outlook, but operational improvements/business traction are positive for core profitability. ILGI has also been able to maintain an attractive loss ratio with attractive metrics, which indicates its strong fundamentals. ILGI's strategy to forego the crop business and instead focus on strong growth in preferred segments (fire, retail health, motor OD, etc.) indicate its emphasis on a profitable growth strategy (crop business had less visibility and low profitability). ILGI's business reach (by virtue of a multichannel distribution network, including branches of promoter bank) adds to its competitive advantage. Moreover, the company's conservative underwriting (key differentiator in the insurance business) is displayed from its referencing triangle, which has been showing lesser incurred losses consistently since the last several years and its loss ratio has been consistently trending downwards, which is also a significant positive. Positive regulatory environment, focus on higher-margin business, scale-driven operating cost benefit potential, and increasing retail focus (better pricing) make ILGI an attractive franchise for the long term.

#### Valuation - Valuations to sustain; Recommend Buy with a PT of Rs. 1,710

ILGI trades at 40x/32.7x its FY2022E/FY2023E EPS and its long-term business fundamentals have remained steady even during times of crisis. ILGI's strong execution capabilities, conservative underwriting, and healthy solvency should help sustain the valuations. We believe the general insurance industry is an attractive space, which has a long runway for long-term growth. ILGI has demonstrated its strong underwriting, healthy solvency, and improving loss ratios, which should help it ride over medium-term challenges due to COVID-19 disruptions. We recommend Buy on ILGI with a PT of Rs 1710



#### One-year forward P/E (x) band

Source: Sharekhan Research

#### **Peer valuation**

Dantiaulana	СМР	P/BV (x)		P/E (x)		RoA (%)		RoE (%)	
Particulars	CIVIP	FY21	FY22E	FY21	FY22E	FY21	FY22E	FY21	FY22E
ICICI Lombard GI	1,485	9.3	8.0	45.7	40.4	3.6	3.6	20.4	19.7
New India Assurance Company Ltd	130	0.8	0.8	16.0	12.4	1.5	2.2	6.4	8.7
General Insurance Corporation of India	141	0.7	0.6	11.6	9.5	1.5	2.0	10.5	10.0

Source: Company, Sharekhan Research

Stock Update

#### About company

ILGI is the fourth largest non-life insurer and the largest private-sector non-life insurer in India. The company offers customers a comprehensive and well-diversified range of products, including motor, crop, health, fire, personal accident, marine, engineering, and liability insurance. ILGI has 250+ offices and 35,000+ individual agents (including POS) and ~840 virtual offices. The company's key distribution channels are direct sales, individual agents, corporate agents - banks, other corporate agents, brokers, MISPs and digital, through which it serves individual, corporate, and government customers.

#### **Investment theme**

ILGI had ~7% market share based on GDPI in FY2020. The company has been able to maintain a strong growth trajectory, but it has also been successful in keeping its costs under control, along with building reach via both physical and virtual channels. Insurance business's profitability and returns are strongly dependent on underwriting skills of the insurer, which is, hence, the key. ILGI's long-term business fundamentals remained unchanged even in times of crisis. We believe the general insurance industry is an attractive space, which has a long runway for long-term growth. ILGI has demonstrated its strong underwriting, healthy solvency, and improving loss ratios, which should help it ride over medium-term challenges.

#### Key Risks

Business disruptions and impact on GDPI growth due to the pandemic, adverse regulatory policies/guidelines, and aggressive risk pricing by peers may impact ILGI's profitability and growth.

#### **Additional Data**

#### Key management personnel

3 3 1	
Mr Bhargav Dasgupta	Managing Director & CEO
Mr Gopal Balachandran	Chief Financial Officer & Chief Risk Officer
Mr Lokanath Kar	Principal Compliance Officer
Mr Vinod Mahajan	Chief Investment Officer
Mr Alok Kumar Agarwal	Executive Director
Source: Company Website	

Top 10 shareholders				
Sr. No.	Holder Name	Holding (%)		
1	FAL CORPORATION	9.9		
2	SBI Funds Management Pvt Ltd	2.7		
3	RED BLOOM INVESTMENT LTD	2.1		
4	FIL Ltd	2.1		
5	Aditya Birla Sun Life Asset Manage	1.9		
6	Aditya Birla Mutual Fund	1.7		
7	Vanguard Group Inc/The	1.5		
8	Kotak Mahindra Asset Management Co	1.4		
9	BlackRock Inc	1.3		
10	Nomura Holdings Inc	1.1		

Source: Bloomberg

Sharekhan Limited, its analyst or dependant(s) of the analyst might be holding or having a position in the companies mentioned in the article.

### Understanding the Sharekhan 3R Matrix

<b>Right Sector</b>		
Positive	Strong industry fundamentals (favorable demand-supply scenario, consistent industry growth), increasing investments, higher entry barrier, and favorable government policies	
Neutral	Stagnancy in the industry growth due to macro factors and lower incremental investments by Government/private companies	
Negative	Unable to recover from low in the stable economic environment, adverse government policies affecting the business fundamentals and global challenges (currency headwinds and unfavorable policies implemented by global industrial institutions) and any significant increase in commodity prices affecting profitability.	
<b>Right Quality</b>		
Positive	Sector leader, Strong management bandwidth, Strong financial track-record, Healthy Balance sheet/cash flows, differentiated product/service portfolio and Good corporate governance.	
Neutral	Macro slowdown affecting near term growth profile, Untoward events such as natural calamities resulting in near term uncertainty, Company specific events such as factory shutdown, lack of positive triggers/events in near term, raw material price movement turning unfavourable	
Negative	Weakening growth trend led by led by external/internal factors, reshuffling of key management personal, questionable corporate governance, high commodity prices/weak realisation environment resulting in margin pressure and detoriating balance sheet	
<b>Right Valuation</b>		
Positive		
Neutral	Trading at par to historical valuations and having limited scope of expansion in valuation multiples.	
Negative	Trading at premium valuations but earnings outlook are weak; Emergence of roadblocks such as corporate governance issue, adverse government policies and bleak global macro environment etc warranting for lower than historical valuation multiple.	

Source: Sharekhan Research

# Sharekhan

by BNP PARIBAS

Know more about our products and services

#### For Private Circulation only

**Disclaimer:** This document has been prepared by Sharekhan Ltd. (SHAREKHAN) and is intended for use only by the person or entity to which it is addressed to. This Document may contain confidential and/or privileged material and is not for any type of circulation and any review, retransmission, or any other use is strictly prohibited. This Document is subject to changes without prior notice. This document does not constitute an offer to sell or solicitation for the purchase or sale of any financial instrument or as an official confirmation of any transaction. Though disseminated to all customers who are due to receive the same, not all customers may receive this report at the same time. SHAREKHAN will not treat recipients as customers by virtue of their receiving this report.

The information contained herein is obtained from publicly available data or other sources believed to be reliable and SHAREKHAN has not independently verified the accuracy and completeness of the said data and hence it should not be relied upon as such. While we would endeavour to update the information herein on reasonable basis, SHAREKHAN, its subsidiaries and associated companies, their directors and employees ("SHAREKHAN and affiliates") are under no obligation to update or keep the information current. Also, there may be regulatory, compliance, or other reasons that may prevent SHAREKHAN and affiliates from doing so. This document is prepared for assistance only and is not intended to be and must not alone be taken as the basis for an investment decision. Recipients of this report should also be aware that past performance is not necessarily a guide to future performance and value of investments can go down as well. The user assumes the entire risk of any use made of this information. Each recipient of this document should make such investigations as it deems necessary to arrive at an independent evaluation of an investment in the securities of companies referred to in this document (including the merits and risks involved), and should consult its own advisors to determine the merits and risks of such an investment. The investment discussed or views expressed may not be suitable for all investors. We do not undertake to advise you as to any change of our views. Affiliates of Sharekhan may have issued other reports that are inconsistent with and reach different conclusions from the information presented in this report.

This report is not directed or intended for distribution to, or use by, any person or entity who is a citizen or resident of or located in any locality, state, country or other jurisdiction, where such distribution, publication, availability or use would be contrary to law, regulation or which would subject SHAREKHAN and affiliates to any registration or licensing requirement within such jurisdiction. The securities described herein may or may not be eligible for sale in all jurisdictions or to certain category of investors. Persons in whose possession this document may come are required to inform themselves of and to observe such restriction.

The analyst certifies that the analyst has not dealt or traded directly or indirectly in securities of the company and that all of the views expressed in this document accurately reflect his or her personal views about the subject company or companies and its or their securities and do not necessarily reflect those of SHAREKHAN. The analyst further certifies that neither he or its associates or his relatives has any direct or indirect financial interest nor have actual or beneficial ownership of 1% or more in the securities of the company at the end of the month immediately preceding the date of publication of the research report nor have any material conflict of interest nor has served as officer, director or employee or engaged in market making activity of the company and no part of the analyst's compensation was, is or will be, directly or indirectly related to specific recommendations or views expressed in this document. Sharekhan Limited or its associates or analysts have not received any compensation for investment banking, merchant banking, brokerage services or any compensation or other benefits from the subject company or from third party in the past twelve months in connection with the research report.

Either SHAREKHAN or its affiliates or its directors or employees / representatives / clients or their relatives may have position(s), make market, act as principal or engage in transactions of purchase or sell of securities, from time to time or may be materially interested in any of the securities or related securities referred to in this report and they may have used the information set forth herein before publication. SHAREKHAN may from time to time solicit from, or perform investment banking, or other services for, any company mentioned herein. Without limiting any of the foregoing, in no event shall SHAREKHAN, any of its affiliates or any third party involved in, or related to, computing or compiling the information have any liability for any damages of any kind.

Compliance Officer: Mr. Joby John Meledan; Tel: 022-61150000; email id: compliance@sharekhan.com;

For any queries or grievances kindly email igc@sharekhan.com or contact: myaccount@sharekhan.com

**Registered Office:** Sharekhan Limited, 10th Floor, Beta Building, Lodha iThink Techno Campus, Off. JVLR, Opp. Kanjurmarg Railway Station, Kanjurmarg (East), Mumbai – 400042, Maharashtra. Tel: 022 - 61150000. Sharekhan Ltd.: SEBI Regn. Nos.: BSE / NSE / MSEI (CASH / F&O / CD) / MCX - Commodity: INZ000171337; DP: NSDL/CDSL-IN-DP-365-2018; PMS: INP000005786; Mutual Fund: ARN 20669; Research Analyst: INH000006183;

Disclaimer: Client should read the Risk Disclosure Document issued by SEBI & relevant exchanges and the T&C on www.sharekhan.com; Investment in securities market are subject to market risks, read all the related documents carefully before investing.