12 June 2021 IPO NOTE



# **Sona BLW Precision Forgings Ltd**

MOTILAL OSWAL

ISSUE SUMMARY	
Issue Opens	14-June-21
Issue Closes	16-June-21
Offer Price (INR per share)	285-291
Bid Lot	51 shares
Face Value (INR)	10.0
Pre Issue Shares o/s (mn)	573.0
^Offer for Sale (No of sh. mn)	180.4
^Fresh Issue (No of sh. mn)	10.3
^Post Issue shares o/s (mn)	583.3
^*Issue Size (INR bn)	55.5
QIB	=>75%
Non-institutional	<15%
Retail	<10%
^ Issue Size (@INR291)	

POST ISSUE DETAILS	
M.Cap @INR291/sh. (INR bn)	169.7
Shareholding pattern	
Promoters	67.3%
Non-Promoters	32.7%

## Subscribe for Long Term

## Price Band: INR 285-291

Sona BLW Precision Forgings Ltd (SBPFL) is one of the leading critical auto components manufacturer globally with thrust on the EV segment.

**One of the leading player in global EV market with growing market share:** SBPFL started supplying differentiated gears/ assemblies in the global EV market since 2016/2018 and has garnered 5%/8.7% market share (as of CY20). These two products currently contribute 46% of revenues while balance 51% comes from starter motors (SM; both Hybrid and conventional). In SM it has 3% market share globally. Global EV and Micro-Hybrid/Hybrid markets form 41% of revenue (18% in FY19) while conventional powertrains constitutes the remaining. Given government's thrust globally and changing customer preferences, EV and mild hybrid sales are expected to grow 5x by 2025, accounting for 33% global production (8% currently), thus presenting huge opportunity for SBPFL.

Well diversified portfolio across categories to tap future growth: Apart from being well-diversified across products catering to all types of conventional and electrified powertrains, SBPFL is also diversified across geographies and vehicle segments. It derives 68% revenue from PVs while CVs/off highway vehicles form 14%/17%. On the other hand, exports form 75% of revenue (across North America/Europe/China/others) while balance comes from India. Given GOI's thrust on EV, demand for electric 2-wheelers/3-wheelers in India is expected to grow at 72-74%/46% CAGR during FY21-26, which could benefit SBPFL in big way.

**Healthy Financials:** Over FY18-21, SBPFL's Revenue/EBITDA/Adj. PAT grew at a robust CAGR of 36%/37%/39% given its thrust in global EV market while EBITDA margins expanded 76bps to 28.2%. Its margins are much superior visa-vis peers given its critical component products. The net D/E stood at 0.3x as of FY21, which post repayment, would reduce to zero. Return ratios are healthy with FY21 RoE/RoCE at 16.5%/15.3%.

**Issue Size:** The INR55.5bn IPO consists of OFS (by Blackstone PE) of INR52.5bn and fresh issue of INR3.0bn which would result in promoter's stake reducing to 67.3% post-IPO. The funds will be utilized to repay debt of INR2.4bn, with the balance reserved for general corporate purpose.

Valuation & View: We like SBPFL given its presence in fast growing global EV market, diversified portfolio across categories and robust financials. The issue is valued at 74.1x FY21 P/E on post issue basis. Though the valuation appears fully priced in, given its thrust in fast evolving EV space both in India and globally, market would like to give premium to such emerging growth story. Hence, we recommend **Subscribe for Long Term**.

Exhibit 1: Financials & Valuations (INR mn)

Y/E March	FY18	FY19	FY20	FY21	
Revenue	6,231	6,992	10,380	15,663	
Growth (%)	NA	12.2	48.4	50.9	
Adj PAT	860	999	1,283	2,291	
Growth (%)	NA	16.2	28.4	78.6	
EPS (INR)	1.5	1.7	2.2	3.9	
RoE (%)	NA	57.5	19.0	16.5	
P/E (x)	197.4	169.9	132.3	74.1	

Source: RHP, MOFSL

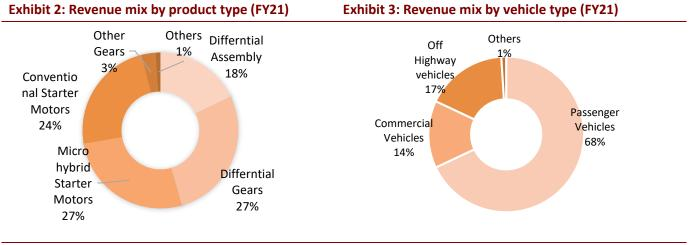
Calculated on post issue basis, at the upper price band of INR291

Sneha Poddar – Research Analyst (Sneha.poddar@motilaloswal.com)

Investors are advised to refer through important disclosures made at the last page of the Research Report.

## **About the Company**

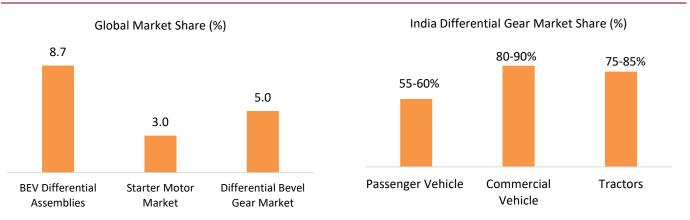
Sona BLW Precision Forgings Ltd (SBPFL) is a global automotive systems and components manufacturer, involved in designing, manufacturing and supplying highly engineered, mission critical automotive systems and components such as differential assemblies, differential gears, conventional and micro-hybrid starter motors, BSG systems, EV traction motors (BLDC and PMSM) and motor control units to automotive OEMs across the geographies, for both electrified and non-electrified powertrain segments. It supplies across all vehicle categories such as conventional passenger vehicles, commercial vehicles, off-highway vehicles, electric cars, electric light commercial vehicles, and electric two & three wheelers.



Source: RHP, MOFSL

Source: RHP, MOFSL

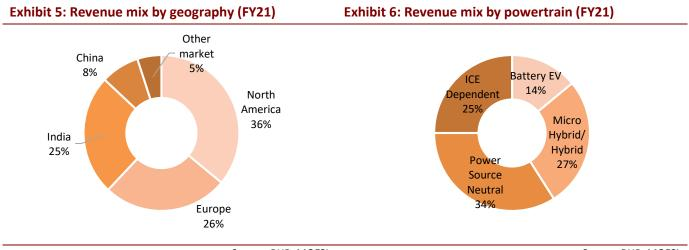
According to the Ricardo Report, as of CY20, SBPFL is among the top ten players globally in the differential bevel gear market on the basis of overall volumes supplied to PVs, CVs and tractors. It is also amongst the top ten global starter motor suppliers. It has gained global market share across products to reach a ~5% for differential bevel gears, 3% for starter motors and 8.7% for BEV differential assemblies, in CY2020.



## Exhibit 4: Increasing global & Indian market share

Source: RHP, MOFSL

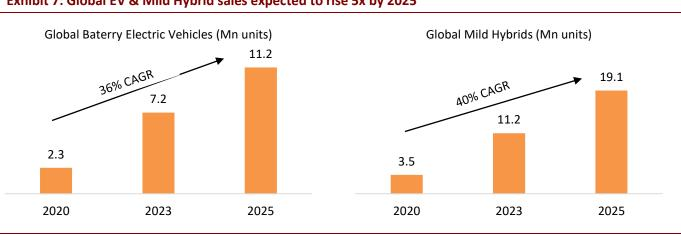
SBPFL has nine manufacturing and assembly facilities across India, China, Mexico and USA, of which six are located in India, from supplying 168 products to six out of the top ten global PV OEMs, three out of the top ten global CV OEMs and seven out of the top eight global tractor OEMs by volume. It derives 75% of revenues from overseas markets while balance 25% comes from India. Infact SBPFL is also one of the two largest exporters of starter motors from India (Ricardo Report).



Source: RHP, MOFSL



With a strong focus on R&D, SBPFL has strong expertise in precision forging technology, thus standing apart as integrated solution provider (Design to Test) against industry norm of 'Build to print'. It is one of the few companies globally, with the ability to design high power density EV systems with a lightweight design, while meeting stringent durability, performance and NVH specifications, enabling EV manufacturers to enhance the vehicle range, acceleration and the overall efficiency. Infact SBPFL derived 13.8% revenue from Battery EV (BEV) sales in FY21 which grew by 244% CAGR over FY19-21. BEV global market has been the fastest growing market at a 46% CAGR (CY15-20) and is expected to grow at a 36% CAGR by CY25 with increased market penetration (Ricardo Report). It also caters to the Micro Hybrid/Hybrid vehicles which formed 27% of revenues in FY21. The mild hybrid industry is expected to grow at 40% over CY20-25.

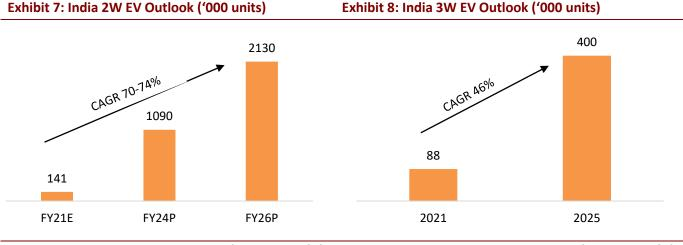


### Exhibit 7: Global EV & Mild Hybrid sales expected to rise 5x by 2025

Source: RHP, MOFSL

Source: RHP, MOFSL

Given diversified products across all types of conventional and electrified powertrains, SBPFL is one of the few auto component manufacturers in India that is well-positioned to gain from high growth industry trends as well as various initiatives introduced by the GoI to facilitate the industry growth. Infact, GOI recently announced INR570.4bn production-linked incentive (PLI) scheme, which is likely to increase exports resulting in increased demand for differential gears in India (CRISIL Report). Demand for electric two-wheelers in India is expected to grow at a CAGR of 72-74% during FY21-26 (CRISIL Report), while for the electric three-wheelers, it is expected to grow at 46% CAGR during CY21-25 (Ricardo Report). The company supply e-axles, BLDC motors and motor control units for use in the electric two-wheeler and three-wheeler segments.



Source: RHP, MOFSL

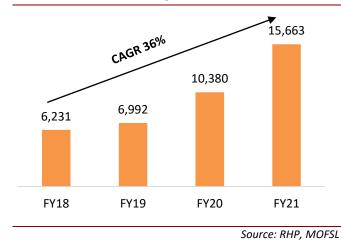
Source: RHP, MOFSL


According to the Ricardo Report, by 2030, ~70% of all commercial PV, 30% of private PV, 40% of buses, 80% of two-wheeler and 80% of three-wheeler sales in India would be electric. Indian CV/ PV sales are expected to grow at a CAGR of 9-10%/ 12-14% over FY21-26 (CRISIL Report). This will be positive for differential gears business as SBPFL's market share of the Indian CV/PV markets is ~80-90%/55-60% (CRISIL Report).

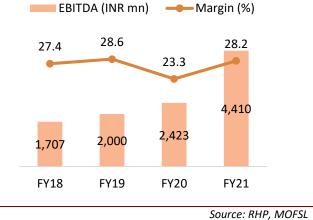
The mix of SUVs, CUVs, multi axle trucks and high powered EVs in the Indian and global PV and CV market is expected to increase according to the CRISIL Report and the Ricardo Report, leading to higher usage of differential gears per vehicle as these vehicles are AWD/4WD/multi-axle. This trend is expected to be positive for revenue growth of SBPFL's differential gear business.

# **Story in Charts**

Exhibit 9: Sales (INR m) grew at 36% CAGR (FY18-21) Exh ibit 10: EBITDA grew at 37% CAGR over FY18-21







## Exhibit 11: PAT (INR m) grew at a 39% CAGR over FY18-21

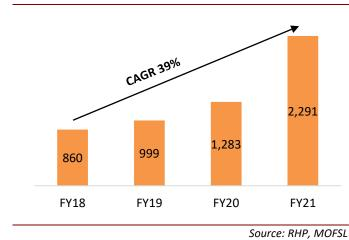
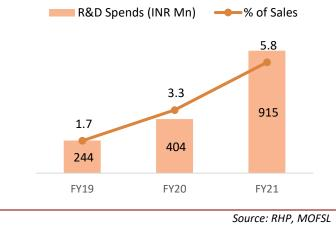
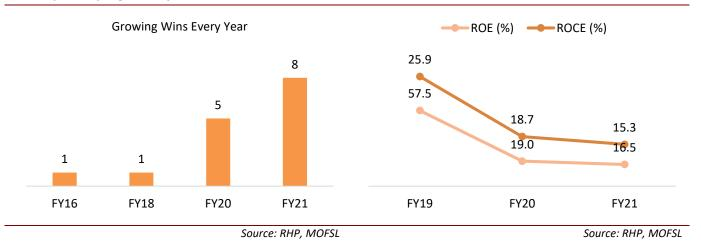


Exhibit 12: Consistent R&D spend to maintain technological edge



## Exhibit 13: Awarded 15 EV systems & components development programs by 10 different customers



## **Exhibit 14: Healthy Return ratios**

June 2021

# Peer Comparison

Company	M.Cap. INR Bn	Revenue CAGR FY18-21 (%)	PAT CAGR FY18-21 (%)	EBITDA Margin FY21 (%)	ROE FY21 (%)
Motherson Sumi	779.2	2.3	-14.2	8.3	9.0
Bosch	495.8	-6.0	-11.6	10.3	10.4
Bharat Forge	353.3	-8.8	-47.6	13.6	1.7
Endurance	211.0	0.9	7.4	14.6	21.0
Sona Comstar	169.7	36.0	38.6	28.2	16.5
Mahindra Cie	82.5	-2.0	-33.9	8.3	2.2

	P/E		P/BV		EV/EBITD	A
Company	FY20 (x)	FY21 (x)	FY20 (x)	FY21 (x)	FY20 (x)	FY21 (x)
Motherson Sumi	66.0	72.0	6.9	6.2	14.0	16.7
Bosch	37.7	47.5	5.1	4.8	33.1	41.8
Bharat Forge	85.0	395.8	6.7	6.4	30.2	42.8
Endurance	39.3	41.6	7.0	5.9	16.1	20.3
Sona Comstar	132.3	74.1	14.4	10.6	70.7	38.6
Mahindra Cie	22.7	75.7	1.7	1.6	9.7	18.8

Source: Company RHP, Bloomberg, MOFSL

\*Price Data as on 11<sup>th</sup> June, 2021

^Calculated on fully diluted basis at upper price band of INR291

# **Risk and concerns**

- Top 5/10 customers contribute 58%/80% of revenue, which reflects high client concentration.
- SBPFL may not realize all of the revenue expected from the new and incremental business backlog as it does not have firm commitment agreements with customers.
- Delay in the growth of the EV market both domestically and globally.
- High exposure to foreign currency risk as exports form 75% of revenue

# **Financials**

## **Income Statement**

Y/E March	FY18	FY19	FY20	FY21
Net Sales	6,231	6,992	10,380	15,663
Change (%)	-	12.2	48.4	50.9
Total Expenditure	4,524	4,992	7,957	11,253
% of Sales	72.6	71.4	76.7	71.8
EBITDA	1,707	2,000	2,423	4,410
Margin (%)	27.4	28.6	23.3	28.2
Depreciation	233	310	671	969
EBIT	1,474	1,690	1,752	3,441
Int. and Finance Charges	191	178	260	325
Other Income	28	33	58	23
Exceptional Items	0	0	-2,321	139
РВТ	1,309	1,548	3,870	3,000
Tax	448	547	267	848
Tax Rate (%)	34.2	35.3	6.9	28.3
Minority Interest	1	2	0	0
Reported PAT	860	999	3603	2152
Adjusted PAT	860	999	1,283	2,291
Change (%)	-	16.2	28.4	78.6
Margin (%)	13.8	14.3	12.4	14.6

Source: Company RHP, MOFSL

## **Balance Sheet**

Balance Sheet				(INR mn)
Y/E March	FY18	FY19	FY20	FY21
Share Capital	277	277	478	5,730
Reserves	-275	1,461	11,302	7,309
Net Worth	2	1,738	11,779	13,039
Minority Interest	25	24	0	0
Debt	5,558	1,303	3,218	3,877
Deferred Tax (Net)	-172	111	1,077	1,260
Total Capital Employed	5,413	3,176	16,074	18,177
Net Fixed Assets	7,933	2,913	10,652	12,166
Capital WIP	180	132	896	832
Investments	4	0	19	0
Current Assets	6,548	2,774	6,940	8,750
Inventory	2,839	678	1,962	3,056
Debtors	2,810	1,521	2,336	4,170
Cash and Bank Balance	264	256	1,673	276
Loans and Advances & OCA	903	1,276	1,320	1,408
Curr. Liability & Provisions	9,253	1,882	2,432	3,572
Account Payables	3,298	692	1,162	2,241
Current Liabilities	1,635	1,149	1,151	1,170
Other Long Term Liab. & Provs.	4,319	41	119	161
Net Current Assets	-2,704	892	4,507	5,179
Net Liab of disposal group held for sale		761	0	0
Appl. of Funds	5,412	3,176	16,074	18,177

Source: Company RHP, MOFSL

(INR mn)

## **Key Ratios**

Y/E March	FY18	FY19	FY20	FY21
Basic (INR)				
EPS	1.5	1.7	2.2	3.9
Cash EPS	1.9	2.2	3.4	5.6
BV/Share	0.0	3.0	20.2	27.5
DPS	0.0	0.0	0.0	0.0
Valuation (x)				
P/E	197.4	169.9	132.3	74.1
Cash P/E	155.3	129.7	86.9	52.1
P/BV	-	97.7	14.4	10.6
EV/Sales	28.1	24.4	16.5	10.9
EV/EBITDA	102.5	85.4	70.7	38.6
Dividend Yield (%)	0.0	0.0	0.0	0.0
Return Ratios (%)				
RoE	-	57.5	19.0	16.5
RoCE	17.8	25.9	18.7	15.3
Working Capital Ratios				
Asset Turnover (x)	1.2	2.2	0.6	0.8
Inventory (Days)	166	35	69	71
Debtor (Days)	165	79	82	97
Creditor (Days)	193	36	41	52
Leverage Ratio (x)				
Net Debt/Equity	-	0.6	0.1	0.0

Source: Company RHP, MOFSL

\*All ratios calculated on fully diluted basis at the upper price band of INR291

## **Cash Flow Statement**

Cash Flow Statement				(INR mn)
Y/E March	FY18	FY19	FY20	FY21
OP/(Loss) before Tax	1,309	1,548	3,870	3,000
Depreciation	233	310	671	969
Interest paid	191	178	260	325
Income Taxes paid	-412	-494	-278	-528
(Inc)/Dec in WC	100.27	436.82	163.76	-2070.5
CF from Operations	1,422	1,978	4,687	1,696
Others	67	-26	-2,153	-268
Net Cash used (Discontinued operations)		-406		
CF from Operating (Net)	-203	389	949	138
(Pur)/Sale of FA	-876	-1,414	-2,119	-2,180
(Pur)/Sale of Investments	-163	8	-7,127	-0
Movement in Bank Deposits (net)	-364	-254	-332	598
Interest Received	24	27	36	22
Net Cash used (Discontinued operations)		3,675		
CF from Investments	-1,379	2,041	-9,542	-1,561
Proceeds from borrowings	-54	-152	1,491	596
Issue of equity shares	-	-	7,699	-21
Interest Paid	-179	-160	-213	-246
Dividend paid	-	-	-1,166	-904
Net Cash used (Discontinued operations)	39	-3,124		
CF from Fin. Activity	-128	-3,461	7,668	-667
Net Inc/Dec of Cash	-19	126	660	-800

Source: Company RHP, MOFSL

Explanation of Investment Rating	
Investment Rating	Expected return (over 12-month)
BUY	>=15%
SELL	< - 10%
NEUTRAL	> - 10 % to 15%
UNDER REVIEW	Rating may undergo a change
NOT RATED	We have forward looking estimates for the stock but we refrain from assigning recommendation

### Disclosures:

The following Disclosures are being made in compliance with the SEBI Research Analyst Regulations 2014 (herein after referred to as the Regulations)

Motilal Oswal Financial Services Ltd. (MOFSL) is a SEBI Registered Research Analyst having registration no. INHo00000412. MOFSL, the Research Entity (RE) as defined in the Regulations, is engaged in the business of providing Stock broking services, Investment Advisory Services, Depository participant services & distribution of various financial products. MOFSL is a subsidiary company of Passionate Investment Management Pvt. Ltd.. (PIMPL). MOFSL is a listed public company, the details in respect of which are available on www.motilaloswal.com. MOFSL (erstwhile Motilal Oswal Securities Limited - MOSL) is registered with the Securities & Exchange Board of India (SEBI) and is a registered Trading Member with National Stock Exchange of India Ltd. (NSE) and Bombay Stock Exchange Limited (BSE), Multi Commodity Exchange of India Limited (MCX) and National Commodity & Derivatives Exchange Limited (NCDEX) for its stock broking activities & is Depository participant with Central Depository Services Limited (CDSL) National Securities Depository Limited (NSDL),NERL, COMRIS and CCRL and is member of Association of Mutual Funds of India (AMFI) for distribution of financial products and Insurance Regulatory & Development Authority of India (IRDA) as Corporate Agent for insurance products. Details of associate entities of Motial Oswal Financial Services Ltd. are available on the website at http://onlinereports.motialoswal.com/Dormant/documents/Associate%20Details.pdf

Details of pending Enquiry Proceedings of Motilal Oswal Financial Services Limited are available on the website at https://gaax.motilaloswal.com/ResearchAnalyst//bulis/sition.aspx MOFSL, it's associates, Research Analyst or their relatives may have any financial interest in the subject company. MOFSL and/or its associates and/or Research Analyst or their relatives may have actual beneficial ownership of 1% or more securities in the subject company at the end of the month immediately preceding the date of publication of the Research Report or date of the public appearance. MOFSL and its associate company(ies), their directors and Research Analyst and their relatives may have any other potential conflict of interests at the time of publication of the research report or at the time of public appearance.

- In the past 12 months, MOFSL or any of its associates may have: a) received any compensation from the subject company of this report
- b) managed or co-managed public offering of securities from subject company of this research report
- received compensation for investment banking or brokerage services from subject company of this research report, received compensation for products or services other than investment banking or brokerage services from subject company of this research report. c) d)
- MOFSL and it's associates have not received any compensation or other benefits from the subject company or third party in connection with the research report. Subject Company may have been a client of MOFSL or its associates during twelve months preceding the date of distribution of the research report.
- Research Analyst may have served as director/officer/employee in the subject company.
- MOFSL and research analyst may engage in market making activity for the subject company, ssociate company(ies), and Research Analyst and their relatives from time to time may have MOFSL and its

a) a long or short position in, act as principal in, and buy or sell the securities or derivatives thereof of companies mentioned herein.

(b) be engaged in any other transaction involving such securities and earn brokerage or other compensation or act as a market maker in the financial instruments of the company(ies) discussed herein or act as an advisor or lender/borrower to such company(ies) or may have any other potential conflict of interests with respect to any recommendation and other related information and opinions.; however the same shall have no bearing whatsoever on the specific recommendations made by the analyst(s), as the recommendations made by the analyst(s) are completely independent of the views of the associates of MOFSL even though there might exist an inherent conflict of interest in some of the stocks mentioned in the research report.

Above disclosures include beneficial holdings lying in demat account of MOFSL which are opened for proprietary investments only. While calculating beneficial holdings, it does not consider demat accounts which are opened in name of MOFSL for other purposes (i.e holding client securities, collaterals, error trades etc.). MOFSL also earns DP income from clients which are not considered in above disclosures. To enhance transparency, MOFSL has incorporated a Disclosure of Interest Statement in this document. This should, however, not be treated as endorsement of the views expressed in the report. MOFSL and / or its affiliates do and seek to do business including

investment banking with companies covered in its research reports. As a result, the recipients of this report should be aware that MOFSL may have a potential conflict of interest that may affect the objectivity of this report.

### Terms & Conditions:

This report has been prepared by MOFSL and is meant for sole use by the recipient and not for circulation. The report and information contained herein is strictly confidential and may not be altered in any way, transmitted to, copied or distributed, in part or in whole, to any other person or to the media or reproduced in any form, without prior written consent of MOFSL. The report is based on the facts, figures and information that are considered true, correct, reliable and accurate. The intent of this report is not recommendatory in nature. The information is obtained from publicly available media or other sources believed to be reliable. Such information has not been independently verified and no guaranty, representation of warranty, express or implied, is made as to its accuracy, completeness or correctness. All such information and opinions are subject to change without notice. The report is prepared solely for informational purpose and does not constitute an offer document or solicitation of offer to buy or sell or subscribe for securities or other financial instruments for the clients. Though disseminated to all the customers simultaneously, not all customers may receive this report at the same time. MOFSL will not treat recipients as customers by virtue of their receiving this report. Analyst Certification

The views expressed in this research report accurately reflect the personal views of the analyst(s) about the subject securities or issues, and no part of the compensation of the research analyst(s) was, is, or will be directly or indirectly related to the specific recommendations and views expressed by research analyst(s) in this report

Disclosure of Interest Statement Prince Piper & Fittings Ltd.

Analyst ownership of the stock No

A graph of daily closing prices of securities is available at www.nseindia.com, www.bseindia.com. Research Analyst views on Subject Company may vary based on Fundamental research and Technical Research. Proprietary trading desk of MOFSL or its associates maintains arm's length distance with Research Team as all the activities are segregated from MOFSL research activity and therefore it can have an independent view with regards to subject company for which Research Team have expressed their views. Regional Disclosures (outside India)

This report is not directed or intended for distribution to or use by any person or entity resident in a state, country or any jurisdiction, where such distribution, publication, availability or use would be contrary to law, regulation or which would subject MOFSL & its group companies to registration or licensing requirements within such jurisdictions

### For Hong Kong:

This report is distributed in Hong Kong by Motilal Oswal capital Markets (Hong Kong) Private Limited, a licensed corporation (CE AYY-301) licensed and regulated by the Hong Kong Securities and Futures Commission (SFC) pursuant to the Securities and Futures Ordinance (Chapter 571 of the Laws of Hong Kong) "SFO". As per SEBI (Research Analyst Regulations) 2014 Motilal Oswal Securities (SEBI Reg No. INH000000412) has an agreement with Motilal Oswal capital Markets (Hong Kong) Private Limited for distribution of research report in Hong Kong. This report is intended for distribution only to "Professional Investors" as defined in Part I of Schedule 1 to SFO. Any investment or investment activity to which this document relates is only available to professional investor and will be engaged only with professional investors." Nothing here is an offer or solicitation of these securities, products and services in any jurisdiction where their offer or sale is not qualified or exempt from registration. The Indian Analyst(s) who compile this report is/are not located in Hong Kong & are not conducting Research Analysis in Hong Kong.

### For U.S

MOTILAL Oswal Financial Services Limited (MOFSL) is not a registered broker - dealer under the U.S. Securities Exchange Act of 1934, as amended (the"1934 act") and under applicable state laws in the United States. In addition MOFSL is not a registered investment adviser under the U.S. Investment Advisers Act of 1940, as amended (the "Advisers Act" and together with the 1934 Act, the "Acts), and under applicable state laws in the United States. Accordingly, in the absence of specific exemption under the Acts, any brokerage and investment services provided by MOFSL, including the products and services described herein are not available to or intended for U.S. persons. This report is intended for distribution only to "Major Institutional Investors" as defined by Rule 15a-6(b)(4) of the Exchange Act and interpretations thereof by SEC (henceforth referred to as "major institutional investors"). This document must not be acted on or relied on by persons who are not major institutional investors. Any investment or investment or a characteristic to which this document relates is only available to major institutional investors and will be engaged in only with major institutional investors. In reliance on the exemption from registration provided by Rule 15a-6 of the U.S. Securities Exchange Act of 1934, as amended (the "Exchange Act") and interpretations thereof by the U.S. Securities and Exchange Commission ("SEC") in order to conduct business with Institutional Investors based in the U.S., MOFSL has entered into a chaperoning agreement with a U.S. registered broker-dealer, Motilal Oswal Securities International Private Limited. ("MOSIPL"). Any business interaction pursuant to this report will have to be executed within the provisions of this chaperoning agreement. The Research Analysts contributing to the report may not be registered /qualified as research analyst with FINRA. Such research analyst may not be associated persons of the U.S. registered broker-dealer, MOSIPL, and therefore, may not be subject to NASD rule 2711 and NYSE Rule 472 restrictions on communication with a subject company, public appearances and trading securities held by a research analyst account.

For Singapore

In Singapore, this report is being distributed by Motilal Oswal Capital Markets Singapore Pte Ltd ("MOCMSPL") (Co.Reg. NO. 2011294012) which is a holder of a capital markets services license and an exempt financial adviser in Singapore, as per the approved agreement under Paragraph 9 of Third Schedule of Securities and Futures Act (CAP 289) and Paragraph 11 of First Schedule of Financial Advisors Act (CAP 110) provided to MOCMSPL by Monetary Authority of Singapore. Persons in Singapore should contact MOCMSPL in respect of any matter arising from, or in connection with this report/publication/communication. This report is distributed solely to persons who qualify as "Institutional Investors", of which some of whom may consist of "accredited" institutional investors as defined in section 4A(1) of the Securities and Futures Act, Chapter 289 of Singapore ("the SFA"). Accordingly, if a Singapore person is not or ceases to be such an institutional investor, such Singapore Person must immediately discontinue any use of this Report and inform MOCMSPL.

### Disclaimer

### This report is intended for distribution to Retail Investors

The report and information contained herein is strictly confidential and meant solely for the selected recipient and may not be altered in any way, transmitted to, copied or distributed, in part or in whole, to any other person or to the media or reproduced in any form, without prior written consent. This report and information herein is solely for informational purpose and may not be used or considered as an offer document or solicitation of offer to buy or sell or subscribe for securities or other financial instruments. Nothing in this report constitutes investment, legal, accounting and tax advice or a representation that any investment or strategy is suitable or appropriate to your specific circumstances. The securities discussed and opinions expressed in this report may not be suitable for all investors, who must make their own investment decisions, based on their own investment objectives, financial positions and needs of specific recipient. This may not be taken in substitution for the exercise of independent judgment by any recipient. Each recipient of this document should make such investigations as it deems necessary to arrive at an independent evaluation of an investment in the securities of companies referred to in this document (including the merits and risks involved), and should consult its own advisors to determine the merits and risks of such an investment. The investment discussed or views expressed may not be suitable for all investors. Certain transactions -including those involving futures, options, another derivative products as well as non-investment grade securities - involve substantial risk and are not suitable for all investors. No representation or warranty, express or implied, is made as to the accuracy, completeness or fairness of the information and opinions contained in this document. The Disclosures of Interest Statement incorporated in this document is provided solely to enhance the transparency and should not be treated as endorsement of the views expressed in the report. This information is subject to change without any prior notice. The Company reserves the right to make modifications and alternations to this statement as may be required from time to time without any prior approval. MOFSL, its associates, their directors and the employees may from time to time, effect or have effected an own account transaction in, or deal as principal or agent in or for the securities mentioned in this document. They may perform or seek to perform investment banking or other services for, or solicit investment banking or other business from, any company referred to in this report. Each of these entities functions as a separate, distinct and independent of each other. The recipient should take this into account before interpreting the document. This report has been prepared on the basis of information that is already available in publicly accessible media or developed through analysis of MOFSL. The views expressed are those of the analyst, and the Company may or may not subscribe to all the views expressed therein. This document is being supplied to you solely for your information and may not be reproduced, redistributed or passed on, directly or indirectly, to any other person or published, copied, in whole or in part, for any purpose. This report is not directed or intended for distribution to, or use by, any person or entity who is a citizen or resident of or located in any locality, state, country or other jurisdiction, where such distribution, availability or use would be contrary to law, regulation or which would subject MOFSL to any registration or licensing requirement within such jurisdiction. The securities described herein may or may not be eligible for sale in all jurisdictions or to certain category of investors. Persons in whose possession this document may come are required to inform themselves of and to observe such restriction. Neither the Firm, not its directors, employees, agents or representatives shall be liable for any damages whether direct or indirect, incidental, special or consequential including lost revenue or lost profits that may arise from or in connection with the use of the information. The person accessing this information specifically agrees to exempt MOFSL or any of its affiliates or employees from, any and all responsibility/liability arising from such misuse and agrees not to hold MOFSL or any of its affiliates. its affiliates or employees responsible for any such misuse and further agrees to hold MOFSL or any of its affiliates or employees free and harmless from all losses, costs, damages, expenses that may be suffered by the person accessing this information due to Its all mildes of employees responsible for any such masks and on the type of the market of the mark

New Link Road, Malad (West), Mumbai-400 64. Tel No: 022 71881000. Compliance Officer: Neeraj Agarwal, Email Id: na@motilaloswal.com, Contact No.:022-71881085. Registration details of group entities.: Motilal Oswal Financial Services Ltd. (MOFSL): IN2000158836 (BSE/NSE/MCX/NCDEX); CDSL: IN-DP-16-2015; NSDL: IN-DP-NSDL-152-2000; Research Analyst: INH000000412. AMFI: ARN.: 146822. Investment Adviser: INA000007100. IRDA Corporate Agent – CA0579. Motilal Oswal Financial Services Ltd. is a distributor of Mutual Funds, PMS, Fixed Deposit, Insurance, Bond, NCDs and IPO products.