

Vijaya Diagnostic Centre Ltd

IPO Report

28th Aug 21

SUBSCRIBE

Snapshot

Vijaya Diagnostic Centre Ltd (VDCL) is the largest integrated diagnostic chain in southern India, by operating revenue, and also one of the fastest-growing diagnostic chain by revenue for fiscal year 2020. Company offer a one-stop solution for pathology and radiology testing services to its customers through company's extensive operational network, which consists of 81 diagnostic centres and 11 reference laboratories across 13 cities and towns in the states of Telangana and Andhra Pradesh and in the National Capital Region and Kolkata as on June 30, 2021

VALUATION

Company is bringing the issue at price band of Rs 522-531 per share at p/e multiple of 64x on FY21 PAT basis.

We like integrated business model of company due to which company has posted superior financial performance. Company's OPBDIT margin ranked second among other major diagnostics along with negative working capital and high cash flow generation leading to strong net cash position. Also company's strategy of expanding in Telangana and Andhra Pradesh which are expected to grow at CAGR of 12% to 13% by 2023 will be next growth driver for company.

Hence, looking after all, we recommend "Subscribe" on issue.

ug 21				
Price Band (Rs./Share)	522-531			
Opening date of the issue	01 st September 2021			
Closing Date of the issue	03 rd September 2021			
No of shares pre issue	101,965,926 Eq Shares			
Issue size (Rs. Cr)	Rs 1862-1894 Cr			
Offer For Sale (No)	35688064 Eq Shares			
Employee Discount	Rs 52/share			
Face Value (Rs/ share)	1/share			
Bid Lot	28			
BIDDING DETAILS				
Employee Reservation	1,50,000 Eq Shares			
QIBs (Including Anchor)	50% of the offer (Approx 17769031 Shares)			
Non-Institutional	15% of the offer (Approx. 5330710 shares			
Retail	35% of the offer (Approx. 12438323 Shares)			
Lead managers	ICICI Securities , Edelweiss Financial Services			
	Kotak Mahindra Capital Company			
Registrar to the issue	KFin Technologies Pvt. Ltd.			

WHAT WE LIKE

Largest and Fastest Growing Diagnostic Chain with Dominant Position in South India, well positioned to leverage the high growth in Indian Diagnostics Industry

Company is the largest integrated diagnostic chain in southern India, by operating revenue, and also one of the fastest-growing diagnostic chain by revenue for fiscal year 2020. Company have built an extensive operational network consisting of 81 diagnostic centres including a flagship centre located at Hyderabad, and 11 co-located reference laboratories, including a national reference laboratory at its flagship diagnostic centre, across 13 cities and towns in the states of Telangana and Andhra Pradesh and in National Capital Region and Kolkata, as of June 30, 2021.

Long Track Record of Delivering Consistent Profitable Growth, with Strong Cash Generation and Return Metrics

Company's business has demonstrated strong financial performance. For the three months ended June 30, 2021, company's operating revenue per test was ₹ 562.31 and OPBDIT per test was ₹ 260.59; company's operating revenue per customer was ₹ 1,298.96 and OPBDIT per customer was ₹ 601.39. For the fiscal year 2021, company has grown at CAGR of 13.26% for fiscal years 2019 to fiscal year 2020; its operating revenue per test was ₹ 428 and OPBDIT per test was ₹ 168 for fiscal year 2020; while its operating revenue per customer was ₹ 1,214 and OPBDIT per customer was ₹ 475 for fiscal year 2020. Company's OPBDIT margin ranked second among other major diagnostics. In addition to high OPBDIT margins, company's negative working capital and high cash flow generation leading to strong net cash position. Company have also enjoyed return on net worth of 23.64% and the return on capital employed (pre cash) of 42.00% during the fiscal year 2021.

Outperform peers

During fiscal year 2020, company's tests per customer visit was 2.83, its operating revenue per customer was ₹ 1,213.72 and operating revenue per test was ₹ 428.14, all of which are higher as compared to its listed regional peers. Company was recognized as "One of the Best Healthcare Brands-2021" by The Economic Times in 2021, "For excellence in Quality and Accuracy" under the category Leading Diagnostics company with Excellence in Quality and Safety at the Diagnostics Leadership Summit in 2021.



Vijaya Diagnostic Centre Ltd

COMPANY BACKGROUND

VDCL offer a comprehensive range of approximately 740 routine and 870 specialized pathology tests and approximately 220 basic and 320 advanced radiology tests that cover a range of specialties and disciplines, as of June 30, 2021. Company's test menu includes pathology tests ranging from basic biochemistry and clinical pathology to cytogenetics and high-end molecular diagnostic tests, and radiology tests ranging from basic echocardiograms, X-rays and ultrasounds to advanced radiology tests including computerised tomography ("CT") scans, magnetic resonance imaging ("MRI") scans, single photon emission computed tomography ("SPECT") and advanced positron emission tomography CT ("PET CT").

VDCL have implemented a 'hub and spoke' model, whereby specimens are collected across multiple locations within a catchment area or a region for delivery to its reference laboratories for diagnostic testing. This model provides greater economies of scale and enhances consistency of company's testing procedures and results. All of company's centres offer integrated diagnostics services (pathology and radiology tests under one roof) with smaller spokes offering pathology tests and basic radiology tests and hub centres (ARCs) offering pathology tests, basic radiology tests and advanced radiology tests such as MRI, HRCT, SPECT and PET CT. As of June 30, 2021, company's operational network consists of diagnostic centre network of (i) a flagship centre located in Hyderabad, which is company's main 'hub' and equipped to conduct all of pathology specimens collection, basic radiology tests and certain advanced radiology tests; and (ii) 60 diagnostic centres, which are equipped to conduct a majority of pathology specimen collection and certain basic radiology tests; and a laboratory network of (i) a national reference laboratory co-located with its flagship centre; and (ii) 10 reference laboratories co-located with certain hub centres and diagnostic centres. Company's diagnostic services are provided by a medical professional team consisting of 74 laboratory doctors, 19 physicians, 105 radiologists and 1,027 well-trained technical staff in its operational network, as of June 30, 2021.

The map below depicts the geographical spread of company's network of diagnostic centres and reference laboratories in Telangana and Andhra Pradesh, as of June 30, 2021:



The chart below sets forth company's revenue from operations by cities and/or regions for the three months ended June 30, 2021 and **the fiscal years 2021, 2020 and 2019:**

City/Region	As of June 30,2021	As of March 31,				
		2021	2020	2019		
Hyderabad	1003.07	3041.86	2896.85	2490.93		
Rest of Telangana &	173.62	582.32	370.98	279.30		
Andhra Pradesh						
Others	50.17	143.30	120.38	155.65		
Total	1226.86	3767.46	3388.21	2925.87		

Source:RHP

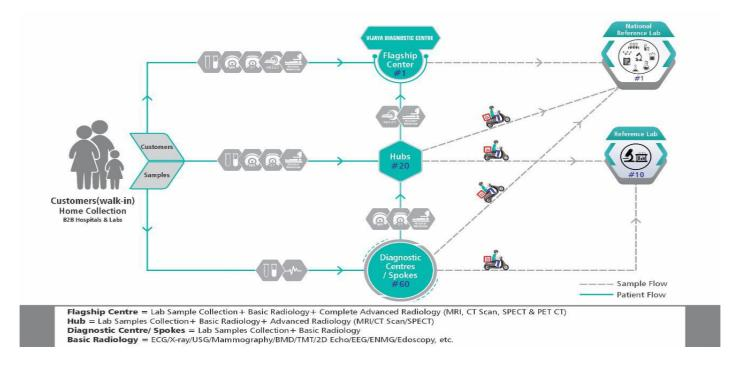


INVESTMENT RATIONALE

Integrated Diagnostics Provider that Offers One-Stop Solution at Affordable Price	Company offer a comprehensive range of approximately 1,610 pathology tests, which are organised into approximately 740 routine tests and 870 specialized tests, as well as approximately 220 basic and 320 advanced radiology tests that cover a range of specialties and disciplines, as of June 30, 2021. Company's test menu includes (i) pathology tests ranging from basic biochemistry and clinical pathology to cytogenetics and high-end molecular diagnostic tests, including protein chemistry, cellular immunology, flowcytometry, genetics, cytogenetics, immunohistochemistry and advanced microbiology tests, and (ii) radiology tests ranging from basic echocardiograms, X-rays and ultrasounds to advanced radiology tests such as MRI, HRCT, SPECT and PET CT. Company currently also offer RT-PCR testing and/or CT scan for COVID-19 diagnosis across 33 diagnostic centres in 11 cities and towns and COVID-19 vaccination services at its Kolkata and Gurugram diagnostic centres. Company is one of the earliest private diagnostic service providers to be approved for COVID RT-PCR testing by India Council of Medical Research in Andhra Pradesh and Telangana . Given company's focus on the provision of integrated diagnostic services, company have provided 2.8 tests per customer on average fiscal year in fiscal year 2020, that is higher than other listed regional/multi-regional diagnostic chains.
Strong Indian Diagnostics Market	Indian diagnostics market was valued at approximately ₹ 710 billion to ₹ 730 billion in the fiscal year 2021, and is projected to grow at CAGR of around 12% to 13% to reach approximately ₹ 920 billion to ₹ 980 billion by fiscal year 2023 driven by rise in health awareness and disposable incomes, increase in demand for better healthcare facilities and quality of care of individuals, and increase in spending on preventive and wellness. The diagnostics market in Telangana and Andhra Pradesh, the states in which company have a significant presence, is projected to grow to approximately ₹ 120 billion to ₹ 130 billion by fiscal year 2023. The combination of company's strong brand position driven by its long operating history in its core geographies, its extensive operational network and its reputation for providing quality diagnostic services positions company well to continue to grow the scale of its business in Telangana and Andhra Pradesh market and take advantage of growing Indian diagnostic market
Robust Technical Capability and State of the Art Technology with Strong IT Infrastructure	Company's strong technical capability and ability to adopt to the latest technologies in the diagnostic industry allow company to provide high quality and reliable diagnostic services to its customers. As of June 30, 2021, company's radiology testing operations are supported by radiology equipment including 15 CT machines, 18 MRI machines and five PET CT/Gamma machines, which represent the leading technology used in the field, and a team of 105 radiologists across company's diagnostic centres. Diagnostic centres have to constantly upgrade their technology to stay ahead of the competition which involve significant capital investment and maintenance cost . Company's continuous investment and the long standing relationships it enjoy with certain medical technology vendors, have been at the forefront of introducing new tests by adopting the latest medical technologies across company's operational network.



COMPANY'S OPERATIONAL NETWORK



Source : RHP

OBJECTS OF ISSUE

The objects of the Offer is to carry out the offer for sale of up to 35,688,064 Equity Shares by the Selling Shareholders

RISKS

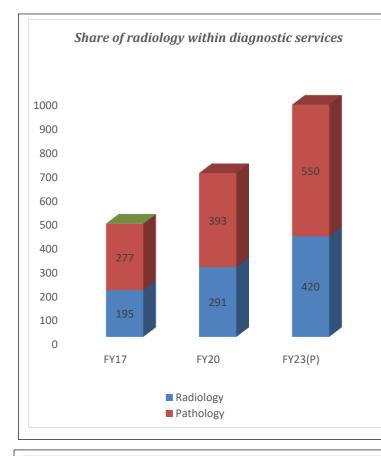
While company have presence across 13 cities and towns in India, as of June 30, 2021, a significant portion of company's operations are concentrated in the states of Telangana and Andhra Pradesh in south India.

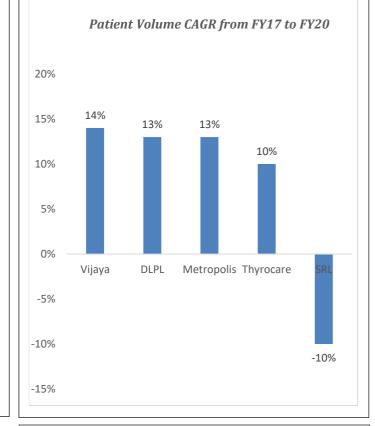
Source:RHP

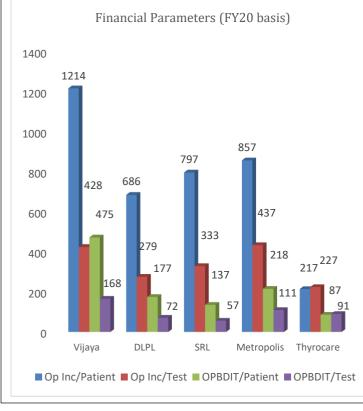


Vijaya Diagnostic Centre Ltd

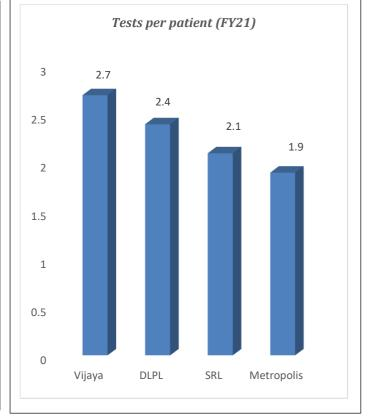
Peer Comparison







Source: RHP





(Rs in Mn)

Financials	Q1FY22	FY21	FY20	FY19
Total Income	1226.86	3767.46	3388.21	2925.87
Total Expenditure	658.31	2107.69	2062.00	1844.67
EBIDTA	568.55	1659.77	1326.21	1081.20
EBIDTA Margin	46.34	44.06	39.14	36.95
Other Income	32.84	118.47	153.61	103.57
Depreciation	119.21	504.53	491.70	396.26
EBIT	482.18	1273.71	988.12	788.51
Interest	40.03	152.47	153.85	135.33
PBT	442.15	1121.24	834.27	653.18
Tax	108.9	272.13	209.20	190.46
РАТ	333.25	849.11	625.07	462.72
NPM	27.16	22.54	18.45	15.81
ROE %	8.49	23.65	22.77	22.31
EPS	3.23	8.26	6.13	4.54
Eq Cap	101.97	45.32	45.32	45.29
Net Worth	3923.26	3590.06	2745.43	2073.82

PEERS ANALYSIS

Following is peer group analysis:

Key Financial Parameters

Key Financials (FY21)	Op Income			OPBDIT		PAT			
	(Rs Mn)	YoY Growth (%)	CAGR (FY18-21)	(Rs Mn)		CAGR (FY18-21)	(Rs Mn)	YoY Growth (%)	CAGR (FY18-21)
DLPL	15,818	19%	14%	4368		18%	2965	30%	20%
SRL	10,321	2%	2%	1711		4%	1312	53%	20%
Metropolis	9,980	16%	16%	2860		17%	1830	43%	158%
Thyrocare	4,967	14%	11%	1734		4%	1132	28%	7%
Krsnaa	2,883	58%	47%	943		41%	1849	n.m	236%
Vijaya	3,768	11%	15%	1660		28%	849	36%	35%
Suburban	1,701	14%	13%	144		n.m	76	n.m	n.m



DISCLAIMER

HEM Securities Limited ("Research Entity or HSL") is regulated by the Securities and Exchange Board of India ("SEBI") and is licensed to carry on the business of broking, depository services, merchant banking services, Portfolio Management Services and other related activities. Broking services offered by HEM Securities Limited are under SEBI Registration No.: INZ000168034.

This Report has been prepared by HEM Securities Limited in the capacity of a Research Analyst having SEBI Registration No. INH100002250 and distributed as per SEBI (Research Analysts) Regulations 2014. This report does not constitute an offer or solicitation for the purchase or sale of any financial instrument or as an official confirmation of any transaction. The information contained herein is from publicly available data or other sources believed to be reliable. This report is provided for assistance only and is not intended to be and must not alone be taken as the basis for an investment decision. The user assumes the entire risk of any use made of this information. Each recipient of this report should make such investigation as it deems necessary to arrive at an independent evaluation of an investment in the securities of companies referred to in this document (including the merits and risks involved), and should consult his own advisors to determine the merits and risks of such investment. This should not be construed as invitation or solicitation to do business with HSL. The investment discussed or views expressed may not be suitable for all investors.

This information is strictly confidential and is being furnished to you solely for your information. This information should not be reproduced or redistributed or passed on directly or indirectly in any form to any other person or published, copied, in whole or in part, for any purpose. This report is not directed or intended for distribution to, or use by, any person or entity who is a citizen or resident of or located in any locality, state, country or other jurisdiction, where such distribution, publication, availability or use would be contrary to law, regulation or which would subject HSL and associates / group companies to any registration or licensing requirements within such jurisdiction. The distribution of this report in certain jurisdictions may be restricted by law, and persons in whose possession this report comes, should observe, any such restrictions. The information given in this report is as of the date of this report and there can be no assurance that future results or events will be consistent with this information. This information is subject to change without any prior notice. HSL reserves the right to make modifications and alterations to this statement as may be required from time to time. HSL or any of its associates / group companies shall not be in any way responsible for any loss or damage that may arise to any person from any inadvertent error in the information contained in this report. HSL is committed to providing independent and transparent recommendation to its clients. Neither HSL nor any of its associates, group companies, directors, employees, agents or representatives shall be liable for any damages whether direct, indirect, special or consequential including loss of revenue or lost profits that may arise from or in connection with the use of the information. Our proprietary trading and investment businesses may make investment decisions that are inconsistent with the recommendations expressed herein. Past performance is not necessarily a guide to future performance. The disclosures of interest statements incorporated in this report are provided solely to enhance the transparency and should not be treated as endorsement of the views expressed in the report.

We offer our research services to clients as well as our prospects. Though this report is disseminated to all the customers simultaneously, not all customers may receive this report at the same time. We will not treat recipients as customers by virtue of their receiving this report.

HSL and its associates, officer, directors, and employees, research analyst (including relatives) worldwide may: (a) from time to time, have long or short positions in, and buy or sell the securities thereof, of company(ies), mentioned herein or (b) be engaged in any other transaction involving such securities and earn brokerage or other compensation or act as a market maker in the financial instruments of the subject company/company(ies) discussed herein or act as advisor or lender/borrower to such company(ies) or have other potential/material conflict of interest with respect to any recommendation and related information and opinions at the time of publication of research report or at the time of public appearance.

Investments in securities market are subject to market risks, read all the related documents carefully before investing.



Vijaya Diagnostic Centre Ltd