Motilal Oswal

Alkyl Amines

Estimate changes	
TP change	
Rating change	

Bloomberg	AACL IN
Equity Shares (m)	51
M.Cap.(INRb)/(USDb)	142.4 / 1.8
52-Week Range (INR)	4740 / 2732
1, 6, 12 Rel. Per (%)	-6/-6/-32
12M Avg Val (INR M)	357

Financials & Valuations (INR b)

Y/E March	FY22	FY23E	FY24E
Sales	15.4	18.5	22.2
EBITDA	3.3	4.6	5.8
РАТ	2.2	3.2	4.1
EPS (INR)	44.0	63.0	79.5
EPS Gr. (%)	(24.0)	43.2	26.1
BV/Sh.(INR)	193.7	241.0	300.6
Ratios			
Net D:E	(0.0)	(0.0)	(0.1)
RoE (%)	25.2	29.0	29.4
RoCE (%)	23.8	27.7	28.4
Payout (%)	22.7	25.0	25.0
Valuations			
P/E (x)	63.3	44.2	35.0
P/BV (x)	14.4	11.6	9.3
EV/EBITDA (x)	43.5	30.6	24.1
Div. Yield (%)	0.4	0.6	0.7
FCF Yield (%)	(0.3)	0.5	2.1

Shareholding pattern (%)

As On	Mar-22	Dec-21	Mar-21
Promoter	72.0	72.0	74.1
DII	1.1	1.3	2.0
FII	2.2	2.2	0.9
Others	24.7	24.5	23.0

FII Includes depository receipts

CMP: INR2,789 TP: INR3,180 (+14%)

Neutral

- Margins continue to be subdued in a high RM cost environment
 - Alkyl Amines (AACL) reported a beat in revenue v/s our estimate, with EBITDA being 15% above our estimate. Gross margin contracted in line with our estimate at 44% in 4QFY22 – the lowest in the last 11 quarters. Hence, the downward trend in margin continues.
 - Raw material prices continue to rise along with an increase in other expenses that pose a challenge for AACL to resurrect its margins. Energy costs shot up sharply, especially in 2HFY22, with coal and ammonia being the major drivers of this price rise. However, the company did manage to pass on some costs to the end-customers.
 - EBITDA margin was the lowest in the past 12 quarters at 17.3% in 4QFY22. That being said, capacity expansion in Methyl and Ethyl Amines and capacity utilization ramp up of the recently expanded Acetonitrile (ACN) plant should drive better margins in FY23-24E for AACL.
 - The management has guided for a capex of INR3b for FY23E with a new plant of Ethyl Amines (capacity of 35ktpa) being set up that should be commissioned in 2HFY23E. It expects to set up another capacity in the next 2-3 years. The ACN plant, before expansion, was fully utilized. The total capacity for ACN stood at 30ktpa currently.
 - AACL's ROE is estimated to improve to 29% for FY23-24. The stock is trading at 35x FY24E EPS and 24x FY24E EV/EBITDA. We maintain our **Neutral** rating on the stock, and value it at 40x FY24E EPS to arrive at our TP of INR3,180.

Margins in line; beat on absolute EBITDA

- AACL's revenue was at INR4.3b (+11% YoY, +13% QoQ) in 4QFY22. Gross margin was flat QoQ and stood at 44% in 4QFY22 (in line with our estimate). EBITDAM stood at 17.3% (v/s ~17.7% in 3QFY22).
- EBITDA came in at INR736m (15% beat, -45% YoY, +10% QoQ). PAT stood at INR464m (7% beat, -50% YoY, flat QoQ)
- In FY22, revenue was up 24% YoY to INR15.4b, with EBITDA declining 24% YoY to INR3.3b. PAT too declined 24% YoY and was at INR2.2b. The company declared a final dividend of INR10/share for FY22.

Valuation and View: Maintain Neutral

- The ongoing expansions will boost aliphatic amines capacity by ~30% (capex: INR3b, with expected completion by end-FY23). The current capacity stands at 90-100ktpa for aliphatic amines. AACL capitalized the ACN plant at its Dahej location in 3QFY22 that started production in 4QFY22.
- We forecast a ~20% revenue CAGR over FY22-24, with an EPS CAGR of 34% over the same period. Closure of global capacities and higher-than-expected revenue CAGR are the upside risks to our call, while the downward risk could emanate from an increase in domestic competition.
- We maintain our Neutral rating on the stock, and value it at 40x FY24E EPS to arrive at our TP of INR3,180.

Swarnendu Bhushan - Research Analyst (Swarnendu.Bhushan@MotilalOswal.com)

Investors are advised to refer through important disclosures made at the last page of the Research Report.

Motilal Oswal research is available on www.motilaloswal.com/Institutional-Equities, Bloomberg, Thomson Reuters, Factset and S&P Capital.

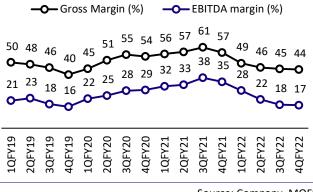
Standalone - Quarterly Snapshot

Y/E March		FY2	21			FY2	2		FY21	FY22	FY22	Var.
	1Q	2Q	3Q	4Q	1Q	2Q	3Q	4Q			4QE	(%)
Gross Sales	2,452	2,913	3,239	3,821	3,918	3,487	3,767	4,256	12,424	15,428	3,738	14%
YoY Change (%)	-7.9	24.0	26.1	62.8	59.8	19.7	16.3	11.4	25.1	24.2	-2.2	
Gross Margin (%)	56%	57%	61%	57%	49%	46%	45%	44%	58%	46%	45%	-0.4%
EBITDA	774	953	1,231	1,334	1,109	755	666	736	4,291	3,265	641	15%
Margins (%)	31.6	32.7	38.0	34.9	28.3	21.6	17.7	17.3	34.5	21.2	17.2	0.1
Depreciation	70	72	76	73	76	77	79	116	291	348	84	38%
Interest	19	16	14	14	11	10	10	8	63	38	8	-7%
Other Income	12	27	17	14	20	42	46	34	70	142	31	12%
PBT before EO expense	696	891	1,158	1,261	1,043	709	623	646	4,007	3,021	579	12%
РВТ	696	891	1,158	1,261	1,043	709	623	646	4,007	3,021	579	12%
Тах	168	237	313	335	258	169	164	182	1,054	772	146	25%
Rate (%)	24.2	26.5	27.0	26.6	24.7	23.8	26.3	28.2	26.3	25.6	25.1	
Reported PAT	528	655	845	926	785	541	459	464	2,953	2,249	434	7%
YoY Change (%)	50.4	21.5	64.3	88.1	48.8	-17.4	-45.7	-49.9	55.7	-23.8	-53.2	
Margins (%)	21.5	22.5	26.1	24.2	20.0	15.5	12.2	10.9	23.8	14.6	11.6	-0.7

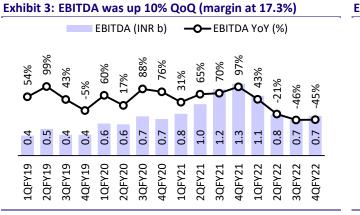
Exhibit 1: Sales grew 13% QoQ



Exhibit 2: Margins continued to shrink after peaking in FY21

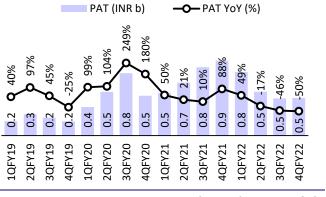


Source: Company, MOFSL



Source: Company, MOFSL

Exhibit 4: PAT was flat QoQ (margin at 10.9%)



Source: Company, MOFSL

Highlights from the management commentary

- Most of the raw material and energy costs were on the higher side (especially coal and ammonia) particularly in the last six months
 - AACL managed to pass on some costs but not enough to rein in the increase in RM costs.
 - > Although, prices of key raw materials have started to come down
- AACL already expanded capacity of ACN by 18ktpa and production has started in 4QFY22.
- The ACN demand is increasing in India and the management does not foresee contribution from the segment being hampered by competition (have also expanded capacity).
- AACL is also in the process of setting up a new plant for Ethyl Amines in Kurkumbh and expects it to get commissioned in 2HFY23
 - Current capacity stands at 22ktpa, which would increase by 35ktpa once the new plant comes up
 - > Capex of INR3.5b is likely to be undertaken for the plant
- The company is also planning to set up a new plant for Methyl Amines in the next two years
- Gross margin in FY23 is expected to improve as AACL is able to pass on the increase in raw material and operating costs to the end-customers.
- The company spent INR2.4b as against the budgeted INR2.1b capex due to price escalations that happened in FY22. Capex guidance for FY23E stands at of INR3b.
- A new ACN plant is coming up in Germany with a capacity of 30ktpa, which has come on stream after two years of announcement. AACL is at an advantage as the technology that it uses to produce ACN is much cleaner without any significant by-products (through Acetic Acid and Ammonia)
 - > Management is positive on the prospects of ACN (India's demand is 30ktpa)
- Management expects volume growth of 10-15% in the coming 3-4 years
- Current capacity of Amines stands at 90-100ktpa; at the end of FY23 another 30ktpa capacity will be added and subsequently another 45ktpa capacity will be added in the next three years.
- Currently, there is ADD on one product: Mono-Isopropyl Amine

Financial story in charts

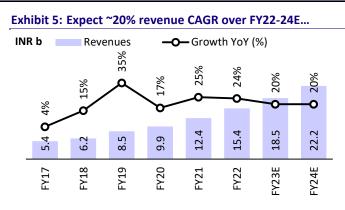
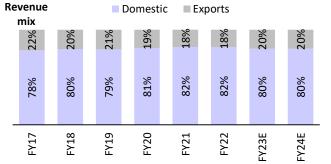
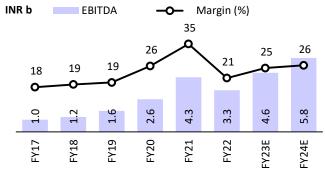


Exhibit 6: ...with revenue mix remaining constant

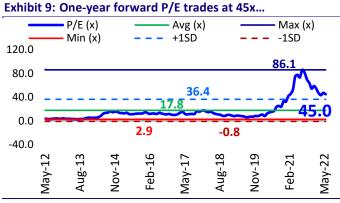


Source: Company, MOFSL



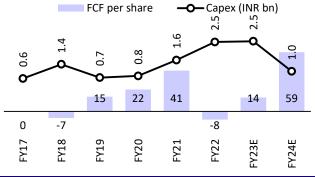


Source: Company, MOFSL



Source: Company, MOFSL

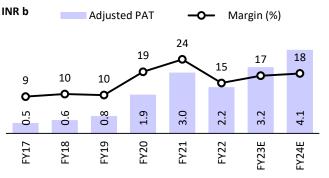




Source: Company, MOFSL

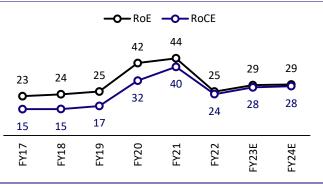
Source: Company, MOFSL

Exhibit 8: ...with PAT margin expanding by FY24E



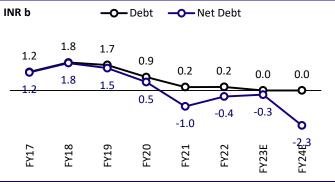
Source: Company, MOFSL





Source: Company, MOFSL





Source: Company, MOFSL

Financials and valuations

Standalone - Income Statement								(INR m)
Y/E March	FY17	FY18	FY19	FY20	FY21	FY22	FY23E	FY24E
Total Income from Operations	5,418	6,248	8,464	9,929	12,424	15,428	18,514	22,216
Change (%)	3.5	15.3	35.5	17.3	25.1	24.2	20.0	20.0
Gross Margins (%)	51.4	46.5	45.5	51.2	57.9	45.8	47.5	47.5
EBITDA	951	1,164	1,644	2,570	4,291	3,265	4,641	5,807
Margin (%)	17.6	18.6	19.4	25.9	34.5	21.2	25.1	26.1
Depreciation	143	157	233	269	291	348	472	568
EBIT	809	1,008	1,410	2,301	4,001	2,918	4,169	5,239
Int. and Finance Charges	81	81	148	103	63	38	23	0
Other Income	11	32	39	70	70	142	158	190
PBT bef. EO Exp.	739	958	1,302	2,269	4,007	3,021	4,304	5,428
EO Items	0	0	0	328	0	0	0	0
PBT after EO Exp.	739	958	1,302	2,597	4,007	3,021	4,304	5,428
Total Tax	236	315	464	444	1,054	772	1,083	1,366
Tax Rate (%)	31.9	32.9	35.7	17.1	26.3	25.6	25.2	25.2
Reported PAT	504	643	837	2,153	2,953	2,249	3,221	4,062
Adjusted PAT	504	643	837	1,881	2,953	2,249	3,221	4,062
Change (%)	1.0	27.6	30.3	124.5	57.0	-23.9	43.2	26.1
Margin (%)	9.3	10.3	9.9	18.9	23.8	14.6	17.4	18.3
Standalana Balanca Shaat								(IND)
Standalone - Balance Sheet		514.0		=	51/24	51/22	51/205	(INR m)
Y/E March	FY17	FY18	FY19	FY20	FY21	FY22	FY23E	FY24E
Equity Share Capital	102	102	102	102	102	102	102	102
Total Reserves	2,354	2,869	3,548	5,264	7,822	9,796	12,211	15,258
Net Worth	2,456	2,972	3,650	5,366	7,924	9,898	12,314	15,360
Total Loans	1,201	1,813	1,653	866	216	227	0	0
Deferred Tax Liabilities	327	405	507	404	414	472	472	472
Capital Employed	3,984	5,189	5,810	6,636	8,554	10,598	12,786	15,833
Gross Block	2,329	3,846	4,280	4,971	5,315	7,377	9,877	10,877
Less: Accum. Deprn.	129	295	515	736	1,026	1,374	1,846	2,414
Net Fixed Assets	2,201	3,552	3,764	4,235	4,288	6,003	8,030	8,462
Capital WIP	348	184	432	449	1,376	1,426	1,426	1,426
Total Investments	14	14	14	0	302	0	0	0
Curr. Assets, Loans&Adv.	2,559	2,621	3,275	3,150	5,486	6,283	7,068	10,430
Inventory	1,114	852	1,057	837	1,219	1,645	1,974	2,369
Account Receivables	973	1,238	1,526	1,642	2,280	2,767	3,321	3,985
Cash and Bank Balance	30	32	202	323	1,260	626	278	2,283
Loans and Advances	442	499	490	349	727	1,245	1,494	1,793
Curr. Liability & Prov.	1,139	1,182	1,676	1,198	2,899	3,116	3,739	4,486
Account Payables	886	848	1,304	748	1,790	2,285	2,742	3,290
Other Current Liabilities	213	250	264	354	1,002	730	876	1,052
Provisions	41	84	107	97	107	101	121	145
Net Current Assets	1,421	1,439	1,599	1,952	2,587	3,168	3,329	5,944
Appl. of Funds	3,984	5,189	5,810	6,635	8,554	10,597	12,786	15,833

Financials and valuations

Ratios								
Y/E March	FY17	FY18	FY19	FY20	FY21	FY22	FY23E	FY24E
Basic (INR)								
EPS	9.9	12.6	16.4	36.9	57.9	44.0	63.0	79.5
EPS Growth (%)	1.0	27.6	30.3	124.5	57.0	-24.0	43.2	26.1
Cash EPS	12.7	15.7	21.0	42.1	63.6	50.8	72.3	90.6
BV/Share	48.1	58.2	71.5	105.2	155.3	193.7	241.0	300.6
DPS	0.0	2.4	3.4	8.7	16.0	10.0	15.8	19.9
Payout (%)	0.0	19.1	20.6	20.6	27.7	22.7	25.0	25.0
Valuation (x)								
P/E	282	221	170	76	48	63	44	35
Cash P/E	220	178	133	66	44	55	39	31
P/BV	58	48	39	26	18	14	12	9
EV/Sales	26	23	17	14	11	9	8	6
EV/EBITDA	151	124	87	56	33	43	31	24
Dividend Yield (%)	0	0	0	0	1	0	1	1
FCF per share	0	-7	15	22	41	-8	14	59
Return Ratios (%)								
RoE	23	24	25	42	44	25	29	29
RoCE	15	15	17	32	40	24	28	28
RoIC	16	16	18	35	51	31	32	34
Working Capital Ratios								
Fixed Asset Turnover (x)	2.7	2.2	2.3	2.5	2.9	3.0	2.6	2.7
Asset Turnover (x)	1.4	1.2	1.5	1.5	1.5	1.5	1.4	1.4
Inventory (Days)	75	50	46	31	36	39	39	39
Debtor (Days)	66	72	66	60	67	65	65	65
Creditor (Days)	60	50	56	27	53	54	54	54
Leverage Ratio (x)								
Current Ratio	2.2	2.2	2.0	2.6	1.9	2.0	1.9	2.3
Interest Cover Ratio	10.0	12.4	9.5	22.4	63.2	76.2	183.4	NA
Net Debt/Equity	0.5	0.6	0.4	0.1	-0.1	0.0	0.0	-0.1

Standalone - Cash Flow Statement								(INR m)
Y/E March	FY17	FY18	FY19	FY20	FY21	FY22	FY23E	FY24E
OP/(Loss) before Tax	739	958	1,302	2,597	4,007	3,021	4,304	5,428
Depreciation	129	154	233	269	291	348	472	568
Interest Expenses	81	81	148	103	63	38	23	0
Others	-11	-6	51	-308	1	-31	0	0
Direct Taxes Paid	-198	-198	-356	-581	-1,012	-744	-1,083	-1,366
(Inc)/Dec in WC	-105	26	64	-193	290	-585	-508	-610
CF from Operations	635	1,016	1,442	1,886	3,640	2,047	3,208	4,020
(Inc)/Dec in FA	-645	-1,350	-689	-771	-1,561	-2,462	-2,500	-1,000
Free Cash Flow	-10	-334	753	1,115	2,079	-415	708	3,020
Change in Investments	-17	16	0	343	-587	369	0	0
Others	26	-6	21	22	21	36	0	0
CF from Investments	-636	-1,340	-668	-407	-2,127	-2,057	-2,500	-1,000
Issue of Shares	0	0	0	0	4	7	0	0
Inc/(Dec) in Debt	39	547	-268	-797	-381	-228	-227	0
Interest Paid	-78	-83	-150	-107	-68	-40	-23	0
Dividend Paid	0	-123	-172	-443	-408	-306	-805	-1,016
Others	23	-16	-13	-13	-11	-6	0	0
CF from Fin. Activity	-16	325	-603	-1,360	-864	-573	-1,055	-1,016
Inc/Dec of Cash	-17	1	171	119	649	-583	-348	2,005
Opening Balance	39	22	22	193	312	961	379	31
Closing Balance	22	22	193	313	962	379	31	2,036

Explanation of Investment Rating	
Investment Rating	Expected return (over 12-month)
BUY	>=15%
SELL	< - 10%
NEUTRAL	< - 10 % to 15%
UNDER REVIEW	Rating may undergo a change
NOT RATED	We have forward looking estimates for the stock but we refrain from assigning recommendation

*In case the recommendation given by the Research Analyst is inconsistent with the investment rating legend for a continuous period of 30 days, the Research Analyst shall within following 30 days take appropriate measures to make the recommendation consistent with the investment rating legend.

Disclosures

The following Disclosures are being made in compliance with the SEBI Research Analyst Regulations 2014 (herein after referred to as the Regulations).

Motilal Oswal Financial Services Ltd. (MOFSL) is a SEBI Registered Research Analyst having registration no. INH000000412. MOFSL, the Research Entity (RE) as defined in the Regulations, is engaged in the business of providing Stock broking services, Investment Advisory Services, Depository participant services & distribution of various financial products. MOFSL is a subsidiary company of Passionate Investment Management Pvt. Ltd.. (PIMPL). MOFSL is a listed public company, the details in respect of which are available on www.motilaloswal.com. MOFSL (erstwhile Motilal Oswal Securities Limited - MOSL) is registered with the Securities & Exchange Board of India (SEBI) and is a registered Trading Member with National Stock Exchange of India Ltd. (NSE) and Bombay Stock Exchange Limited (BSE), Multi Commodity Exchange of India Limited (MCX) and National Commodity & Derivatives Exchange Limited (NCDEX) for its stock broking activities & is Depository participant with Central Depository Services Limited (CDSL) National Securities Depository Limited (NSDL),NERL, COMRIS and CCRL and is member of Association of Mutual Funds of India (AMFI) for distribution of financial products and Insurance Regulatory & Development Authority of India (IRDA) as Corporate Agent for insurance products. Details of associate entities of Motilal Oswal Financial Services Limited are available on the website at http://onlinereports.motilaloswal.com/Dormant/documents/List%20of%20Associate%20companies.pdf

MOFSL and its associate company(ies), their directors and Research Analyst and their relatives may; (a) from time to time, have a long or short position in, act as principal in, and buy or sell the securities or derivatives thereof of companies mentioned herein. (b) be engaged in any other transaction involving such securities and earn brokerage or other compensation or act as a market maker in the financial instruments of the company(ies) discussed herein or act as an advisor or lender/borrower to such company(ies) or may have any other potential conflict of interests with respect to any recommendation and other related information and opinions; however the same shall have no bearing whatsoever on the specific recommendations made by the analyst(s), as the recommendations made by the analyst(s) are completely independent of the views of the associates of MOFSL even though there might exist an inherent conflict of interest in some of the stocks mentioned in the research report

MOFSL and / or its affiliates do and seek to do business including investment banking with companies covered in its research reports. As a result, the recipients of this report should be aware that MOFSL may have a potential conflict of interest that may affect the objectivity of this report. Compensation of Research Analysts is not based on any specific merchant banking, investment banking or brokerage service transactions. Details of pending Enquiry Proceedings of Motilal Oswal Financial Services Limited are available on the website at laxy.motilaloswal.com/ResearchAnalyst/PublishViewLitigation.aspx

A graph of daily closing prices of securities is available at <u>www.nseindia.com</u>, <u>www.bseindia.com</u>. Research Analyst views on Subject Company may vary based on Fundamental research and Technical Research. Proprietary trading desk of MOFSL or its associates maintains arm's length distance with Research Team as all the activities are segregated from MOFSL research activity and therefore it can have an independent view with regards to Subject Company for which Research Team have expressed their views.

Regional Disclosures (outside India)

This report is not directed or intended for distribution to or use by any person or entity resident in a state, country or any jurisdiction, where such distribution, publication, availability or use would be contrary to law, regulation or which would subject MOFSL & its group companies to registration or licensing requirements within such jurisdictions.

For Hong Kong:

This report is distributed in Hong Kong by Motilal Oswal capital Markets (Hong Kong) Private Limited, a licensed corporation (CE AYY-301) licensed and regulated by the Hong Kong Securities and Futures Commission (SFC) pursuant to the Securities and Futures Ordinance (Chapter 571 of the Laws of Hong Kong) "SFO". As per SEBI (Research Analyst Regulations) 2014 Motilal Oswal Securities (SEBI Reg No. INH000000412) has an agreement with Motilal Oswal capital Markets (Hong Kong) Private Limited for distribution of research report in Hong Kong. This report is intended for distribution only to "Professional Investors" as defined in Part I of Schedule 1 to SFO. Any investment or investment activity to which this document relates is only available to professional investor and will be engaged only with professional investors." Nothing here is an offer or solicitation of these securities, products and services in any jurisdiction where their offer or sale is not qualified or exempt from registration. The Indian Analyst(s) who compile this report is/are not located in Hong Kong & are not conducting Research Analysis in Hong Kong.

For U.S.

Motilal Oswal Financial Services Limited (MOFSL) is not a registered broker - dealer under the U.S. Securities Exchange Act of 1934, as amended (the"1934 act") and under applicable state laws in the United States. In addition MOFSL is not a registered investment adviser under the U.S. Investment Advisers Act of 1940, as amended (the "Advisers Act" and together with the 1934 Act, the "Acts), and under applicable state laws in the United States. Accordingly, in the absence of specific exemption under the Acts, any brokerage and investment services provided by MOFSL, including the products and services described herein are not available to or intended for U.S. persons. This report is intended for distribution only to "Major Institutional Investors" as defined by Rule 15a-6(b)(4) of the Exchange Act and interpretations thereof by SEC (henceforth referred to as "major institutional investors"). This document must not be acted on or relied on by persons who are not major institutional investors. Any investment or investment activity to which this document relates is only available to major institutional investors and will be engaged in only with major institutional investors. In reliance on the exemption from registration provided by Rule 15a-6 of the U.S. Securities Exchange Act of 1934, as amended (the "Exchange Act") and interpretations thereof by the U.S. Securities and Exchange Commission ("SEC") in order to conduct business with Institutional Investors based in the U.S., MOFSL has entered into a chaperoning agreement with a U.S. registered broker-dealer, Motilal Oswal Securities International Private Limited. ("MOSIPL"). Any business interaction pursuant to this report will have to be executed within the provisions of this chaperoning agreement.

The Research Analysts contributing to the report may not be registered /qualified as research analyst with FINRA. Such research analyst may not be associated persons of the U.S. registered broker-dealer, MOSIPL, and therefore, may not be subject to NASD rule 2711 and NYSE Rule 472 restrictions on communication with a subject company, public appearances and trading securities held by a research analyst account.

For Singapore

In Singapore, this report is being distributed by Motilal Oswal Capital Markets Singapore Pte Ltd ("MOCMSPL") (Co.Reg. NO. 201129401Z) which is a holder of a capital markets services license and an exempt financial adviser in Singapore As per the approved agreement under Paragraph 9 of Third Schedule of Securities and Futures Act (CAP 289) and Paragraph 11 of First Schedule of Financial Advisors Act (CAP 110) provided to MOCMSPL by Monetary Authority of Singapore. Persons in Singapore should contact MOCMSPL in respect of any matter arising from, or in connection with this report/publication/communication. This report is distributed solely to persons who qualify as "Institutional Investors", of which some of whom may consist of "accredited" institutional investors as defined in section 4A(1) of the Securities and Futures Act, Chapter 289 of Singapore ("the SFA"). Accordingly, if a Singapore person is not or ceases to be such an institutional investor, such Singapore Person must immediately discontinue any use of this Report and inform MOCMSPL.

Specific Disclosures

- MOFSL, Research Analyst and/or his relatives does not have financial interest in the subject company, as they do not have equity holdings in the subject company.
- MOFSL, Research Analyst and/or his relatives do not have actual/beneficial ownership of 1% or more securities in the subject company
- MOFSL, Research Analyst and/or his relatives have not received compensation/other benefits from the subject company in the past 12 months MOFSL, Research Analyst and/or his relatives do not have material conflict of interest in the subject company at the time of publication of research report
- Research Analyst has not served as director/officer/employee in the subject company MOFSL has not acted as a manager or co-manager of public offering of securities of the subject company in past 12 months 6
- MOFSL has not received compensation for investment banking/merchant banking/brokerage services from the subject company in the past 12 months
- 8 MOFSL has not received compensation for other than investment banking/merchant banking/brokerage services from the subject company in the past 12 months
- MOFSL has not received any compensation or other benefits from third party in connection with the research report
- 10 MOFSL has not engaged in market making activity for the subject company

The associates of MOFSL may have:

- financial interest in the subject company
- actual/beneficial ownership of 1% or more securities in the subject company
- received compensation/other benefits from the subject company in the past 12 months
- other potential conflict of interests with respect to any recommendation and other related information and opinions.; however the same shall have no bearing whatsoever on the
 specific recommendations made by the analyst(s), as the recommendations made by the analyst(s) are completely independent of the views of the associates of MOFSL even
 though there might exist an inherent conflict of interest in some of the stocks mentioned in the research report.
- acted as a manager or co-manager of public offering of securities of the subject company in past 12 months
- be engaged in any other transaction involving such securities and earn brokerage or other compensation or act as a market maker in the financial instruments of the company(ies) discussed herein or act as an advisor or lender/borrower to such company(ies)
- received compensation from the subject company in the past 12 months for investment banking / merchant banking / brokerage services or from other than said services.

The associates of MOFSL has not received any compensation or other benefits from third party in connection with the research report

Above disclosures include beneficial holdings lying in demat account of MOFSL which are opened for proprietary investments only. While calculating beneficial holdings, It does not consider demat accounts which are opened in name of MOFSL for other purposes (i.e. holding client securities, collaterals, error trades etc.). MOFSL also earns DP income from clients which are not considered in above disclosures.

Analyst Certification

The views expressed in this research report accurately reflect the personal views of the analyst(s) about the subject securities or issues, and no part of the compensation of the research analyst(s) was, is, or will be directly or indirectly related to the specific recommendations and views expressed by research analyst(s) in this report.

Terms & Conditions:

This report has been prepared by MOFSL and is meant for sole use by the recipient and not for circulation. The report and information contained herein is strictly confidential and may not be altered in any way, transmitted to, copied or distributed, in part or in whole, to any other person or to the media or reproduced in any form, without prior written consent of MOFSL. The report is based on the facts, figures and information that are considered true, correct, reliable and accurate. The intent of this report is not recommendatory in nature. The information is obtained from publicly available media or other sources believed to be reliable. Such information has not been independently verified and no guaranty, representation of warranty, express or implied, is made as to its accuracy, completeness or correctness. All such information and opinions are subject to change without notice. The report is prepared solely for informational purpose and does not constitute an offer document or solicitation of offer to buy or sell or subscribe for securities or other financial instruments for the clients. Though disseminated to all the customers simultaneously, not all customers may receive this report at the same time. MOFSL will not treat recipients as customers by virtue of their receiving this report.

Disclaimer:

The report and information contained herein is strictly confidential and meant solely for the selected recipient and may not be altered in any way, transmitted to, copied or distributed, in part or in whole, to any other person or to the media or reproduced in any form, without prior written consent. This report and information herein is solely for informational purpose and may not be used or considered as an offer document or solicitation of offer to buy or sell or subscribe for securities or other financial instruments. Nothing in this report constitutes investment, legal, accounting and tax advice or a representation that any investment or strategy is suitable or appropriate to your specific circumstances. The securities discussed and opinions expressed in this report may not be suitable for all investors, who must make their own investment decisions, based on their own investment objectives, financial positions and needs of specific recipient. This may not be taken in substitution for the exercise of independent judgment by any recipient. Each recipient of this document should make such investigations as it deems necessary to arrive at an independent evaluation of an investment in the securities of companies referred to in this document (including the merits and risks involved), and should consult its own advisors to determine the merits and risks of such an investment. The investment discussed or views expressed may not be suitable for all investors. Certain transactions -including those involving futures, options, another derivative products as well as non-investment grade securities - involve substantial risk and are not suitable for all investors. No representation or warranty, express or implied, is made as to the accuracy, completeness or fairness of the information and opinions contained in this document. The Disclosures of Interest Statement incorporated in this document is provided solely to enhance the transparency and should not be treated as endorsement of the views expressed in the report. This information is subject to change without any prior notice. The Company reserves the right to make modifications and alternations to this statement as may be required from time to time without any prior approval. MOFSL, its associates, their directors and the employees may from time to time, effect or have effected an own account transaction in, or deal as principal or agent in or for the securities mentioned in this document. They may perform or seek to perform investment banking or other services for, or solicit investment banking or other business from, any company referred to in this report. Each of these entities functions as a separate, distinct and independent of each other. The recipient should take this into account before interpreting the document. This report has been prepared on the basis of information that is already available in publicly accessible media or developed through analysis of MOFSL. The views expressed are those of the analyst, and the Company may or may not subscribe to all the views expressed therein. This document is being supplied to you solely for your information and may not be reproduced, redistributed or passed on, directly or indirectly, to any other person or published, copied, in whole or in part, for any purpose. This report is not directed or intended for distribution to, or use by, any person or entity who is a citizen or resident of or located in any locality, state, country or other jurisdiction, where such distribution, publication, availability or use would be contrary to law, regulation or which would subject MOFSL to any registration or licensing requirement within such jurisdiction. The securities described herein may or may not be eligible for sale in all jurisdictions or to certain category of investors. Persons in whose possession this document may come are required to inform themselves of and to observe such restriction. Neither the Firm, not its directors, employees, agents or representatives shall be liable for any damages whether direct or indirect, incidental, special or consequential including lost revenue or lost profits that may arise from or in connection with the use of the information. The person accessing this information specifically agrees to exempt MOFSL or any of its affiliates or employees from, any and all responsibility/liability arising from such misuse and agrees not to hold MOFSL or any of its affiliates or employees responsible for any such misuse and further agrees to hold MOFSL or any of its affiliates or employees free and harmless from all losses, costs, damages, expenses that may be suffered by the person accessing this information due to any errors and delays.

Registered Office Address: Motilal Oswal Tower, Rahimtullah Sayani Road, Opposite Parel ST Depot, Prabhadevi, Mumbai-400025; Tel No.: 022 71934200/ 022-71934263; Website www.motilaloswal.com.CIN no.: L67190MH2005PLC153397.Correspondence Office Address: Palm Spring Centre, 2nd Floor, Palm Court Complex, New Link Road, Malad(West), Mumbai-400 064. Tel No: 022 7188 1000.

Registration Nos.: Motilal Oswal Financial Services Limited (MOFSL)*: INZ000158836(BSE/NSE/MCX/NCDEX); CDSL and NSDL: IN-DP-16-2015; Research Analyst: INH000000412. AMFI: ARN - 146822; Investment Adviser: INA000007100; Insurance Corporate Agent: CA0579;PMS:INP000006712. Motilal Oswal Asset Management Company Ltd. (MOAMC): PMS (Registration No.: INP00000670); PMS and Mutual Funds are offered through MOAMC which is group company of MOFSL. Motilal Oswal Wealth Management Ltd. (MOWNL): PMS (Registration No.: INP000004409) is offered through MOWML, which is a group company of MOFSL. Motilal Oswal Financial Services Limited is a distributor of Mutual Funds, PMS, Fixed Deposit, Bond, NCDs,Insurance Products and IPOs.Real Estate is offered through Motilal Oswal Real Estate Investment Advisors II Pvt. Ltd. which is a group company of MOFSL. Private Equity is offered through Motilal Oswal Private Equity Investment Advisors Pvt. Ltd which is a group company of MOFSL. Private Equity is offered through Motilal Oswal Private Equity Investment Advisors Pvt. Ltd which is a group company of MOFSL. Private Equits is no assurance or guarantee of the returns. Investment in securities market is subject to market risk, read all the related documents carefully before investing. Details of Compliance Officer: Name: Neeraj Agarwal, Email ID: na@motilaloswal.com, Contact No.:022-71881085.

* MOSL has been amalgamated with Motilal Oswal Financial Services Limited (MOFSL) w.e.f August 21, 2018 pursuant to order dated July 30, 2018 issued by Hon'ble National Company Law Tribunal, Mumbai Bench.