

## Shilpa Medicare

 BSE SENSEX
 S&P CNX

 36,387
 10,907

CMP: INR400

TP: INR620(+55%)

Buy

# Innovating for affordable healthcare

#### **Stock Info**

Bloomberg	SLPA IN
Equity Shares (m)	80
52-Week Range (INR)	32.6 / 0.5
1, 6, 12 Rel. Per (%)	605 / 358
M.Cap. (INR b)	5/10/-34
Avg Val, INRm	20
Free float (%)	46.2

### Financials Snapshot (INR b)

Y/E Mar	FY19E	FY20E	FY21E
Net Sales	8.2	10.3	12.2
EBITDA	2.0	2.5	3.3
PAT	1.5	2.0	2.2
EPS (INR)	18.7	25.4	26.9
Gr. (%)	45.8	35.7	6.0
BV/Sh (INR)	153.5	177.1	202.2
RoE (%)	12.8	15.1	14.0
RoCE (%)	10.5	12.6	11.9
P/E (x)	21.4	15.7	14.9
P/BV (x)	2.6	2.3	2.0

### Shareholding pattern (%)

As On	Sep-18	Jun-18	Sep-17
Promoter	53.8	53.8	54.7
DII	13.2	13.1	13.2
FII	19.0	19.0	18.9
Others	14.0	14.2	13.2

FII Includes depository receipts

### Stock Performance (1-year)



### **G-Gleevec to boost profitability**

### US generics the key growth driver for SLPA over medium term

- Shilpa Medicare (SLPA) has received the USFDA's final approval for Imatinib Mesylate (g-Gleevec) used in Leukemia in the form of tablets (100mg and 400mg). g-Gleevec (Imatinib Mesylate) is expected to open business opportunity of USD10-12m for SLPA in the US generics segment.
- With four ANDA approvals (3-final and 1-tentative) in place, SLPA's ANDA pipeline is strong with 34 ANDAs pending for approval. This implies strong growth for SLPA over the next 2-3 years.
- We expect SLPA to deliver revenue CAGR of 16% and earnings CAGR of 28% for FY18-21.
- We remain positive on SLPA on the back of strong growth in earnings led by forward integration to formulations and increased business from the regulated markets. We continue to value SLPA at 23x 12M forward earnings and arrive at a price target of INR620. Re-iterate BUY.
- g-Gleevec to drive revenues; improve operating leverage: SLPA has received the USFDA's final approval for Imatinib Mesylate (g-Gleevec) used in Leukemia in the form of tablets (100mg and 400mg). Besides having para-IV filing for g-Gleevec, SLPA had a settlement in place with the innovator, with respect to litigation on the generic version of Gleevec since FY17. Also, SLPA has regulatory compliance in place with respect to its formulation and API facility. Thus, final approval was the last key milestone for g-Gleevec. The drug has a market size of USD885m (IQVIA MAT Q2 2018) with six other generic approvals, of which two approvals came in the last six months. Based on the competitive scenario, we expect SLPA to garner sales of USD10-12m from this product on annualized basis. This would also enhance operating leverage thereby improving profitability of SLPA in the US generics business.
- Robust outlook on the US business: For FY18, US sales stood at ~INR1.4b (USD20m; 19% of total sales), which came in largely from only two products (Capecitabine and Azacitidine). Thus, on FY18 base business of USD19m, g-Gleevec would contribute meaningfully in the US generic segment. Currently, SLPA has four ANDA approvals (including g-Gleevec) and a healthy pipeline of 34 products pending for approval. We expect US sales to reach INR3.2b in FY20 (32% of sales) on the back of new launches and better traction in approved molecules.
- Good compliance record; minimal regulatory risk over near term: SLPA's API facility located at Raichur received EIR for inspection, which was carried out in Jan'18. The formulations facility at Jadcherla received EIR in Mar'18 for inspection carried out in Dec'17. Till date, SLPA's formulation and API facilities have been inspected thrice by the USFDA and have been complied within stipulated period of time. Thus, we expect minimal regulatory risk over the near term.

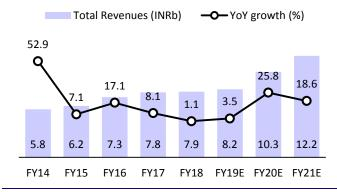
Tushar Manudhane - Research Analyst (Tushar.Manudhane@MotilalOswal.com); +91 022 6129 1536

 $Motilal\ Oswal$  Shilpa Medicare

■ Valuation and view: We continue to value SLPA at a P/E multiple of 23x, a 15% premium to industry average. We have factored in the strong growth in earnings due to forward integration in formulations and increased business from regulated markets. We expect SLPA to deliver revenue CAGR of 16% and earnings CAGR of 28% for FY18-21. Accordingly, we arrive at a price target of INR620, based on 23x 12M forward earnings and re-iterate BUY on the stock.

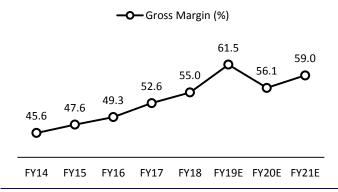
### **Story in Charts**

Exhibit 1: SLPA to see revenue CAGR of 16% for FY18-21



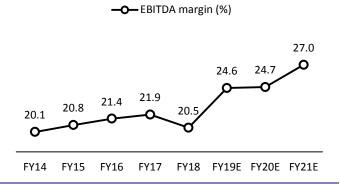
Source: MOSL, Company

Exhibit 2: Higher US formulation sales to improve GM



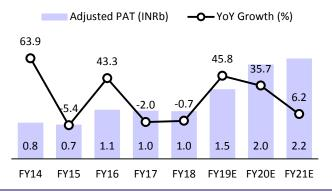
Source: MOSL, Company

**Exhibit 3: EBITDA margins expected to improve** 



Source: MOSL, Company

Exhibit 4: Earnings to grow at 28% CAGR for FY18-21



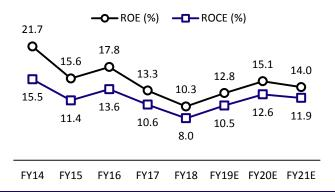
Source: MOSL, Company

Exhibit 5: US sales to grow on back of new approvals



Source: MOSL, Company

**Exhibit 6: Gradual improvement in ROE and ROCE** 



Source: MOSL, Company

### **Financials & Valuations**

Consolidated Income Statement								(INR m)
Y/E March	FY14	FY15	FY16	FY17	FY18	FY19E	FY20E	FY21E
Total income from Operations	5,785	6,195	7,251	7,838	7,925	8,202	10,317	12,237
EBITDA	1,160	1,286	1,554	1,713	1,622	2,018	2,548	3,304
Margin (%)	20.1	20.8	21.4	21.9	20.5	24.6	24.7	27.0
Depreciation	232	214	286	306	372	434	513	587
EBIT	928	1,072	1,267	1,406	1,250	1,584	2,035	2,717
Int. and Finance Charges	35	41	69	31	27	18	17	17
Other Income	91	48	46	197	217	221	261	171
PBT before EO Exp.	984	1,080	1,245	1,511	1,368	1,997	2,710	2,871
EO items	-29	-1	-24	-45	0	338	0	0
PBT after EO Exp.	955	1,078	1,221	1,465	1,368	2,334	2,710	2,871
Current Tax	153	233	255	292	274	581	675	715
Deffered Tax	50	119	-21	141	65	0	0	0
Tax Rate (%)	21	33	19	29	25	29	25	25
LesS: Minority interest	-5	-11	-51	29	0	0	0	0
Reported PAT	757	737	1,038	1,004	1,029	1,753	2,035	2,156
Adjusted PAT	780	738	1,057	1,036	1,029	1,500	2,035	2,156
Change (%)	63.9	-5.4	43.3	-2.0	-0.7	45.8	35.7	6
Margin (%)	13.1	11.9	14.3	12.8	13.0	21.4	19.7	17.6
Consolidated Balance Sheet								(INR m)
Y/E March	FY14	FY15	FY16	FY17	FY18	FY19E	FY20E	FY21E
Equity Share Capital	74	77	77	80	82	82	82	82
Total Reserves	3,891	5,392	6,316	9,082	10,769	12,428	14,355	16,396
Net Worth	3,964	5,469	6,393	9,162	10,850	12,510	14,436	16,477
Minority Interest	100	144	23	-24	-52	-52	-52	-52
Deferred Tax Liabilities	259	378	510	618	918	918	918	918
Total Loans	989	1,631	821	2,395	1,712	1,612	1,612	1,612
Capital Employed	5,313	7,622	7,747	12,151	13,428	14,987	16,914	18,955
Net Fixed Assets	2,814	2,984	3,828	4,327	6,324	6,689	7,676	8,589
Goodwill on Consolidation	131	177	89	98	369	369	369	369
Capital WIP	1,110	2,216	916	897	748	748	748	748
Total Investments	105	657	1,361	3,240	2,326	2,326	2,326	2,326
Curr. Assets, Loans & Adv	2,618	3,012	3,099	5,166	5,550	6,647	8,222	9,691
Inventory	1,233	1,308	1,342	1,898	1,887	1,854	2,329	2,679
Account Receivables	680	814	1,254	1,709	2,203	2,283	2,872	3,406
Cash and Bank Balances	92	184	109	965	739	1,535	1,713	1,859
Loans and Adances	599	666	206	257	89	92	115	137
Other Current Assets	16	40	187	337	632	883		
Curr. Liability and Prov.	1,465	1,423		1,607			1,192	1,610
			1,562		1,888	1,792	2,427	2,768
Account Payables Other Current Liabilities	930	755	1,007	1,112	1,105	980	1,406	1,558
Other Current Liabilities	382	493	365	286	537	556	700	830
Provisions	153	175	190	209	246	255	321	380
Net Current Assets	1,153	1,588	1,537	3,559	3,662	4,856	5,795	6,922
Deferred tax Assets	0 E 212	7.622	14	12 151	12.429	14.097	16.013	19.054
Appl.of Funds	5,313	7,622	7,747	12,151	13,428	14,987	16,913	18,954

### **Financials & Valuations**

Ratios								
Y/E March	FY14	FY15	FY16	FY17	FY18	FY19E	FY20E	FY21E
(INR)					0			
EPS	9.7	9.2	13.2	12.9	12.8	18.7	25.4	26.9
Cash EPS	13.8	12.3	17.4	16.8	17.2	23.7	31.3	33.7
BV/ Share	53.9	70.9	82.9	114.4	133.1	153.5	177.1	202.2
DPS	0.5	0.5	0.6	0.6	0.6	1.0	1.1	1.2
Payout (%)	5.4	6.0	4.5	4.3	4.4	5.1	4.4	4.4
Valuation (x)								
P/E	41.1	43.4	30.3	30.9	31.2	21.4	15.7	14.9
Cash P/E	29.1	32.4	23.0	23.9	23.3	16.9	12.8	11.9
P/BV	7.4	5.6	4.8	3.5	3.0	2.6	2.3	2.0
EV/Sales	5.3	5.3	4.4	4.3	4.3	4.0	3.2	2.7
EV/ EBITDA	26.3	25.3	20.5	19.7	20.9	16.4	12.9	9.9
Dividend Yield (%)	0.1	0.1	0.1	0.1	0.1	0.2	0.3	0.3
FCF per Share	-4.7	-9.1	-2.9	-8.6	-15.2	12.1	3.5	3.2
Return Ratios (%)								
ROE	21.7	15.6	17.8	13.3	10.3	12.8	15.1	14.0
ROCE	15.5	11.4	13.6	10.6	8.0	10.5	12.6	11.9
Working Capital Ratios	0.0	0.0	0.0	0.0	0.0	0.0	0.0	0.0
Inventory (Days)	78	94	85	97	110	110	98	102
Debtor (Days)	35	44	52	69	90	100	91	94
Creditor (Days)	57	63	56	63	64	62	56	61
Leverage Ratios (x)								
Current Ratio	1.7	2.5	2.5	5.1	4.0	4.9	4.3	4.4
Interest Coverage Ratio	26.3	26.5	18.5	44.9	47.0	88.8	117.1	156.3
Debt/Equity	0.3	0.3	0.2	0.3	0.2	0.2	0.1	0.1
Cash Flow Statement								(INR m)
Y/E March	FY14	FY15	FY16	FY17	FY18	FY19E	FY20E	FY21E
OP/(Loss) before Tax	955	1,078	1,221	1,465	1,368	2,334	2,710	2,871
Depreciation	232	214	286	306	372	434	513	587
(Interest received)	-14	-17	-5	0	0	0	0	0
Direct Tax Paid	-216	-254	-316	-292	-274	-581	-675	-715
(Inc)/ Dec in WC	-234	-401	74	-1,357	-247	-398	-762	-981
CF from Operations	723	621	1,261	123	1,219	1,789	1,787	1,762
Others	-22	67	68	0	0	0	0	0
CF from Operating incl EO	701	688	1,329	123	1,219	1,789	1,787	1,762
(Inc)/ Dec in FA	-1,086	-1,428	-1,568	-822	-2,461	-800	-1,500	-1,500
Free Cash Flow	-386	-740	-239	-699	-1,242	990	287	262
(Pur)/ Sale of Investments	429	-550	149	-1,581	1,133	0	0	0
Others	168	26	5	0	612	0	0	0
CF from Investments	-489	-1,951	-1,414	-2,403	-717	-800	-1,500	-1,500
Issue of Shares	0	814	0	1,720	0	0	0	0
Inc / (Dec) in debt	-213	586	197	1,537	-674	-100	0	0
Dividend Paid	-37	-45	-106	-54	-55	-94	-109	-115
Interest paid	0	-37	-54	0	0	0	0	0
Others	-33	44	4	-3	0	0	0	0
CF from financial activity	-283	1,362	41	3,200	-729	-194	-109	-115
Inc / (Dec) in Cash	-72	99	-44	921	-226	796	178	147
Opening Balance	169	92	184	159	965	739	1,535	1,713
Closing Balance	92	184	159	1,080	739	1,535	1,713	1,860
· <del></del>								

### NOTES

Explanation of Investment Rating				
Investment Rating	Expected return (over 12-month)			
BUY	>=15%			
SELL	< - 10%			
NEUTRAL	< - 10 % to 15%			
UNDER REVIEW	Rating may undergo a change			
NOT RATED	We have forward looking estimates for the stock but we refrain from assigning recommendation			

\*In case the recommendation given by the Research Analyst becomes inconsistent with the investment rating legend, the Research Analyst shall within 28 days of the inconsistency, take appropriate measures to make the recommendation consistent with the investment rating legend.

The following Disclosures are being made in compliance with the SEBI Research Analyst Regulations 2014 (herein after referred to as the Regulations).

Motilal Oswal Securities Ltd. (MOSL)\* is a SEBI Registered Research Analyst having registration no. INH000000412. MOSL, the Research Entity (RE) as defined in the Regulations, is engaged in the business of providing Stock broking services, Investment Advisory Services, Depository participant services & distribution of various financial products. MOSL is a subsidiary company of Motilal Oswal Financial Service Ltd. (MOFSL). MOFSL is a listed public company, the details in respect of which are available on www.motilaloswal.com. MOSL is registered with the Securities & Exchange Board of India (SEBI) and is a registered Trading Member with National Stock Exchange of India Ltd. (NSE) and Bombay Stock Exchange Limited (BSE), Multi Commodity Exchange of India (MCX) & National Commodity & Derivatives Exchange Ltd. (NCDEX) for its stock broking activities & is Depository participant with Central Depository Services Limited (CDSL) & National Securities Depository Limited (NSDL) and is member of Association of Mutual Funds of India (AMFI) for distribution of financial products. Details of associate entities of Motilal Oswal Securities Limited are available on the website at http://onlinereports.motilaloswal.com/Dormant/documents/List%20of%20Associate%20companies.pdf

MOSL and its associate company(ies), their directors and Research Analyst and their relatives may; (a) from time to time, have a long or short position in, act as principal in, and buy or sell the securities or derivatives thereof of companies mentioned herein. (b) be engaged in any other transaction involving such securities and earn brokerage or other compensation or act as a market maker in the financial instruments of the company(ies) discussed herein or act as an advisor or lender/borrower to such company(ies) or may have any other potential conflict of interests with respect to any recommendation and other related information and opinions; however the same shall have no bearing whatsoever on the specific recommendations made by the analyst(s), as the recommendations made by the analyst(s) are completely independent of the views of the associates of MOSL even though there might exist an inherent conflict of interest in some of the stocks mentioned in the research report

MOSL and / or its affiliates do and seek to do business including investment banking with companies covered in its research reports. As a result, the recipients of this report should be aware that MOSL may have a potential conflict of interest that may affect the objectivity of this report. Compensation of Research Analysts is not based on any specific merchant banking, investment banking or brokerage service transactions. Details of pending Enquiry Proceedings of Motilal Oswal Securities Limited are available on the website at https://galaxy.motilaloswal.com/ResearchAnalyst/PublishViewLitigation.aspx

A graph of daily closing prices of securities is available at www.nseindia.com, www.bseindia.com. Research Analyst views on Subject Company may vary based on Fundamental research and Technical Research. Proprietary trading desk of MOSL or its associates maintains arm's length distance with Research Team as all the activities are segregated from MOSL research activity and therefore it can have an independent view with regards to Subject Company for which Research Team have expressed their views.

### Regional Disclosures (outside India)

This report is not directed or intended for distribution to or use by any person or entity resident in a state, country or any jurisdiction, where such distribution, publication, availability or use would be contrary to law, regulation or which would subject MOSL & its group companies to registration or licensing requirements within such jurisdictions.

### For Hong Kong:

This report is distributed in Hong Kong by Motilal Oswal capital Markets (Hong Kong) Private Limited, a licensed corporation (CE AYY-301) licensed and regulated by the Hong Kong Securities and Futures Commission (SFC) pursuant to the Securities and Futures Ordinance (Chapter 571 of the Laws of Hong Kong) "SFO". As per SEBI (Research Analyst Regulations) 2014 Motilal Oswal Securities (SEBI Reg No. INH000000412) has an agreement with Motilal Oswal capital Markets (Hong Kong) Private Limited for distribution of research report in Hong Kong. This report is intended for distribution only to "Professional Investors" as defined in Part I of Schedule 1 to SFO. Any investment or investment activity to which this document relates is only available to professional investor and will be engaged only with professional investors." Nothing here is an offer or solicitation of these securities, products and services in any jurisdiction where their offer or sale is not qualified or exempt from registration. The Indian Analyst(s) who compile this report is/are not located in Hong Kong & are not conducting Research Analysis in Hong Kong.

### For U.S.

Motilal Oswal Securities Limited (MOSL) is not a registered broker - dealer under the U.S. Securities Exchange Act of 1934, as amended (the 1934 act") and under applicable state laws in the United States. In addition MOSL is not a registered investment adviser under the U.S. Investment Advisers Act of 1940, as amended (the "Advisers Act" and together with the 1934 Act, the "Acts), and under applicable state laws in the United States. Accordingly, in the absence of specific exemption under the Acts, any brokerage and investment services provided by MOSL, including the products and services described herein are not available to or intended for U.S. persons. This report is intended for distribution only to "Major Institutional Investors" as defined by Rule 15a-6(b)(4) of the Exchange Act and interpretations thereof by SEC (henceforth referred to as "major institutional investors"). This document must not be acted on or relied on by persons who are not major institutional investors. Any investment or investment activity to which this document relates is only available to major institutional investors and will be engaged in only with major institutional investors. In reliance on the exemption from registration provided by Rule 15a-6 of the U.S. Securities Exchange Act of 1934, as amended (the "Exchange Act") and interpretations thereof by the U.S. Securities and Exchange Commission ("SEC") in order to conduct business with Institutional Investors based in the U.S., MOSL has entered into a chaperoning agreement with a U.S. registered broker-dealer, Motilal Oswal Securities International Private Limited. ("MOSIPL"). Any business interaction pursuant to this report will have to be executed within the provisions of this chaperoning agreement.

The Research Analysts contributing to the report may not be registered /qualified as research analyst with FINRA. Such research analyst may not be associated persons of the U.S. registered broker-dealer, MOSIPL, and therefore, may not be subject to NASD rule 2711 and NYSE Rule 472 restrictions on communication with a subject company, public appearances and trading securities held by a research analyst account.

### For Singapore

In Singapore, this report is being distributed by Motilal Oswal Capital Markets Singapore Pte Ltd ("MOCMSPL") (Co.Reg. NO. 201129401Z) which is a holder of a capital markets services license and an exempt financial adviser in Singapore As per the approved agreement under Paragraph 9 of Third Schedule of Securities and Futures Act (CAP 289) and Paragraph 11 of First Schedule of Financial Advisors Act (CAP 110) provided to MOCMSPL by Monetary Authority of Singapore. Persons in Singapore should contact MOCMSPL in respect of any matter arising from, or in connection with this report/publication/communication. This report is distributed solely to persons who qualify as "Institutional Investors", of which some of whom may consist of "accredited" institutional investors as defined in section 4A(1) of the Securities and Futures Act, Chapter 289 of Singapore ("the SFA"). Accordingly, if a Singapore person is not or ceases to be such an institutional investor, such Singapore Person must immediately discontinue any use of this Report and inform MOCMSPL.

### Specific Disclosures

- MOSL, Research Analyst and/or his relatives does not have financial interest in the subject company, as they do not have equity holdings in the subject company.
- MOSL, Research Analyst and/or his relatives do not have actual/beneficial ownership of 1% or more securities in the subject company MOSL, Research Analyst and/or his relatives have not received compensation/other benefits from the subject company in the past 12 months
- MOSL, Research Analyst and/or his relatives do not have material conflict of interest in the subject company at the time of publication of research report
- Research Analyst has not served as director/officer/employee in the subject company
- MOSL has not acted as a manager or co-manager of public offering of securities of the subject company in past 12 months
- MOSL has not received compensation for investment banking/ merchant banking/brokerage services from the subject company in the past 12 months MOSL has not received compensation for other than investment banking/merchant banking/brokerage services from the subject company in the past 12 months
- MOSL has not received any compensation or other benefits from third party in connection with the research report 10 MOSL has not engaged in market making activity for the subject company

19 January 2019

The associates of MOSL may have:

- financial interest in the subject company
- actual/beneficial ownership of 1% or more securities in the subject company
- received compensation/other benefits from the subject company in the past 12 months
- other potential conflict of interests with respect to any recommendation and other related information and opinions.; however the same shall have no bearing whatsoever on the specific recommendations made by the analyst(s), as the recommendations made by the analyst(s) are completely independent of the views of the associates of MOSL even though there might exist an inherent conflict of interest in some of the stocks mentioned in the research report.
- acted as a manager or co-manager of public offering of securities of the subject company in past 12 months
- be engaged in any other transaction involving such securities and earn brokerage or other compensation or act as a market maker in the financial instruments of the company(ies) discussed herein or act as an advisor or lender/borrower to such company(ies)
- received compensation from the subject company in the past 12 months for investment banking / merchant banking / brokerage services or from other than said services.

The associates of MOSL has not received any compensation or other benefits from third party in connection with the research report

Above disclosures include beneficial holdings lying in demat account of MOSL which are opened for proprietary investments only. While calculating beneficial holdings, it does not consider demat accounts which are opened in name of MOSL for other purposes (i.e holding client securities, collaterals, error trades etc.). MOSL also earns DP income from clients which are not considered in above disclosures.

### **Analyst Certification**

The views expressed in this research report accurately reflect the personal views of the analyst(s) about the subject securities or issues, and no part of the compensation of the research analyst(s) was, is, or will be directly or indirectly related to the specific recommendations and views expressed by research analyst(s) in this report.

#### Terms & Conditions:

This report has been prepared by MOSL and is meant for sole use by the recipient and not for circulation. The report and information contained herein is strictly confidential and may not be altered in any way, transmitted to, copied or distributed, in part or in whole, to any other person or to the media or reproduced in any form, without prior written consent of MOSL. The report is based on the facts, figures and information that are considered true, correct, reliable and accurate. The intent of this report is not recommendatory in nature. The information is obtained from publicly available media or other sources believed to be reliable. Such information has not been independently verified and no guaranty, representation of warranty, express or implied, is made as to its accuracy, completeness or correctness. All such information and opinions are subject to change without notice. The report is prepared solely for informational purpose and does not constitute an offer document or solicitation of offer to buy or sell or subscribe for securities or other financial instruments for the clients. Though disseminated to all the customers simultaneously, not all customers may receive this report at the same time. MOSL will not treat recipients as customers by virtue of their receiving this report.

#### Disclaimer

The report and information contained herein is strictly confidential and meant solely for the selected recipient and may not be altered in any way, transmitted to, copied or distributed, in part or in whole, to any other person or to the media or reproduced in any form, without prior written consent. This report and information herein is solely for informational purpose and may not be used or considered as an offer document or solicitation of offer to buy or sell or subscribe for securities or other financial instruments. Nothing in this report constitutes investment, legal, accounting and tax advice or a representation that any investment or strategy is suitable or appropriate to your specific circumstances. The securities discussed and opinions expressed in this report may not be suitable for all investors, who must make their own investment decisions, based on their own investment objectives, financial positions and needs of specific recipient. This may not be taken in substitution for the exercise of independent judgment by any recipient. Each recipient of this document should make such investigations as it deems necessary to arrive at an independent evaluation of an investment in the securities of companies referred to in this document (including the merits and risks involved), and should consult its own advisors to determine the merits and risks of such an investment. The investment discussed or views expressed may not be suitable for all investors. Certain transactions -including those involving futures, options, another derivative products as well as non-investment grade securities - involve substantial risk and are not suitable for all investors. No representation or warranty, express or implied, is made as to the accuracy, completeness or fairness of the information and opinions contained in this document. The Disclosures of Interest Statement incorporated in this document is provided solely to enhance the transparency and should not be treated as endorsement of the views expressed in the report. This information is subject to change without any prior notice. The Company reserves the right to make modifications and alternations to this statement as may be required from time to time without any prior approval. MOSL, its associates, their directors and the employees may from time to time, effect or have effected an own account transaction in, or deal as principal or agent in or for the securities mentioned in this document. They may perform or seek to perform investment banking or other services for, or solicit investment banking or other business from, any company referred to in this report. Each of these entities functions as a separate, distinct and independent of each other. The recipient should take this into account before interpreting the document. This report has been prepared on the basis of information that is already available in publicly accessible media or developed through analysis of MOSL. The views expressed are those of the analyst, and the Company may or may not subscribe to all the views expressed therein. This document is being supplied to you solely for your information and may not be reproduced, redistributed or passed on, directly or indirectly, to any other person or published, copied, in whole or in part, for any purpose. This report is not directed or intended for distribution to, or use by, any person or entity who is a citizen or resident of or located in any locality, state, country or other jurisdiction, where such distribution, publication, availability or use would be contrary to law, regulation or which would subject MOSL to any registration or licensing requirement within such jurisdiction. The securities described herein may or may not be eligible for sale in all jurisdictions or to certain category of investors. Persons in whose possession this document may come are required to inform themselves of and to observe such restriction. Neither the Firm, not its directors, employees, agents or representatives shall be liable for any damages whether direct or indirect, incidental, special or consequential including lost revenue or lost profits that may arise from or in connection with the use of the information. The person accessing this information specifically agrees to exempt MOSL or any of its affiliates or employees from, any and all responsibility/liability arising from such misuse and agrees not to hold MOSL or any of its affiliates or employees responsible for any such misuse and further agrees to hold MOSL or any of its affiliates or employees free and harmless from all losses, costs, damages, expenses that may be suffered by the person accessing this information due to any errors and delays.

Registered Office Address: Motilal Óswal Tower, Rahimtullah Sayani Road, Opposite Parel ST Depot, Prabhadevi, Mumbai-400025; Tel No.: 022-3980 4263; www.motilaloswal.com. Correspondence Address: Palm Spring Centre, 2nd Floor, Palm Court Complex, New Link Road, Malad (West), Mumbai-400 064. Tel No: 022-3080 1000. Compliance Officer: Neeraj Agarwal, Email Id: na@motilaloswal.com, Contact No::022-38281085.

Registration details: MOSL: SEBI Registration: INZ000158836 (BSE/NSE/MCX/NCDEX); CDSL: IN-DP-16-2015; NSDL: IN-DP-NSDL-152-2000; Research Analyst: INH000000412. AMFI: ARN 17397. Investment Adviser: INA000007100. Motilal Oswal Asset Management Company Ltd. (MOAMC): PMS (Registration No.: INP000000670) offers PMS and Mutual Funds products. Motilal Oswal Wealth Management Ltd. (MOWML): PMS (Registration No.: INP000004409) offers wealth management solutions. \*Motilal Oswal Securities Ltd. is a distributor of Mutual Funds, PMS, Fixed Deposit, Bond, NCDs, Insurance and IPO products. \*Motilal Oswal Real Estate Investment Advisors II Pvt. Ltd. offers Real Estate products. \* Motilal Oswal Private Equity Investment Advisors Pvt. Ltd. offers Private Equity products.

\* MOSL has been amalgamated with Motilal Oswal Financial Services Limited (MOFSL) w.e.f August 21, 2018 pursuant to order dated July 30, 2018 issued by Hon'ble National Company Law Tribunal, Mumbai Bench. The existing registration no(s) of MOSL would be used until receipt of new MOFSL registration numbers.