



Powered buthe Sharekhan 3R Research Philosophu

Hero MotoCorp Limited

A powered-up growth plan

Automobiles Sharekhan code: HEROMOTOCO

Company Update

Summary

- We interacted with the management of Hero MotoCorp (Hero) to discuss its plans for electric two-wheelers (e-2Ws) and readiness to benefit from increasing e-2W penetration in the medium to long term.
- We believe structural growth traction in the two-wheeler (2W) industry remains intact
 and Hero continues to benefit from premiumisation of its products, its stronghold
 in the economy and executive motorcycle segments, and aggressive products
 offerings in the premium bike and scooters segments.
- Hero will continue to benefit from its brand equity, due to value-for-money products, extensive service centres, low maintenance cost and higher resale value.
- The stock is valued at P/E multiple of 16.1x and EV/EBITDA multiple of 9.5x its FY2023E estimates. We retain a Buy rating on the stock.

We interacted with the management of Hero MotoCorp (Hero) to discuss its plans for electric two-wheelers (e-2Ws) and readiness to benefit from increasing e-2W penetration in the medium to long term. The company has invested in Ather Energy, a start-up company, taking a 34.6% stake. Hero is also planning to launch its own developed mass scale e-2W in FY2022. The company is open to invest into new ventures, where Hero finds a technological edge. Hero is well positioned to acquire or partner with new ventures in the EV space to scale businesses through its network and improve quality through its capable R&D division. The company's R&D centre in Germany will focus on primarily two products – building premium bike portfolio and developing EV products. We believe the structural growth drivers for the two-wheelers (2W) industry remains intact. Hero is expected to benefit from premiumisation of products, its stronghold in the economy and executive motorcycle segments, and aggressive products offerings in premium bike and scooters segments. Hero is a market leader in the Indian two-wheeler industry, commanding a ~38.5% share. The company commands ~65% market share in the combined economy and executive motorcycle segment, which together makes up 80% of the motorcycle market size in India. Hero has strong reach in semi-urban and rural areas, aided by its largest distribution network in the 2W industry. We expect Hero to be the beneficiary of rural demand and the increased need for personal mobility in a post COVID-19 scenario. Hero's brand equity is because of value-for-money products, extensive service centres, low maintenance cost and higher resale value. The company has renewed focus on gaining market share in the premium bike segment and increase exports capability. Its partnership with Ather Energy and Harley Davidson will help Hero increase its presence in new technology and premium segment bikes. We expect a strong recovery in FY2022, driven by normalisation of economic activities, operating leverage, price hikes and cost-savings under the company's leap programme, which would drive up margins. We expect Hero to reach its historical margin range of 14%-16%. Hence, we retain a Buy rating on the stock.

Our Call

Valuation - Maintain Buy with a PT of Rs. 4,030: A positive outlook given by the management underpins our positive outlook for the two-wheeler industry. Structural demand for two-wheelers remains strong and will drive growth post normalisation of economic activities, owing to improving personal income, increasing penetration in the rural economy, and two-wheelers being the most preferred mode of personal transportation. We expect the 2W industry to end FY2021 with a decline of 15.6% y-o-y against a decline of 16.3% y-o-y YTD FY2021, followed by strong 12.2% y-o-y growth in FY2022E and 9.5% y-o-y growth in FY2023E. Incremental growth is likely to come from economy and executive motorcycle segments, which are slated to grow by 11% y-o-y and 10.4% y-o-y in FY2022E, respectively, driven largely by rural and tier-2 and tier-3 cities. We expect Hero to be the greatest beneficiary in the sector given its leadership and largest distribution network. The stock is valued at P/E multiple of 16.1x and EV/EBITDA multiple of 9.5x its FY2023E estimates. We retain a Buy rating on the stock with PT of Rs. 4,030.

Key Risks

Success of rival products in the entry and executive bike segments can impact Hero's market share in the segments. Moreover, if the second wave of COVID-19 intensifies, it can impact the companu's sales.

Valuation (Standalone)					Rs cr
Particulars	FY19	FY20	FY21E	FY22E	FY23E
Net Sales	33,651	28,836	31,287	36,293	39,922
Growth (%)	4.4	-14.3	8.5	16.0	10.0
EBIDTA	4,930	3,958	4,135	5,266	5,875
OPM (%)	14.7	13.7	13.2	14.5	14.7
PAT	3,385	3,633	3,048	3,814	4,236
Growth (%)	-8.5	7.3	-16.1	25.1	11.1
FD EPS (Rs)	169.5	181.9	152.6	191.0	212.1
P/E (x)	20.2	18.8	22.4	17.9	16.1
P/B (x)	5.3	4.8	4.5	4.2	3.3
EV/EBIDTA (x)	12.6	15.1	14.6	11.3	9.5
RoE (%)	26.3	25.7	20.3	23.6	20.7
RoCE (%)	37.2	26.5	26.1	30.7	27.1

Source: Company; Sharekhan estimates

Ρ(owered by the Sharekhan 3	R Rese	earch Pr	nilosopn
	3R MATRIX	+	=	
	Right Sector (RS)	✓		
	Right Quality (RQ)	✓		
	Right Valuation (RV)	✓		
	+ Positive = Neutra	al -	Nega	ative
	What has changed	in 3R	MATE	RIX
	Ol	d	1	New

what has changed in 3R MAIRIX			
	Old		New
RS		\leftrightarrow	
RQ		\leftrightarrow	
RV		\leftrightarrow	

Reco/View	Change
Reco: Buy	\leftrightarrow
CMP: Rs. 3,424	
Price Target: Rs. 4,030	\leftrightarrow
↑ Upgrade ↔ Maintain	↓ Downgrade

Company details

Market cap:	Rs. 68,400 cr
52-week high/low:	Rs. 3,629 / 1,475
NSE volume: (No of shares)	15.6 lakh
BSE code:	500182
NSE code:	HEROMOTOCO
Free float: (No of shares)	13.0 cr

Shareholding (%)

Promoters	34.8
FII	35.9
DII	20.0
Others	9.4

Price chart

4000			
3250		~~~~	~~~~
2500 -	مهملهمهمه	•	
1750	M		
1000 Leb-20	Jun-20 -	Oct-20 -	Mar-21

Price performance

(%)	1m	3m	6m	12m
Absolute	6.7	11.9	9.9	64.6
Relative to Sensex	-1.9	-2.0	-18.8	38.0
Sharekhan Resea	arch RIO	omhera		

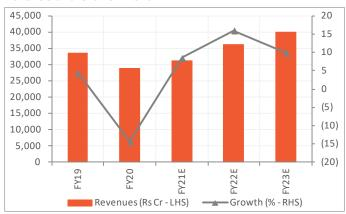


Key highlights of the interaction with the management were as follows

- The e-scooter segment can be further categorised in two sub-segments slow speed (i.e. <25 km/hr) technology and high speed (> 25km/hr) technology. The new entrants in e-scooter segment are generally manufacturing faster models that can run a greater distance in a single charge.
- Customers can be classified as innovators or early adopters. These customers are not price conscious but are adventurers and environment-conscious.
- The mass customers have not yet adopted to e-2Ws largely due to relatively higher price of e-2Ws as against comparable model in the ICE technology.
- The government has been continuously offering incentives and subsidies through schemes such as FAME-I and FAME-II. Despite promoting EVs, the FAME-I and FAME-II remain underutilised due to slower adoption of the e-2Ws. Further, the government has not been able to give attractive incentives to corporate.
- However, HERO has invested in Ather Energy, a start-up company, taking a 34.6% stake. Ather Energy
 has a market share of 11.6% in the e-2W segment. The company has not ruled out the possibility of
 taking majority control and greater synergies with Ather. Established in 2013, Ather Energy has been
 manufacturing and selling electric scooters in Bengaluru and has recently entered the Chennai market.
- Besides its investment in Ather Energy, HERO is working to develop its own product lines in e-2Ws. Hero is also planning to launch its own mass-market product (e-2W) in FY2022.
- The company is open to invest in new ventures, where Hero finds a technological edge. Hero is well positioned to acquire or partner with new ventures in the EV space to scale businesses through its network and improve quality through its capable R&D division. The company's R&D centre in Germany will focus on primarily two products a premium bike portfolio and developing EV products.
- HERO is well-positioned to benefit from faster adoption in the e-2W segment.

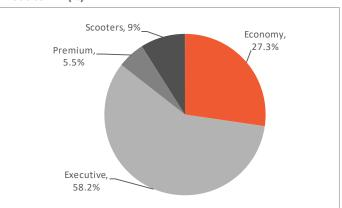
Financials in charts

Revenue and Growth Trend



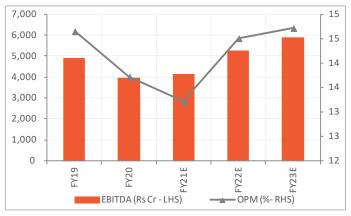
Source: Company, Sharekhan Research

Product Mix (%)



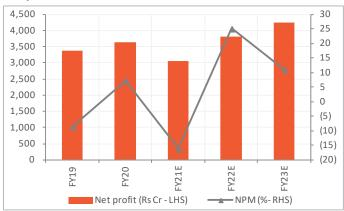
Source: Company, Sharekhan Research

EBITDA and **OPM** Trend



Source: Company, Sharekhan Research

Net profit and NPM Trend



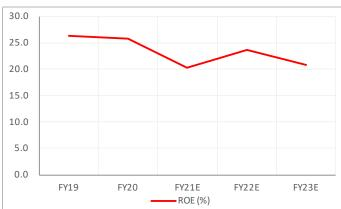
Source: Company, Sharekhan Research

RoCE trend



Source: Company, Sharekhan Research

RoE trend



Source: Company, Sharekhan Research



Outlook and Valuation

Sector Outlook – Demand picking up in domestic and export markets

Two-wheeler demand has been improving on m-o-m basis and the trend has continued after festive seasons in October- November. We expect growth momentum to continue in H2FY2021E, driven by strong rural sentiments, supported by higher kharif sowing. The government's reform measures coupled with increased preference for personal transport are expected to improve volumes. We expect a strong recovery from FY2022, driven by normalisation of economic activity and pent-up demand (the industry has been in the downcycle for the past 7-8 quarters). Export markets have witnessed a notable recovery in volume sales offtake across regional markets - ASEAN, South Asia, Middle East, and Africa. Indian OEMs are positive on recovery and expect these markets to improve.

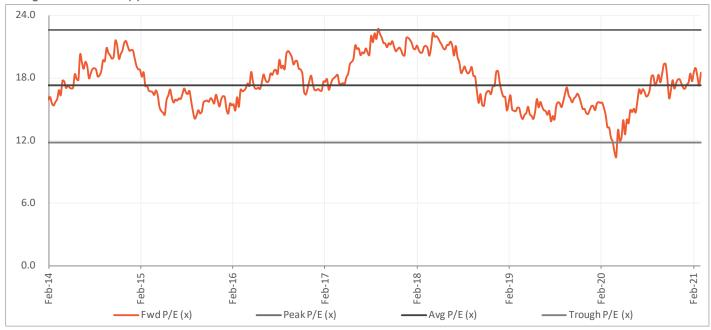
Company outlook - Beneficiary of 2W demand

Hero is the market leader commanding about 38.5% market share in the 2W space. Moreover, Hero has the highest rural exposure with rural sales contributing about half of volumes. With strong farm sentiments on account of good monsoon and higher kharif sowing, we expect Hero to retain its leadership position. Hero has a strong balance sheet with zero debt. The company has cash and cash equivalents worth Rs. 6,400 crore with strong return ratios. Hero has a healthy dividend pay-out ratio of 55%-65%.

■ Valuation - Maintain Buy with a revised PT of Rs. 4,030

A positive outlook given by the management underpins our positive outlook for the two-wheeler industry. Structural demand for two-wheelers remains strong and will drive growth post normalisation of economic activities, owing to improving personal income, increasing penetration in the rural economy, and two-wheelers being the most preferred mode of personal transportation. We expect the 2W industry to end FY2021 with a decline of 15.6% y-o-y against a decline of 16.3% y-o-y YTD FY2021, followed by strong 12.2% y-o-y growth in FY2022E and 9.5% y-o-y growth in FY2023E. Incremental growth is likely to come from economy and executive motorcycle segments, which are slated to grow by 11% y-o-y and 10.4% y-o-y in FY2022E, respectively, driven largely by rural and tier-2 and tier-3 cities. We expect Hero to be the greatest beneficiary in the sector given its leadership and largest distribution network. The stock is valued at P/E multiple of 16.1x and EV/EBITDA multiple of 9.5x its FY2023E estimates. We retain a Buy rating on the stock with PT of Rs. 4,030.

One-year forward P/E (x) band



Source: Sharekhan Research

About company

Hero is the market leader in the 2W industry with a market share of 38.5%. Hero is present in both the motorcycles and scooter segments, with a market share of about 51.9% and 12.4%, respectively. Motorcycles form the major chunk of revenue, contributing about 90% to volumes, while scooters contribute about 10% of volumes. Hero is a domestically focused company deriving about 97% of its volumes from the Indian market. Entry-level motorcycles (75 cc to 110 cc) form a major chunk of about 72.5% of overall volumes.

Investment theme

Hero is a market leader in the Indian 2W industry, commanding a ~38.5% share. The company commands ~65% market share in the economy and executive motorcycle segment, which together makes up 80% of motorcycle market size in India. Hero has strong penetration in semi-urban and rural areas, aided by its largest distribution network in the 2W industry. We expect Hero to be the beneficiary of rural demand and increased personal mobility. The company is also making in-roads in the premium bike segment in partnership with Harley Davidson. Operating leverage, price hikes, and cost saving under the leap programme would result in margin improvement. We expect Hero to reach its historical margin range of 14%-16%. Hence, we retain our Buy rating on the stock.

Key Risks

- Success of rival products in the entry and executive bike segments can impact Hero's market share in the segments.
- Hero is expanding its product portfolio aggressively in the premium bikes segment. Unsuccessful launches in the premium segment can restrain its growth path.

Additional Data

Key management personnel

Dr. Pawan Munjal	Chairman, Managing Director and CEO
Mr. Vikram S. Kasbekar	Executive Director and Chief Technical Officer
Mr. Niranjan Gupta	Chief Financial Officer
Ms. Neerja Sharma	Company Secretary and Chief Compliance Officer
Source: Company Wobsite	

Source: Company Website

Top 10 shareholders

Sr. No.	Holder Name	Holding (%)
1	Bahadur Chand Investments Pvt. Ltd.	20.00%
2	MUNJAL PAWAN	13.98%
3	Life Insurance Corp of India	5.24%
4	Standard Life Aberdeen PLC	3.37%
5	SBI Funds Management Pvt. Ltd.	2.99%
6	Franklin Resources Inc	2.27%
7	BlackRock Inc.	2.24%
8	Lazard Ltd.	1.86%
9	Vanguard Group Inc.	1.75%
10	ICICI Prudential Life Insurance Co.	1.40%

Source: Bloomberg

Sharekhan Limited, its analyst or dependant(s) of the analyst might be holding or having a position in the companies mentioned in the article.

Understanding the Sharekhan 3R Matrix

Right Sector	
Positive	Strong industry fundamentals (favorable demand-supply scenario, consistent industry growth), increasing investments, higher entry barrier, and favorable government policies
Neutral	Stagnancy in the industry growth due to macro factors and lower incremental investments by Government/private companies
Negative	Unable to recover from low in the stable economic environment, adverse government policies affecting the business fundamentals and global challenges (currency headwinds and unfavorable policies implemented by global industrial institutions) and any significant increase in commodity prices affecting profitability.
Right Quality	
Positive	Sector leader, Strong management bandwidth, Strong financial track-record, Healthy Balance sheet/cash flows, differentiated product/service portfolio and Good corporate governance.
Neutral	Macro slowdown affecting near term growth profile, Untoward events such as natural calamities resulting in near term uncertainty, Company specific events such as factory shutdown, lack of positive triggers/events in near term, raw material price movement turning unfavourable
Negative	Weakening growth trend led by led by external/internal factors, reshuffling of key management personal, questionable corporate governance, high commodity prices/weak realisation environment resulting in margin pressure and detoriating balance sheet
Right Valuation	
Positive	Strong earnings growth expectation and improving return ratios but valuations are trading at discount to industry leaders/historical average multiples, Expansion in valuation multiple due to expected outperformance amongst its peers and Industry up-cycle with conducive business environment.
Neutral	Trading at par to historical valuations and having limited scope of expansion in valuation multiples.
Negative	Trading at premium valuations but earnings outlook are weak; Emergence of roadblocks such as corporate governance issue, adverse government policies and bleak global macro environment etc warranting for lower than historical valuation multiple.

Source: Sharekhan Research



Know more about our products and services

For Private Circulation only

Disclaimer: This document has been prepared by Sharekhan Ltd. (SHAREKHAN) and is intended for use only by the person or entity to which it is addressed to. This Document may contain confidential and/or privileged material and is not for any type of circulation and any review, retransmission, or any other use is strictly prohibited. This Document is subject to changes without prior notice. This document does not constitute an offer to sell or solicitation for the purchase or sale of any financial instrument or as an official confirmation of any transaction. Though disseminated to all customers who are due to receive the same, not all customers may receive this report at the same time. SHAREKHAN will not treat recipients as customers by virtue of their receiving this report.

The information contained herein is obtained from publicly available data or other sources believed to be reliable and SHAREKHAN has not independently verified the accuracy and completeness of the said data and hence it should not be relied upon as such. While we would endeavour to update the information herein on reasonable basis, SHAREKHAN, its subsidiaries and associated companies, their directors and employees ("SHAREKHAN and affiliates") are under no obligation to update or keep the information current. Also, there may be regulatory, compliance, or other reasons that may prevent SHAREKHAN and affiliates from doing so. This document is prepared for assistance only and is not intended to be and must not alone be taken as the basis for an investment decision. Recipients of this report should also be aware that past performance is not necessarily a guide to future performance and value of investments can go down as well. The user assumes the entire risk of any use made of this information. Each recipient of this document should make such investigations as it deems necessary to arrive at an independent evaluation of an investment in the securities of companies referred to in this document (including the merits and risks involved), and should consult its own advisors to determine the merits and risks of such an investment. The investment discussed or views expressed may not be suitable for all investors. We do not undertake to advise you as to any change of our views. Affiliates of Sharekhan may have issued other reports that are inconsistent with and reach different conclusions from the information presented in this report.

This report is not directed or intended for distribution to, or use by, any person or entity who is a citizen or resident of or located in any locality, state, country or other jurisdiction, where such distribution, publication, availability or use would be contrary to law, regulation or which would subject SHAREKHAN and affiliates to any registration or licensing requirement within such jurisdiction. The securities described herein may or may not be eligible for sale in all jurisdictions or to certain category of investors. Persons in whose possession this document may come are required to inform themselves of and to observe such restriction.

The analyst certifies that the analyst has not dealt or traded directly or indirectly in securities of the company and that all of the views expressed in this document accurately reflect his or her personal views about the subject company or companies and its or their securities and do not necessarily reflect those of SHAREKHAN. The analyst further certifies that neither he or its associates or his relatives has any direct or indirect financial interest nor have actual or beneficial ownership of 1% or more in the securities of the company at the end of the month immediately preceding the date of publication of the research report nor have any material conflict of interest nor has served as officer, director or employee or engaged in market making activity of the company. Further, the analyst has also not been a part of the team which has managed or co-managed the public offerings of the company and no part of the analyst's compensation was, is or will be, directly or indirectly related to specific recommendations or views expressed in this document. Sharekhan Limited or its associates or analysts have not received any compensation for investment banking, merchant banking, brokerage services or any compensation or other benefits from the subject company or from third party in the past twelve months in connection with the research report.

Either SHAREKHAN or its affiliates or its directors or employees / representatives / clients or their relatives may have position(s), make market, act as principal or engage in transactions of purchase or sell of securities, from time to time or may be materially interested in any of the securities or related securities referred to in this report and they may have used the information set forth herein before publication. SHAREKHAN may from time to time solicit from, or perform investment banking, or other services for, any company mentioned herein. Without limiting any of the foregoing, in no event shall SHAREKHAN, any of its affiliates or any third party involved in, or related to, computing or compiling the information have any liability for any damages of any kind.

Compliance Officer: Mr. Joby John Meledan; Tel: 022-61150000; email id: compliance@sharekhan.com; For any queries or grievances kindly email igc@sharekhan.com or contact: myaccount@sharekhan.com

Registered Office: Sharekhan Limited, 10th Floor, Beta Building, Lodha iThink Techno Campus, Off. JVLR, Opp. Kanjurmarg Railway Station, Kanjurmarg (East), Mumbai – 400042, Maharashtra. Tel: 022 - 61150000. Sharekhan Ltd.: SEBI Regn. Nos.: BSE / NSE / MSEI (CASH / F&O / CD) / MCX - Commodity: INZ000171337; DP: NSDL/CDSL-IN-DP-365-2018; PMS: INP000005786; Mutual Fund: ARN 20669; Research Analyst: INH000006183;

Disclaimer: Client should read the Risk Disclosure Document issued by SEBI & relevant exchanges and the T&C on www.sharekhan.com; Investment in securities market are subject to market risks, read all the related documents carefully before investing.