

# **ICICI Lombard**

**BSE SENSEX S&P CNX** 22,327 73,651

Bloomberg	ICICIGI IN
Equity Shares (m)	491
M.Cap.(INRb)/(USDb)	829.9 / 10
52-Week Range (INR)	1740 / 1055
1, 6, 12 Rel. Per (%)	-4/18/26
12M Avg Val (INR M)	1010
Free float (%)	52.1

### Financials Snapshot (INR b)

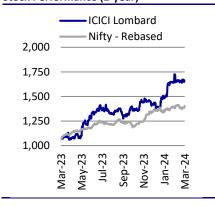
· · · · · · · · · · · · · · · · · · ·						
Y/E March	2024E	2025E	2026E			
NEP	166.2	191.2	220.8			
U/W Profit	-9.6	-9.0	-9.8			
PBT	26.3	32.6	37.6			
PAT	19.7	24.4	28.2			
EPS (INR/share)	40.2	49.7	57.4			
EPS Growth (%)	14.2	23.7	15.5			
BVPS (INR/share)	237.9	271.4	312.6			
Ratios (%)						
Claims	71.7	71.0	70.9			
Commission	15.3	15.5	15.6			
Expense	16.1	15.5	15.1			
Combined	103.1	102.0	101.6			
RoE	17.9	19.5	19.7			
Valuations						
P/E (x)	41.9	33.9	29.3			
P/BV (x)	7.1	6.2	5.4			

### Shareholding pattern (%)

As On	Dec-23	Sep-23	Dec-22
Promoter	47.9	48.0	48.0
DII	18.0	18.6	16.8
FII	23.0	22.4	23.4
Others	11.0	11.7	11.8

FII Includes depository receipts

### Stock Performance (1-year)



TP: INR2,000 (+19%) CMP: INR1,685

### **BUY**

## Tech initiatives to drive long-term efficiencies

- ICICIGI held an analyst meet to outline its key initiatives in the digital space that will be a vital part of its strategy for improving growth and profitability going ahead.
- Digitization has been implemented across segments within the company and encompasses the entire journey for various stakeholders, including customers, distribution partners and garages. It is also the first major insurer that has moved all core applications to a cloud platform.
- The company's ILTakeCare app has been its key initiative in the health and motor segments. The app onboards customers and provides support services. In comparison to last year, the app has seen 2.1x growth in downloads and has garnered 3.2x GWP. In the RIA (Responsive & Digital Assistant) DIY journey, ICICIGI witnessed a 2x jump with RIA Chatbot and 2.4x with RIA Voicebot.
- For ICICIGI, ~99.3% of policies are issued digitally and ~63.6% of cashless authorization are done through AI for group health indemnity policies. ICICIGI has witnessed ~9.7% reduction in human touchpoints per policy.
- The company aspires to increase its indemnity health market share from the current 3% to 4.5% over the next 3-5 years by focusing on product development and cross-selling across channels.
- Over the last few quarters, ICICIGI has gained market share in the motor segment as the pricing environment has been relatively more conducive. The company would operate within the ~9.5-11% range of market share in the motor insurance segment.
- The company will continue to invest in digital and tech initiatives. In the medium term, efficiencies from these investments, along with scale benefits, will boost profitability. We have a BUY rating on the stock with a one-year TP of INR2,000 (FY26E 34x EPS).

## Cloud data, AI/ML and IoT driving transformation

- ICICIGI started its cloud adoption journey in 2013 for the implementation of new-age technologies such as AI/ML and IoT.
- 'ORION', the flagship transformation program, has moved the entire core operations to cloud, making ICICIGI one of the few insurance companies globally to have done this.
- To drive this implementation, the company has deployed a data science team of 50+ members.
- Digitization has enhanced the company's efficiencies and cut costs. Notable developments include:
  - data-backed algorithms to suggest the right products to customers
  - cloud native features leading to ~5x reduction in incident rates
  - leveraging smart computing to increase efficiency (~30% productivity improvement for customer support team)

Prayesh Jain - Research Analyst (Prayesh.Jain@motilaloswal.com) | Nitin Aggarwal (Nitin.Aggarwal@MotilalOswal.com)

Research Analyst: | Nemin Doshi (Nemin.Doshi@MotilalOswal.com) | Muskan Chopra (Muskan.Chopra@MotilalOswal.com)

Investors are advised to refer through important disclosures made at the last page of the Research Report.

MOTILAL OSWAL ICICI Lombard

 ICICIGI has launched an instant automated claim settlement system and it is the first in the industry to settle claims of up to INRO.5m using automation.

- The company is closely working with digital lending partners, like CRED, Jar and Groww, in order to source motor business. GWP from these partners has jumped ~4x over the last two years.
- Without incurring substantial additional costs, ICICIGI was able to integrate the erstwhile Bharti AXA GI applications/data and absorb ~2x volumes. ICICIGI currently stores 4+ petabytes of data.

## Data analytics helping in adopting strategic approach

- To enhance services, ICICIGI has developed several proprietary models based on data analytics.
- Sales function: Models have been developed to use data from internal and external sources (such as Insurance Information Bureau and other sources) that aid in identifying profitable/loss-making micro-segments.
- **Distribution:** Using internal data on agents with respect to quality of business and integrating it with agent retention models, ICICIGI has enhanced engagements, leading to better productivity for agents.
- Risk underwriting: The company has been accumulating data, not just according to pincodes but also longitude and latitude, which aids in right pricing according to the geographical risk, e.g., Chennai floods in 2015 and 2023 wherein the quantum of rain and timing were similar. Based on its experiences in 2015, ICICIGI was able to underwrite better and enhance its services by reaching out to customers.
- Customer servicing: Using Gen-AI models, ICICIGI is able to respond to customer queries in an efficient manner and on a real-time basis.
- Claims processing: Open AI and traditional AI models, along with internal data, have resulted in significant savings in claims processing. These models are also helping ICICIGI create ideal protocols for claims settlement.
- With the transition to cloud, data security is one of the most important aspects. ICICIGI is the first in the industry to implement ISO 27017 cloud security certification, with NIST (National Institute of Standards and Technology) and CIS (Center for Internet Security) scores of more than 95%.

### **Enhancing customer experience**

- ILTakeCare is a one-stop solution for all insurance and wellness needs of customers. It surpassed 9m downloads in 3QFY24 (2.1x jump YoY). GWP sourced from the app jumped 3.2x YoY in 3QFY24.
- ICICIGI is the first insurer to run a Generative AI-led marketing campaign 'Claim your Calm', which has reduced marketing time by ~40%.
- For ICICIGI, ~99.3% of policies are issued digitally and ~63.6% of cashless authorization are done through AI for GHI policies. The company has witnessed ~9.7% reduction in human touchpoints per policy.
- The company is implementing a new philosophy, 'One IL one team', under which value-added services and data analytics, which were earlier done on the take-on-project basis, are now embedded into the related lines of businesses. This would aid revenue and profitability over the medium term.

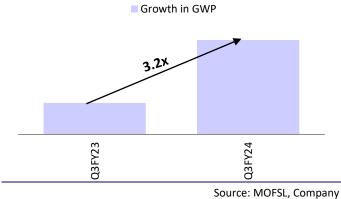
MOTILAL OSWAL **ICICI Lombard** 

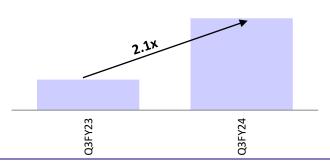
### Valuation and view

- Over the last few quarters, ICICIGI has gained market share in the motor segment as the pricing environment has been relatively more conducive. The company would like to operate in the 9.5-11% range of market share in the motor insurance segment.
- ICICIGI aspires to increase its indemnity health market share from the current 3% to 4.5% over the next 3-5 years by focusing on product development and cross-selling across channels.
- The company will continue to invest in digital and tech initiatives. In the medium term, efficiencies from these investments, along with scale benefits, will improve profitability. We have a BUY rating on the stock with a one-year TP of INR2,000 (FY26E 34x EPS).

Exhibit 1: Growth in GWP due to ILTakeCare app

Exhibit 2: ILTakeCare app downloads trend



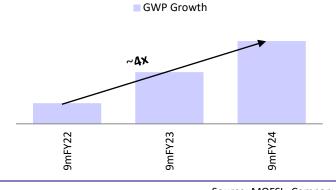


Growth in Downloads

Source: MOFSL, Company

Exhibit 3: GWP growth due to digital partnerships

Exhibit 4: Claims ratio declined QoQ due to lower loss ratio in Motor OD, Motor TP, and Health segments



Source: MOFSL, Company



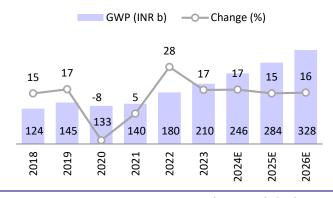
Claim ratio (%) ☐ Commission ratio (%) ☐ Expense ratio (%)

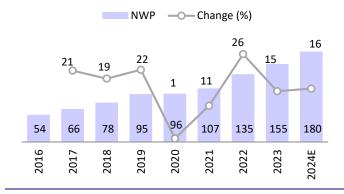
Source: MOFSL, Company

29 March 2023 3

Exhibit 5: Strong GWP growth up 17% YoY as on FY23

Exhibit 6: NWP growth up 15% YoY as on FY23



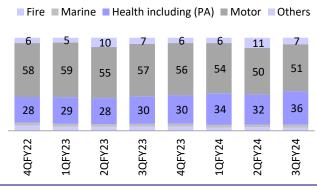


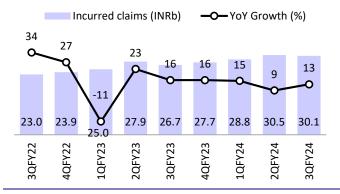
Source: MOFSL, Company

Source: MOFSL, Company

Exhibit 7: Share of Health (incl. PA) and Marine improves sequentially

**Exhibit 8: Incurred claims moderate QoQ** 





Source: MOFSL, Company

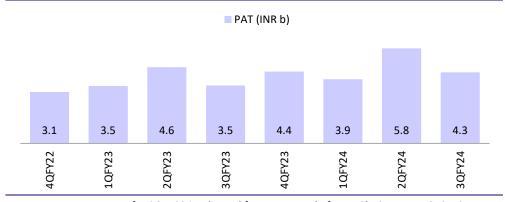
Source: MOFSL, Company

Exhibit 9: Trend in underwriting profit (INR b)

30FY24 40FY23 30FY24 40FY23 30FY24 40FY23 30FY24 40FY23 30FY24 40FY24 40FY23 30FY24 40FY24 40

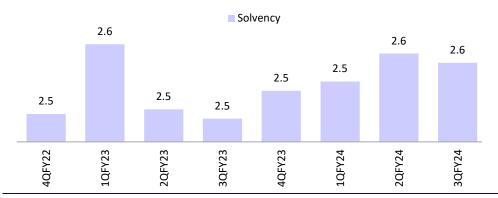
Source: MOFSL, Company

**Exhibit 10: Trend in PAT (INR b)** 



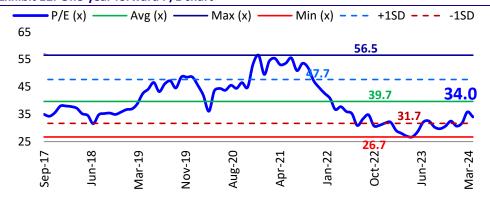
Note: PAT for 2QFY23 is adjusted for tax reversal of INR1.3b, Source: MOFSL, Company

**Exhibit 11: Solvency remains moderate** 



Source: MOFSL, Company

Exhibit 12: One-year forward P/E chart



Source: MOFSL, Company

# **Financials and valuations**

Income Statement								(INR m)
Y/E March	2019	2020	2021	2022	2023	2024E	2025E	2026E
GDPI	1,44,882	1,33,128	1,40,031	1,79,769	2,10,251	2,46,225	2,83,713	3,27,948
Change (%)	17.2	-8.1	5.2	28.4	17.0	17.1	15.2	15.6
NWP	95,385	96,407	1,06,850	1,34,896	1,55,395	1,80,172	2,08,018	2,41,060
NEP	83,753	94,036	1,00,140	1,30,321	1,48,229	1,66,155	1,91,202	2,20,817
Change (%)	21.2	12.3	6.5	30.1	13.7	12.1	15.1	15.5
Net claims	63,081	68,515	68,708	97,819	1,07,256	1,19,070	1,35,778	1,56,483
Net commission	2,229	3,639	6,009	6,339	4,722	27,643	32,208	37,637
Expenses	20,139	22,931	27,342	39,201	45,148	29,068	32,249	36,513
Underwriting Profit/(Loss)	-1,696	-1,049	-1,919	-13,038	-8,898	-9,625	-9,033	-9,816
Investment income (PH)	14,011	16,492	21,474	30,978	32,721	28,601	32,798	36,785
Operating profit	12,315	15,443	19,555	17,940	23,823	18,976	23,765	26,969
Investment income (SH)	4,743	4,800	5,170	7,061	7,757	9,728	11,463	13,598
Expenses	1,073	3,272	5,185	8,166	10,454	2,381	2,654	2,948
PBT	15,985	16,971	19,540	16,835	21,125	26,324	32,574	37,619
Tax	5,492	5,031	4,809	4,125	3,835	6,581	8,143	9,405
Tax rate (%)	34.4	29.6	24.6	24.5	18.2	25.0	25.0	25.0
PAT	10,493	11,940	14,731	12,710	17,291	19,743	24,430	28,214
Change (%)	21.8	13.8	23.4	-13.7	36.0	14.2	23.7	15.5
Balance sheet								(INR m)
Y/E March	2019	2020	2021	2022	2023	2024E	2025E	2026E
Equity Share Capital	4,543	4,543	4,546	4,909	4,911	4,911	4,911	4,911
Reserves & Surplus	48,662	56,797	69,809	86,188	99,016	1,11,918	1,28,372	1,48,610
Net Worth	53,205	61,340	74,355	91,097	1,03,928	1,16,829	1,33,283	1,53,521
FV change - Shareholders	799	-948	1,630	831	512	537	564	592
FV change - Policyholders	2,585	-3,338	5,174	2,762	1,621	1,702	1,787	1,877
Borrowings	4,850	4,850	4,850	2,550	350	350	350	350
Claims Outstanding	1,64,256	1,80,074	1,82,845	2,49,752	2,69,166	3,10,840	3,58,363	4,13,131
Other liabilities	1,08,331	1,28,440	1,24,123	1,61,492	1,75,286	1,99,792	2,28,358	2,61,760
Total Liabilities	3,34,026	3,70,418	3,92,977	5,08,483	5,50,862	6,30,051	7,22,705	8,31,232
Investments (PH)	1,68,877	2,04,671	2,34,565	2,98,684	3,33,221	3,71,934	4,16,484	4,67,934
Investments (SH)	53,431	58,595	74,356	89,179	98,583	1,15,484	1,36,542	1,62,601
Net Fixed Assets	4,652	6,765	6,268	5,775	5,640	5,740	5,840	5,940
Def Tax Assets	3,013	3,063	3,498	3,456	2,653	2,388	2,149	1,934
Current Assets	1,00,037	96,998	72,013	1,08,463	1,08,734	1,19,607	1,31,568	1,44,724
Cash & Bank	4,016	326	2,277	2,926	2,031	14,898	30,122	48,098
Total Assets	3,34,026	3,70,418	3,92,977	5,08,483	5,50,862	6,30,051	7,22,705	8,31,232
	· · ·							CI Ectimates

E: MOFSL Estimates

# **Financials and valuations**

Ratios								
Y/E March	2019	2020	2021	2022	2023	2024E	2025E	2026E
GWP growth	17.2	-8.1	5.2	28.4	17.0	17.1	15.2	15.6
NWP growth	21.6	1.1	10.8	26.2	15.2	15.9	15.5	15.9
NEP growth	21.2	12.3	6.5	30.1	13.7	12.1	15.1	15.5
Claim ratio	75.3	72.9	68.6	75.1	72.4	71.7	71.0	70.9
Commission ratio	2.3	3.8	5.6	4.7	3.0	15.3	15.5	15.6
Expense ratio	21.1	23.8	25.6	29.1	29.1	16.1	15.5	15.1
Combined ratio	98.8	100.4	99.8	108.8	104.5	103.1	102.0	101.6
Profitability Ratios (%)								
RoE	21.3	20.8	21.7	15.4	17.7	17.9	19.5	19.7
Valuations	2019	2020	2021	2022	2023	2024E	2025E	2026E
BVPS (INR)	108.3	124.9	151.4	185.5	211.6	237.9	271.4	312.6
Change (%)	17.2	15.3	21.2	22.5	14.1	12.4	14.1	15.2
Price-BV (x)	15.4	13.4	11.0	9.0	7.9	7.0	6.2	5.3
EPS (INR)	21.4	24.3	30.0	25.9	35.2	40.2	49.7	57.4
Change (%)	21.8	13.8	23.4	-13.7	36.0	14.2	23.7	15.5
Price-Earnings (x)	78.2	68.7	55.7	64.5	47.4	41.5	33.6	29.1

E: MOFSL Estimates

Investment in securities market are subject to market risks. Read all the related documents carefully before investing

# NOTES

Explanation of Investment Rating	
Investment Rating	Expected return (over 12-month)
BUY	>=15%
SELL	< - 10%
NEUTRAL	> - 10 % to 15%
UNDER REVIEW	Rating may undergo a change
NOT RATED	We have forward looking estimates for the stock but we refrain from assigning recommendation

\*In case the recommendation given by the Research Analyst is inconsistent with the investment rating legend for a continuous period of 30 days, the Research Analyst shall within following 30 days take appropriate measures to make the recommendation consistent with the investment rating legend.

The following Disclosures are being made in compliance with the SEBI Research Analyst Regulations 2014 (herein after referred to as the Regulations).

Motilal Oswal Financial Services Ltd. (MOFSL) is a SEBI Registered Research Analyst having registration no. INH000000412. MOFSL, the Research Entity (RE) as defined in the Regulations, is engaged in the business of providing Stock broking services, Depository participant services & distribution of various financial products. MOFSL is a listed public company, the details in respect of which are available on www.motilaloswal.com. MOFSL (erstwhile Motilal Oswal Securities Limited - MOSL) is registered with the Securities & Exchange Board of India (SEBI) and is a registered Trading Member with National Stock Exchange of India Ltd. (NSE) and Bombay Stock Exchange Limited (BSE), Multi Commodity Exchange of India Limited (MCX) and National Commodity & Derivatives Exchange Limited (NCDEX) for its stock broking activities & is Depository participant with Central Depository Services Limited (CDSL) National Securities Depository Limited (NSDL),NERL, COMRIS and CCRL and is member of Association of Mutual Funds of India (AMFI) for distribution of financial products and Insurance Regulatory & Development Authority of India (IRDA) as Corporate Agent for insurance products. Details of associate entities of Motifal Oswal Financial Services Ltd. are available on the website at http://onlinereports.motilaloswal.com/Dormant/documents/Associate%20Details.pdf

Details of pending Enquiry Proceedings of Motilal Oswal Financial Services Limited are available on the website at https://galaxy.motilaloswal.com/ResearchAnalyst/PublishViewLitigation.aspx

MOFSL, it's associates, Research Analyst or their relatives may have any financial interest in the subject company. MOFSL and/or its associates and/or Research Analyst or their relatives may have actual beneficial ownership of 1% or more securities in the subject company at the end of the month immediately preceding the date of publication of the Research Report or date of the public appearance. MOFSL and its associate company(ies), their directors and Research Analyst and their relatives may have any other potential conflict of interests at the time of publication of the research report or at the time of public appearance, however the same shall have no bearing whatsoever on the specific recommendations made by the analyst(s), as the recommendations made by the analyst(s) are completely independent of the views of the associates of MOFSL even though there might exist an inherent conflict of interest in some of the stocks mentioned in the research report.

In the past 12 months, MOFSL or any of its associates may have:

- received any compensation/other benefits from the subject company of this report
- managed or co-managed public offering of securities from subject company of this research report, received compensation for investment banking or merchant banking or brokerage services from subject company of this research report, c)
- d) received compensation for products or services other than investment banking or merchant banking or brokerage services from the subject company of this research report.
- MOFSL and it's associates have not received any compensation or other benefits from the subject company or third party in connection with the research report.
- Subject Company may have been a client of MOFSL or its associates during twelve months preceding the date of distribution of the research report.
- Research Analyst may have served as director/officer/employee in the subject company.
- MOFSL and research analyst may engage in market making activity for the subject company.

MOFSL and its associate company(ies), and Research Analyst and their relatives from time to time may have: a) a long or short position in, act as principal in, and buy or sell the securities or derivatives thereof of companies mentioned herein.

(b) be engaged in any other transaction involving such securities and earn brokerage or other compensation or act as a market maker in the financial instruments of the company(ies) discussed herein or act as an advisor or lender/borrower to such company(ies) or may have any other potential conflict of interests with respect to any recommendation and other related information and opinions.; however the same shall have no bearing whatsoever on the specific recommendations made by the analyst(s), as the recommendations made by the analyst(s) are completely independent of the views of the associates of MOFSL even though there might exist an inherent conflict of interest in some of the stocks mentioned in the research report.

Above disclosures include beneficial holdings lying in demat account of MOFSL which are opened for proprietary investments only. While calculating beneficial holdings, It does not consider demat accounts which are opened in name of MOFSL for other purposes (i.e holding client securities, collaterals, error trades etc.). MOFSL also earns DP income from clients which are not considered in above disclosures. To enhance transparency, MOFSL has incorporated a Disclosure of Interest Statement in this document. This should, however, not be treated as endorsement of the views expressed in the report. MOFSL and / or its affiliates do and seek to do business including investment banking with companies covered in its research reports. As a result, the recipients of this report should be aware that MOFSL may have a potential conflict of interest that may affect the objectivity of this report.

### Terms & Conditions:

This report has been prepared by MOFSL and is meant for sole use by the recipient and not for circulation. The report and information contained herein is strictly confidential and may not be altered in any way, transmitted to, copied or distributed, in part or in whole, to any other person or to the media or reproduced in any form, without prior written consent of MOFSL. The report is based on the facts, figures and information that are considered true, correct, reliable and accurate. The intent of this report is not recommendatory in nature. The information is obtained from publicly available media or other sources believed to be reliable. Such information has not been independently verified and no guaranty, representation of warranty, express or implied, is made as to its accuracy, completeness or correctness. All such information and opinions are subject to change without notice. The report is prepared solely for informational purpose and does not constitute an offer document or solicitation of offer to buy or sell or subscribe for securities or other financial instruments for the clients. Though disseminated to all the customers simultaneously, not all customers may receive this report at the same time. MOFSL will not treat recipients as customers by virtue of their receiving this report.

### **Analyst Certification**

The views expressed in this research report accurately reflect the personal views of the analyst(s) about the subject securities or issues, and no part of the compensation of the research analyst(s) was, is, or will be directly or indirectly related to the specific recommendations and views expressed by research analyst(s) in this report.

Disclosure of Interest Statement	ICICI Lombard	
Analyst ownership of the stock	No	
A 1 C 1 7 1 1 1 C		_

A graph of daily closing prices of securities is available at www.nseindia.com, www.bseindia.com. Research Analyst views on Subject Company may vary based on Fundamental research and Technical Research. Proprietary trading desk of MOFSL or its associates maintains arm's length distance with Research Team as all the activities are segregated from MOFSL research activity and therefore it can have an independent view with regards to subject company for which Research Team have expressed their views.

### Regional Disclosures (outside India)

This report is not directed or intended for distribution to or use by any person or entity resident in a state, country or any jurisdiction, where such distribution, publication, availability or use would be contrary to  $law, regulation \ or \ which \ would \ subject \ MOFSL \ \& \ its \ group \ companies \ to \ registration \ or \ licensing \ requirements \ within \ such \ jurisdictions.$ 

### For Hong Kong:

This report is distributed in Hong Kong by Motilal Oswal capital Markets (Hong Kong) Private Limited, a licensed corporation (CE AYY-301) licensed and regulated by the Hong Kong Securities and Futures Commission (SFC) pursuant to the Securities and Futures Ordinance (Chapter 571 of the Laws of Hong Kong) "SFO". As per SEBI (Research Analyst Regulations) 2014 Motilal Oswal Financial Services Limited (SEBI Reg No. INH000000412) has an agreement with Motilal Oswal capital Markets (Hong Kong) Private Limited for distribution of research report in Hong Kong. This report is intended for distribution only to "Professional Investors" as defined in Part I of Schedule 1 to SFO. Any investment or investment activity to which this document relates is only available to professional investor and will be engaged only with professional investors." Nothing here is an offer or solicitation of these securities, products and services in any jurisdiction where their offer or sale is not qualified or exempt from registration. The Indian Analyst(s) who compile this report is/are not located in Hong Kong & are not conducting Research Analysis in Hong Kong.

29 March 2023 9 MOTILAL OSWAL **ICICI** Lombard

For U.S.

MOTILAL Oswal Financial Services Limited (MOFSL) is not a registered broker - dealer under the U.S. Securities Exchange Act of 1934, as amended (the "1934 act") and under applicable state laws in the United States. In addition MOFSL is not a registered investment adviser under the U.S. Investment Advisers Act of 1940, as amended (the "Advisers Act" and together with the 1934 Act, the "Acts), and under the Acts and brokers and investment services provided by MOFSL, including the products and services described herein are not available to or intended for U.S. persons. This report is intended for distribution only to "Major Institutional Investors" as defined by Rule 15a-6(b)(4) of the Exchange Act and interpretations thereof by SEC (henceforth referred to as "major institutional investors"). This document must not be acted on or relied on by persons who are not major institutional investors. Any investment or investment activity to which this document relates is only available to major institutional investors and will be engaged in only with major institutional investors. In reliance on the exemption from registration provided by Rule 15a-6 of the U.S. Securities Exchange Act of 1934, as amended (the "Exchange Act") and interpretations thereof by the U.S. Securities and Exchange Commission ("SEC") in order to conduct business with Institutional Investors based in the U.S., MOFSL has entered into a chaperoning agreement with a U.S. registered broker-dealer, Motilal Oswal Securities International Private Limited. ("MOSIPL"). Any business interaction pursuant to this report will have to be executed within the provisions of this chaperoning agreement.

The Research Analysts contributing to the report may not be registered /qualified as research analyst with FINRA. Such research analyst may not be associated persons of the U.S. registered broker-dealer, MOSIPL, and therefore, may not be subject to NASD rule 2711 and NYSE Rule 472 restrictions on communication with a subject company, public appearances and trading securities held by a research analyst

### For Singapore

In Singapore, this report is being distributed by Motilal Oswal Capital Markets (Singapore) Pte. Ltd. ("MOCMSPL") (UEN 201129401Z), which is a holder of a capital markets services license and an exempt financial adviser in Singapore. This report is distributed solely to persons who (a) qualify as "institutional investors" as defined in section 4A(1)(c) of the Securities and Futures Act of Singapore ("SFA") or (b) are considered "accredited investors" as defined in section 2(1) of the Financial Advisers Regulations of Singapore read with section 4A(1)(a) of the SFA. Accordingly, if a recipient is neither an "institutional investor" nor an "accredited investor", they must immediately discontinue any use of this Report and inform MOCMSPL

In respect of any matter arising from or in connection with the research you could contact the following representatives of MOCMSPL. In case of grievances for any of the services rendered by MOCMSPL write to grievances@motilaloswal.com.

Nainesh Rajani

Email: nainesh.rajani@motilaloswal.com

Contact: (+65) 8328 0276

### Disclaimer:

The report and information contained herein is strictly confidential and meant solely for the selected recipient and may not be altered in any way, transmitted to, copied or distributed, in part or in whole, to any other person or to the media or reproduced in any form, without prior written consent. This report and information herein is solely for informational purpose and may not be used or considered as an offer document or solicitation of offer to buy or sell or subscribe for securities or other financial instruments. Nothing in this report constitutes investment, legal, accounting and tax advice or a representation that any investment or strategy is suitable or appropriate to your specific circumstances. The securities discussed and opinions expressed in this report may not be suitable for all investors, who must make their own investment decisions, based on their own investment objectives, financial positions and needs of specific recipient. This may not be taken in substitution for the exercise of independent judgment by any recipient. Each recipient of this document should make such investigations as it deems necessary to arrive at an independent evaluation of an investment in the securities of companies referred to in this document (including the merits and risks involved), and should consult its own advisors to determine the merits and risks of such an investment. The investment discussed or views expressed may not be suitable for all investors. Certain transactions -including those involving futures, options, another derivative products as well as non-investment grade securities - involve substantial risk and are not suitable for all investors. No representation or warranty, express or implied, is made as to the accuracy, completeness or fairness of the information and opinions contained in this document. The Disclosures of Interest Statement incorporated in this document is provided solely to enhance the transparency and should not be treated as endorsement of the views expressed in the report. This information is subject to change without any prior notice. The Company reserves the right to make modifications and alternations to this statement as may be required from time to time without any prior approval. MOFSL, its associates, their directors and the employees may from time to time, effect or have effected an own account transaction in, or deal as principal or agent in or for the securities mentioned in this document. They may perform or seek to perform investment banking or other services for, or solicit investment banking or other business from, any company referred to in this report. Each of these entities functions as a separate, distinct and independent of each other. The recipient should take this into account before interpreting the document. This report has been prepared on the basis of information that is already available in publicly accessible media or developed through analysis of MOFSL. The views expressed are those of the analyst, and the Company may or may not subscribe to all the views expressed therein. This document is being supplied to you solely for your information and may not be reproduced, redistributed or passed on, directly or indirectly, to any other person or published, copied, in whole or in part, for any purpose. This report is not directed or intended for distribution to, or use by, any person or entity who is a citizen or resident of or located in any locality, state, country or other jurisdiction, where such distribution, publication, availability or use would be contrary to law, regulation or which would subject MOFSL to any registration or licensing requirement within such jurisdiction. The securities described herein may or may not be eligible for sale in all jurisdictions or to certain category of investors. Persons in whose possession this document may come are required to inform themselves of and to observe such restriction. Neither the Firm, not its directors, employees, agents or representatives shall be liable for any damages whether direct or indirect, incidental, special or consequential including lost revenue or lost profits that may arise from or in connection with the use of the information. The person accessing this information specifically agrees to exempt MOFSL or any of its affiliates or employees from, any and all responsibility/liability arising from such misuse and agrees not to hold MOFSL or any of its affiliates or employees responsible for any such misuse and further agrees to hold MOFSL or any of its affiliates or employees free and harmless from all losses, costs, damages, expenses that may be suffered by the person accessing this information due to any errors and delays.

This report is meant for the clients of Motilal Oswal only

Investment in securities market are subject to market risks. Read all the related documents carefully before investing.

Registration granted by SEBI and certification from NISM in no way guarantee performance of the intermediary or provide any assurance of returns to investors. Registered Office Address: Motilal Oswal Tower, Rahimtullah Sayani Road, Opposite Parel ST Depot, Prabhadevi, Mumbai-400025; Tel No.: 022 - 71934200 / 71934263; www.motilaloswal.com. Correspondence Address: Palm Spring Centre, 2nd Floor, Palm Court Complex, New Link Road, Malad (West), Mumbai- 400 064. Tel No: 022 71881000. Details of Compliance Officer: Neeraj Agarwal, Email ld: na@motilaloswal.com, Contact No.:022-40548085

### Grievance Redressal Cell

0.10141100 1 to 41 00041 0011.			
Contact Person	Contact No.	Email ID	
Ms. Hemangi Date	022 40548000 / 022 67490600	query@motilaloswal.com	
Ms. Kumud Upadhyay	022 40548082	servicehead@motilaloswal.com	
Mr. Aiav Menon	022 40548083	am@motilaloswal.com	

Registration details of group entities.: Motilal Oswal Financial Services Ltd. (MOFSL): INZ000158836 (BSE/NSE/MCX/NCDEX); CDSL and NSDL: IN-DP-16-2015; Research Analyst: INH000000412 . AMFI: ARN .: 146822. IRDA Corporate Agent - CA0579. Motilal Oswal Financial Services Ltd. is a distributor of Mutual Funds, PMS, Fixed Deposit, Insurance, Bond, NCDs and IPO products

Customer having any query/feedback/ clarification may write to query@motilaloswal.com. In case of grievances for any of the services rendered by Motilal Oswal Financial Services Limited (MOFSL) write to grievances@motilaloswal.com, for DP to dpgrievances@motilaloswal.com.

29 March 2023 10